

# **Lane County**

## **Tax Distribution Detail**

For August 01 - 31, 2021

Funds Distributed on September 14, 2021





To all Lane County Taxing Districts:

Below is a summary, and detailed documents, showing the amount paid to your district either by LGP deposit or by ACH on September 14, 2021 for taxes collected 08/01/21 through 08/31/21.

The summary sheets are in alphabetical order however you may notice we have combined information for those of you who collect for multiple districts.

To find your detailed Fund Revenue Distribution sheet(s), please do a search (**Ctrl+F**) for your specific identifying fund-code located to the left of your district name. If you need to search for multiple districts, utilize Adobe's prior screen navigation keyboard shortcut (**Alt + Left Arrow**) which acts as a browser "back" button.

These reports are also available on our website at <a href="https://lanecounty.org/cms/One.aspx?">https://lanecounty.org/cms/One.aspx?</a>
<a href="mailto:portalId=3585881&pageId=4082568">portalId=3585881&pageId=4082568</a>

If you have any questions please contact:

- Andrew Bemiller at andrew.bemiller@lanecountyor.gov
- Crystal Nevins at crystal.nevins@lanecountyor.gov

<sup>\*</sup>Please note: Since early 2017, Lane County has posted all tax distribution reports online. Please note that Lane County will no longer be providing year end summary reports. All distribution information will be available at our website anytime. Please contact us if you need any assistance navigating to our website or obtaining your districts detailed information.



454114         Aleas Schou Discriet 7         22.68         22.68           0-6004         Builey Spencer Rum Firer Protection District         317.22         317.22           1-4002         Berhol School District 52         35.16.88         35.16.88           47-4009         Blued School District 52 Brand         12.94.79         12.94.79           4-4000         Blued School District 4         49.65         49.65           6-6005         Cluy of Cobung         1.73.80         1.73.80           05-005         Cloy of Cobung         1.73.80         1.73.80           05-005         Cloy of Cotung Urban Renewal         85.75         88.75.78           05-000         Cloy of Cotung Grave         10.846.86         10.846.86           05-010         Cloy of Cotung Grave         20.17         20.77           05-000         Cloy of Expensed Libran Renewal Downtown         20.77         20.77           05-000         Cloy of Eugene Urban Renewal Riverfront         6,171.22         6,171.22           05-001         Eugene Urban Renewal Riverfront         6,171.22         6,171.22           05-002         Eugene Urban Renewal Riverfront         6,171.22         6,271.22           05-003         Eugene Urban Renewal Special Levy-Riverfront         6,29 </th <th>Fund-Code</th> <th>District Name</th> <th>Tax Distribution</th> <th>Total</th>	Fund-Code	District Name	Tax Distribution	Total
45 - 4052 B. Rehal School District 32 Bond         38,516.88 (47-192)         38,516.88 (47-192)         38,516.88 (47-192)         38,516.88 (47-192)         38,516.88 (47-192)         38,516.88 (47-192)         38,516.88 (47-192)         38,516.88 (47-192)         38,516.88 (47-192)         38,516.88 (47-192)         38,516.88 (47-192)         38,516.88 (47-192)         38,516.88 (47-192)         38,516.88 (47-192)         38,516.88 (47-192)         38,516.88 (47-192)         49,65 (47-192)         49,65 (47-192)         49,65 (47-192)         49,65 (47-192)         49,65 (47-192)         49,65 (47-192)         49,65 (47-192)         49,65 (47-192)         49,65 (47-192)         49,65 (47-192)         49,65 (47-192)         49,65 (47-192)         49,65 (47-192)         49,65 (47-192)         49,65 (47-192)         49,65 (47-192)         49,65 (47-192)         49,65 (47-192)         49,65 (47-192)         49,65 (47-192)         49,65 (47-192)         49,65 (47-192)         49,65 (47-192)         49,65 (47-192)         49,65 (47-192)         49,65 (47-192)         49,65 (47-192)         49,65 (47-192)         49,65 (47-192)         49,65 (47-192)         49,65 (47-192)         49,65 (47-192)         49,65 (47-192)         49,65 (47-192)         49,65 (47-192)         49,65 (47-192)         49,65 (47-192)         49,13 (47-192)         49,13 (47-192)         49,13 (47-192)         49,13 (47-192)         49,13 (47-192)         49,13 (47-192)         49,13 (47-1				
47-4510         Blachly School District 32 Bond         12,934.79         12,934.79           45-4000         Blachly School District         718,00         178,00           67-6705         Block Nerver Water District         49,65         49,65           50-505         City of Cobarg         1,738,00         1,738,00           50-506         Coburg Urban Renewal         85,758         85,758           50-501         City of Corrage Grove         10,346,86         10,846,86           50-5010         City of Corrage Grove         10,346,86         10,846,86           50-5010         City of Corrage Grove         28,113,71         2312,46           50-5010         City of Tengene         281,113,71         281,113,71           50-5020         City of Engene         281,113,71         281,113,71           50-5031         Engene Urban Renewal Subovatown         47,47         47,47           50-5032         Engene Urban Renewal Subovatown         47,47         47,47           50-5039         Engene Urban Renewal Subovatown         47,47         47,47           50-5030         Engene Urban Renewal Subovatown         1,62         1,62           50-5031         Engene Urban Renewal Special Levy-Riverfront         6,29         1,62 </td <td>60-6004</td> <td></td> <td>317.22</td> <td>317.22</td>	60-6004		317.22	317.22
47-4510         Blachly School District 32 Bond         12,934.79         12,934.79           45-4000         Blachly School District         718,00         178,00           67-6705         Block Nerver Water District         49,65         49,65           50-505         City of Cobarg         1,738,00         1,738,00           50-506         Coburg Urban Renewal         85,758         85,758           50-501         City of Corrage Grove         10,346,86         10,846,86           50-5010         City of Corrage Grove         10,346,86         10,846,86           50-5010         City of Corrage Grove         28,113,71         2312,46           50-5010         City of Tengene         281,113,71         281,113,71           50-5020         City of Engene         281,113,71         281,113,71           50-5031         Engene Urban Renewal Subovatown         47,47         47,47           50-5032         Engene Urban Renewal Subovatown         47,47         47,47           50-5039         Engene Urban Renewal Subovatown         47,47         47,47           50-5030         Engene Urban Renewal Subovatown         1,62         1,62           50-5031         Engene Urban Renewal Special Levy-Riverfront         6,29         1,62 </td <td>45-4052</td> <td>Bethel School District 52</td> <td>38 516 88</td> <td>38.516.88</td>	45-4052	Bethel School District 52	38 516 88	38.516.88
67-6705         Blue River Water District         49.65         49.65           50-5005         City of Cobung         1.738.60         1.738.60           50-5010         City of Cottage Grove         10.846.86         10.846.86           50-5010         City of Cottage Grove         10.846.86         2.312.46         2.312.46         2.312.46         2.312.46         2.312.46         2.312.46         2.312.46         2.312.46         2.312.46         2.312.46         2.312.46         2.312.46         2.312.46         2.312.46         2.312.46         2.312.46         2.312.46         2.312.46         2.312.46         2.312.46         2.312.46         2.312.46         2.312.46         2.312.46         2.312.46         2.312.46         2.312.46         2.312.46         2.312.46         2.312.46         2.312.46         2.312.46         2.312.46         2.312.46         2.312.46         2.312.46         2.312.46         2.312.46         2.312.46         2.312.46         2.312.46         2.312.46         2.312.46         2.312.46         2.312.46         2.312.46         2.312.46         2.312.46         2.312.46         2.312.42         2.312.42         2.312.42         2.312.42         2.312.42         2.312.42         2.312.42         2.312.42         2.312.42         2.312.42				
50-5005         City of Coburg         1,738,60         1,738,60           50-5006         Coburg Urban Renewal         857,58         857,88           50-5015         City of Cottage Grove         10,846,86         10,346,86           50-5015         City of Creswell         2,312,46         2,312,46           50-5105         City of Leagnen         28,11,371         28,11,371           50-5017         Eagned Urban Renewal Downtown         5,500,51         5,505,51           50-5030         Eagned Urban Renewal Riverfront         6,71,22         6,171,22           50-5031         Eagned Urban Renewal St. Downtown         4,74,7         7,474           50-5032         Eagned Urban Renewal St. Downtown         4,74,7         7,474           50-5032         Eagned Urban Renewal St. Downtown         4,74,7         7,474           50-5032         Eagner Urban Renewal St. Downtown         4,74,7         7,474           50-5032         Eagner Urban Renewal St. Downtown         6,08         0,08           50-5034         Eagner Urban Renewal St. Downtown         6,09         1,02           50-5035         City of Dugene Eagner 1059,00         1,02         2,02           50-5035         City of Eagner Eagner 1050,00         1,02         2,02<	45-4090	Blachly School District	718.00	718.00
50-5006         Cobung Urban Renewal         857.58         87.38           50-5010         City of Cottage Grove         10.846.66         10.846.56           50-5100         City of Censwell         2.312.46         2.312.46           50-5101         Creswell Urban Renewal         26.37         26.37           50-5100         City of Engene         281,113.71         281,113.71           50-5010         Liggene Urban Renewal Downtown         6,712.22         6,712.22           50-5020         Eugene Urban Renewal St. Downtown         47.47         47.47           50-5032         Eugene Urban Renewal St. Downtown         6.67         2.0         6.0           50-5033         Eugene Urban Renewal St. Downtown         1.60         6.0         6.0           50-5034         City of June Towntown         6.0         2.2         6.0           50-5035         City of Florence - Local Option         1.7         9.0         1.7         9.0           50-5045	67-6705	Blue River Water District	49.65	49.65
50-5010         City of Cottage Growe         10,846.86         10,846.86           50-5015         City of Creswell         2,312.46         2,312.46           50-5015         Cive Swell Urban Renewal         26.37         26.37           50-5010         City of Eugene         281.113.71         281.113.71           50-5010         Eugene Urban Renewal Downtown         5.530.51         5.530.51           50-5013         Eugene Urban Renewal Riverfront         4.71.42         6.71.22           50-5019         Eugene Urban Renewal St. Downtown         4.71.42         6.71.22           50-5019         Eugene Urban Renewal Steverfront         4.04         4.04           50-5019         Eugene Urban Renewal Steverfront         6.09         6.09           50-5019         Eugene Urban Renewal Steverfront         6.29         6.02           50-5020         City of Eugen-Eug97-05         0.18         0.18           50-5030         City of Florence         6.29         1.02	50-5005	City of Coburg	1,738.60	1,738.60
50.0101         City of Creswell Urban Renewal         2.312.46         2.312.46           50.5100         Creswell Urban Renewal         26.57         26.57           50.503         Fugner Urban Renewal Downtown         5.50.51         5.50.51           50.5031         Fugner Urban Renewal Downtown         6.570.51         6.570.51           50.5032         Fugner Urban Renewal St. Downtown         47.47         47.47           50.5037         Eugene Urban Renewal St. Downtown         40.68         0.68           50.5038         Eugene Urban Renewal Special Levy-Riverfront         6.29         6.29           50.5039         Eugene Urban Renewal Special Levy-Riverfront         6.29         6.29           50.5040         City of Eugene-Eug93-075         0.18         0.18           50.5051         City of Denece         6.299.31         6.208.29           50.5040         City of Florence - Local Option         1.79         1.79           50.5050         City of Florence - Local Option	50-5006	Coburg Urban Renewal	857.58	857.58
87-8160         Creswell Urban Renewal         26.37         26.37           90-8030         City of Eugene         281,113.71         281,113.71           90-9031         Eugene Urban Renewal Riverfront         6,712.22         6,771.22           90-9032         Eugene Urban Renewal Kiverfront         6,712.22         6,771.22           90-9032         Eugene Urban Renewal Kiverfront         0,044         40,44           90-9036         Eugene ID         0,044         40,44           90-9038         Eugene Urban Renewal Special Levy-Riverfront         6,29         6,20           90-9049         City of Eugene-Eug9-90FD         0,18         0,81           90-9050         City of Eugene-Eug9-90FD         0,18         0,81           90-9040         City of Eugene-Eug9-90FD         0,18         0,92           90-9050         City of Eugene-Eug9-90FD         0,18         0,92           90-9040         City of Florence         6,99,93         6,208.29           90-9050         City of Florence- Local Option         1,99         1,99           90-9050         City of Florence- Local Option         1,99         1,99           90-9050         City of Florence- Local Option         1,99         1,99           90-9050<	50-5010	City of Cottage Grove	10,846.86	10,846.86
50-5030         City of Eugene         281,113.71         281,113.71           50-5031         Eugene Urban Renewal Downtown         5,530.51         5,530.51           50-5032         Eugene Urban Renewal Kiverfront         1,717.22         6,177.22           50-5032         Eugene Urban Renewal St. Downtown         47,47         47,47           50-5035         Eugene Urban Renewal St. Downtown         47,47         47,47           50-5036         Eugene Urban Renewal Special Levy-Riverfront         6,68         6,68           50-5038         Eugene Urban Renewal Special Levy-Riverfront         6,29         6,29           50-5039         Eugene Eug93-0fTD         0,27         0,27           50-5041         City of Eugene-Eug93-0fTD         0,27         0,27           50-5042         City of Florence-Eug-91-0fS         0,18         0,18           50-5045         City of Florence-Local Option         1,79         1,79           50-5045         City of Jaccide         3,00         2,20           50-5045         City of Springfield         74,701.00         74,701.00           50-5055         City of Springfield Downtown UR         1,600.77         1,600.77           81-8101         Lanke Courly Merropoitana W Ser District         1,500.77	50-5015	City of Creswell	2,312.46	2,312.46
50-5031         Eugene Urban Renewal Nerfortor         6,171.22         6,171.22           50-5032         Eugene Urban Renewal SL Downtown         47.47         47.47           50-5032         Eugene Urban Renewal SL Downtown         47.47         47.47           50-5035         Eugene Part 13         0.68         0.68           50-5036         Eugene Part 13         0.68         0.68           50-5036         Eugene Urban Renewal Special Levy-Riverfront         6.29         0.29           50-5030         City of Eugene-Eug97-405         0.18         0.18           50-5031         City of Florence-Eug97-405         0.19         1.79           50-5040         City of Florence-Local Option         1.79         1.79           50-5040         City of Lowell         330.24         330.24           50-5045         City of Lowell         330.24         330.24           50-5055         City of Lowell         330.24         2,439.54           50-5050         City of Springfield         74,701.00         74,701.00           50-5055         City of Springfield Downtown UR         1,090.77         1,690.77           50-5060         City of Springfield Downtown UR         1,090.77         1,690.75           50-5060	50-5160	Creswell Urban Renewal	26.37	26.37
50-5031         Eugene Urban Renewal Nerfortor         6,171.22         6,171.22           50-5032         Eugene Urban Renewal SL Downtown         47.47         47.47           50-5032         Eugene Urban Renewal SL Downtown         47.47         47.47           50-5035         Eugene Part 13         0.68         0.68           50-5036         Eugene Part 13         0.68         0.68           50-5036         Eugene Urban Renewal Special Levy-Riverfront         6.29         0.29           50-5030         City of Eugene-Eug97-405         0.18         0.18           50-5031         City of Florence-Eug97-405         0.19         1.79           50-5040         City of Florence-Local Option         1.79         1.79           50-5040         City of Lowell         330.24         330.24           50-5045         City of Lowell         330.24         330.24           50-5055         City of Lowell         330.24         2,439.54           50-5050         City of Springfield         74,701.00         74,701.00           50-5055         City of Springfield Downtown UR         1,090.77         1,690.77           50-5060         City of Springfield Downtown UR         1,090.77         1,690.75           50-5060	50-5030	City of Eugene	281,113.71	281,113.71
59-50322 Eugene Urban Renewal SI. Downtown         47.47         47.47           30-5036 Eugene ID         0.44         0.44           50-5036 Eugene Tax 13         0.68         0.68           50-5034 Eugene Urban Renewal Special Levy-Riverfront         6.29         6.29           50-5034 Eugene Eugene Urban Renewal Special Levy-Riverfront         6.29         0.27         0.27           50-5040 City of Eugene Eugene Eugene Eugene Eugene Urban Renewal Special Levy-Riverfront         1.79         0.18         0.18           50-5035 City of Eugene Eugene Urban Renewal Special Levy-Riverfront         1.79         1.79         1.79           50-5036 City of Florence         6.299.31         6.299.31         6.299.31           50-5040 City of Florence Local Option         1.79         1.79           50-505 City of Lowell         330.24         330.24           50-505 City of Springfield         74,701.00         74,701.00           50-505 City of Springfield Downtown UR         1.690.77         1.690.77           81-8101 Lane County Metropolitan WW Ser District         1.690.77         1.690.77           81-8102 Lane County Metropolitan WW Ser District         1.90         1.90           60-6008 City of Veneta         3.686.06         3.686.06           80-5065 City of Westfir         293.02				
50-5037   Eugene 10         0.48         0.68           05-0308   Eugene TD93-06         1.62         1.62           50-5034   Eugene Urban Renewal Special Levy-Riverfront         6.29         6.29           50-5034   City of Eugene-Euge93-06TD         0.27         0.27           50-5041   City of Eugene-Euge93-06TD         0.18         0.18           50-5035   City of Eugene-Euge93-06TD         1.79         1.79           50-5042   City of Florence         6.290,31         6.290-31           50-5045   City of Florence - Local Option         1.79         1.79           50-5040   City of Lowell         330.24         330.24           50-5045   City of Lowell         330.24         330.24           50-5050   City of Lowell         2,439.54         2,439.54           50-5051   City of Springfield with Renewal Dist.         2,234.52         2,224.52           50-5055   City of Springfield with Renewal Dist.         1,690.77         1,690.77           81-810   Lane County Metropolitan WW Ser District         105.85         105.85           81-810   Lane County Metropolitan WW Ser District         105.85         105.85           50-5056   City of Veneta         3,686.06         3,686.06           50-5065   City of Westfir         293.02         293.02 <td< td=""><td>50-5033</td><td>Eugene Urban Renewal Riverfront</td><td>6,171.22</td><td>6,171.22</td></td<>	50-5033	Eugene Urban Renewal Riverfront	6,171.22	6,171.22
50-5036 Eugene Tax I 3         0.68         0.68           50-5038 Eugene TD93-06         1.62         1.62           50-5034 Eugene Urban Renewal Special Levy-Riverfront         6.29         6.29           50-5039 City of Eugene-Eug97-05         0.18         0.18           50-5041 City of Eugene-Eug97-05         0.18         0.18           50-5042 City of Florence         6.299.31         6.299.31           50-5042 City of Florence Coal Option         1.79         1.79           50-5040 City of Junction City         6.208.29         6.208.29           50-5045 City of Junction City         3.02.4         3.02.4           50-5050 City of Cakridge         2.439.54         2.439.54           50-5050 City of Cakridge         2.439.54         2.439.54           50-5050 City of Cakridge         2.439.54         2.439.54           50-5050 Solf Gleawood Urban Renewal Dist.         2.224.52         2.224.52           50-5050 Solf Solf Gleawood Urban Renewal Dist.         2.224.52         2.234.52           50-5050 Solf Solf Solf Downtown UR         1.690.77         1.690.77           81-8101 Lanc County Metropolitan WW Ser District         10.585         1.658.85           81-8102 City of Westfir         293.02         293.02         293.02           60-6	50-5032		47.47	47.47
50-5038 Eugene TD93-06         1.62         6.29           50-5034 Engene Unban Renewal Special Levy-Riverfront         0.27         0.27           50-5039 City of Eugene-Eug93-06TD         0.18         0.18           50-5035 City of Florence         6.299.31         6.299.31           50-5042 City of Florence         6.299.31         6.299.31           50-5042 City of Florence - Local Option         1.79         1.79           50-5040 City of Lowell         30.24         30.24           50-505 City of Lowell         30.24         2.430.54           50-505 City of Oakridge         2.430.54         2.430.54           50-505 City of Springfield         74,701.00         74,701.00           50-505 Gilenwood Urban Renewal Dist.         2.224.52         2.224.52           50-505 Springfield Downtown UR         1.05.85         11.58.85           18-101 Lane County Metropolitan WW Ser District         10.58         10.58.85           18-102 LANE COUNTY MWWSDII.         2.7         -           50-5065 City of Veneta         3.686.06         3.686.06           50-5065 City of Westfir         293.02         293.02           60-6008 Coburg RFPD - Bond         19.11         19.11           45-4040 Creswell School District 40         113,341.3 <t< td=""><td></td><td></td><td></td><td></td></t<>				
50-5034 b Eugene Urban Renewal Special Levy-Riverfront 50-5034 City of Eugene-Eug97-05 0.018         6.29 0.27 0.27 0.27 0.018           50-5034 b City of Eugene-Eug97-05 0.018         0.18           50-5035 City of Florence Local Option 0.050-0504 City of Florence - Local Option 0.050-060 City of Florence - Local Option 0.050-060 City of Junction City 0.050-060 City of Junction City 0.050-060 City of Junction City 0.050-060 City of Lowell 0.050-060 City of Lowell 0.050-060 City of Lowell 0.050-060 City of Springfield 0.050-060 City of S				
50-5039 City of Eugene-Eug97-05         0.27         0.27           50-5041 City of Eugene-Eug97-05         0.18         0.18           50-5042 City of Florence         6.299.31         6.299.31           50-5042 City of Florence - Local Option         1.79         1.79           50-5040 City of Lunction City         6.208.29         6.208.29           50-5045 City of Lowell         330.24         330.24           50-5050 City of Oakridge         2,439.54         2,439.54           50-5055 City of Springfield         74,701.00         74,701.00           50-5057 Glenwood Urban Renewal Dist.         2,224.52         2,224.52           50-5058 Springfield Downtown UR         1,690.77         1,690.77           81-8101 Lane County Metropolitan WW Ser District         105.85         105.85           81-8102 LANE COUNTY MWWSDIL         7         7         7           50-5065 City of Veneta         3,686.06         3,686.06         3,686.06           50-5065 City of Westfir         293.02         293.02         293.02           60-6008 Coburg Rural Fire Protection District         1,483.03         1,483.03           62-6008 Coburg KPPD - Bond         19.11         19.11           45-4040 Crewell School District 40         11,344.13         11,344.13     <				
50-5041         City of Florence Log97-05         0.18         0.18           50-5035         City of Florence         6.299.31         6.299.31           50-5042         City of Florence - Local Option         1.79         1.79           50-5040         City of Junction City         6.208.29         6.208.29           50-5045         City of Lowell         330.24         330.24           50-5050         City of Oakridge         2,439.54         2,439.54           50-5057         Glenwood Urban Renewal Dist.         2,224.52         2,224.52           50-5058         Stry of Springfield Downtown UR         1,690.77         1,690.77           81-8101         Lanc County Metropolitan WW Ser District         105.85         105.85           81-8102         LANE COUNTY MWWSDIL         -         -         -           50-5060         City of Veneta         3,686.06         3,686.06         3,686.06           50-5065         City of Westfir         293.02         293.02         293.02         60-600.8         Coburg RFD - Bond         19.11         19.11         19.11         49.11         19.11         49.11         19.11         49.11         49.41         49.40         6.57         6.57         6.57         6.57 <t< td=""><td></td><td></td><td></td><td></td></t<>				
50-5035 Scholz City of Florence - Local Option         6,299.31 (2,00)         6,299.31 (2,00)         6,299.31 (2,00)         6,299.31 (2,00)         6,299.31 (2,00)         1,79           50-5042 City of Ilorence - Local Option         1,79         6,200.29         6,208.29         6,208.29         6,208.29         6,208.29         6,208.29         6,209.31         330.24         330.24         330.24         330.24         5,050.50         City of Cokridge         2,439.54         2,439.54         2,439.54         5,050.50         6,000.00         74,701.00         74,701.00         70,001.00         50.5057 (2,00)         6,000.00         74,701.00         70,001.00         50.5057 (2,00)         6,000.00         1,690.77 (1,690.77)         1,690.77         1,690.77         1,690.77         1,690.77         1,690.77         1,690.77         1,690.77         1,690.77         1,690.77         1,690.77         1,690.77         1,690.77         1,690.77         1,690.77         1,690.77         1,690.77         1,690.77         1,690.77         1,690.77         1,690.77         1,690.77         1,690.77         1,690.77         1,690.77         1,690.77         1,690.77         1,690.77         1,690.77         1,690.77         1,690.77         1,690.77         1,690.77         1,600.77         1,690.77         1,600.77         1,600.77				
50-5042         City of Florence - Local Option         1.79         1.79           50-5040         City of Junction City         6.208.29         6.208.29           50-5045         City of Lowell         330.24         330.24           50-5050         City of Oakridge         2,439.54         2,439.54           50-5055         City of Springfield         74,701.00         74,701.00           50-5057         Glenwood Urban Renewal Dist.         2,224.52         2,224.52           50-5056         Springfield Downtown UR         1,690.77         1,690.77           81-8102         LANE COUNTY MWWSDIL         -         -           50-5065         City of Veneta         3,686.06         3,686.06           50-5065         City of Westfir         293.02         293.02           50-5065         City of Westfir         293.02         293.02           60-6008         Coburg Rural Fire Protection District         1,483.03         1,483.03           60-6008         Coburg Rural Fire Protection District         6,57         6,57           45-4040         Creswell School District 40         11,344.13         11,344.13           67-6707         Creswell Water Control District         6,57         6,57           45-4040				
50-5040         City of Junction City         6,208.29         6,208.29           50-5045         City of Lowell         330.24         330.24           50-5050         City of Oakridge         2,439.54         2,439.54           50-5055         City of Springfield         74,701.00         74,701.00           50-5057         Glenwood Urban Renewal Dist.         2,224.52         2,224.52           50-5056         Springfield Downtown UR         1,690.77         16,900.77           81-8101         Lane County Metropolitan WW Ser District         105.85         105.85           81-8102         LANE COUNTY MWWSDIL         -         -           50-5060         City of Veneta         3,686.06         3,686.06           50-5065         City of Westfir         293.02         293.02           60-6008         Coburg Rural Fire Protection District         1,483.03         1,483.03           62-6008         Coburg Rural Fire Protection District         1,481.13         11,344.13           67-6707         Creswell Water Control District         6.57         6.57           45-4066         Crow-Applegate-Lorane School District 6         4,062.00         4,062.00           45-4079         Marcola School District 71         3,299.65         3,299.65<				
50-5045         City of Lowell         330.24         330.24           50-5050         City of Oakridge         2.439.54         2.439.54           50-5055         City of Springfield         74,701.00         74,701.00           50-5057         Glenwood Urban Renewal Dist.         2.224.52         2.224.52           50-5056         Springfield Downtown UR         1,690.77         1,690.77           81-8101         Lane County Metropolitan WW Ser District         105.85         105.85           81-8102         LANE COUNTY MWWSDIL         -         -           50-5060         City of Veneta         3,686.06         3,686.06           50-5060         City of Westfir         293.02         293.02           60-6008         Coburg Rural Fire Protection District         1,483.03         1,483.03           62-6008         Coburg RFPD - Bond         19.11         19.11           45-4040         Creswell School District 40         11,344.13         11,344.13           67-670         Creswell Water Control District         6.57         6.57           45-4066         Crow-Applegate-Lorane School District 66         4,062.00         4,062.00           8-5-4071         Lowell School District 71         3,299.65         3,299.65	50-5042	City of Florence - Local Option	1.79	1.79
50-5050         City of Oakridge         2,439.54         2,439.54           50-5055         City of Springfield         74,701.00         74,701.00           50-5057         Glenwood Urban Renewal Dist.         2,224.52         2,224.52           50-5056         Springfield Downtown UR         1,690.77         1,690.77           81-8101         Lane County Metropolitan WW Ser District         105.85         105.85           81-8102         LANE COUNTY MWWSDIL         -         -           50-5060         City of Veneta         3,686.06         3,686.06           50-5065         City of Westfir         293.02         293.02           60-6008         Coburg Rural Fire Protection District         1,483.03         1,483.03           62-6008         Coburg RFPD - Bond         19.11         19.11           45-4040         Creswell School District 40         11,344.13         11,344.13           67-6707         Creswell Water Control District         6.57         6.57           45-4066         Crow-Applegate-Lorane School District 66         4,062.00         4,062.00           05-0000         Lane Education Service District         17,191.99         17,191.99           45-4071         Lowell School District 79         2,966.22         2,966	50-5040	City of Junction City	6,208.29	6,208.29
50-5055         City of Springfield         74,701.00         74,701.00           50-5057         Glenwood Urban Renewal Dist.         2,224.52         2,224.52           50-5056         Springfield Downtown UR         1,690.77         1,690.77           81-8101         Lane County Metropolitan WW Ser District         105.85         105.85           81-8102         LANE COUNTY MWWSDIL         -         -           50-5000         City of Veneta         3,686.06         3,686.06           50-5005         City of Westfir         293.02         293.02           60-6008         Coburg Rural Fire Protection District         1,483.03         1,483.03           62-6008         Coburg RFPD - Bond         19.11         19.11           45-4040         Creswell School District 40         11,344.13         11,344.13           67-6707         Creswell Water Control District         6.57         6.57           45-4066         Crow-Applegate-Lorane School District 66         4,062.00         4,062.00           05-0000         Lane Education Service District         17,191.99         17,191.99           45-4071         Lowell School District 791         2,966.22         2,966.22           68-9010         Dearborn Island Water Control         10.82	50-5045	City of Lowell	330.24	330.24
50-5057         Glenwood Urban Renewal Dist.         2,224.52         2,224.52           50-5056         Springfield Downtown UR         1,690.77         1,690.77           81-8102         Lane County Metropolitan WW Ser District         105.85         105.85           81-8102         LANE COUNTY MWWSDIL         -         -           50-5060         City of Veneta         3,686.06         3,686.06           50-5065         City of Westfir         293.02         293.02           60-6008         Coburg Rural Fire Protection District         1,483.03         1,483.03           62-6008         Coburg RFPD - Bond         19.11         19.11           45-4040         Creswell School District 40         11,344.13         11,344.13           67-6707         Creswell Water Control District         6.57         6.57           45-4066         Crow-Applegate-Lorane School District 66         4,062.00         4,062.00           45-4070         Marcola School District 71         3,299.65         3,299.65           45-4079         Marcola School District 79J         2,966.22         2,966.22           68-9010         Dearborn Island Water Control         10.82         10.82           60-6020         Dexter Rural Fire Protection District         811.03	50-5050	City of Oakridge	2,439.54	2,439.54
50-5056         Springfield Downtown UR         1,690.77         1,690.77           81-8101         Lane County Metropolitan WW Ser District         105.85         105.85           81-8102         LANE COUNTY MWWSDIL         -         -           50-5060         City of Veneta         3,686.06         3,686.06           50-5065         City of Westfir         293.02         293.02           60-6008         Coburg Rural Fire Protection District         1,483.03         1,483.03           62-6008         Coburg RFPD - Bond         19.11         19.11           45-4040         Creswell School District 40         11,344.13         11,344.13           67-6707         Creswell Water Control District         6.57         6.57           45-4066         Crow-Applegate-Lorane School District 66         4,062.00         4,062.00           05-0000         Lane Education Service District         17,191.99         17,191.99           45-4079         Marcola School District 71         3,299.65         3,299.65           45-4079         Marcola School District 79J         2,966.22         2,966.22           68-9010         Dearborn Island Water Control         10.82         10.82           60-6020         Dexter Rural Fire Protection District         811.03 </td <td>50-5055</td> <td>City of Springfield</td> <td>74,701.00</td> <td>74,701.00</td>	50-5055	City of Springfield	74,701.00	74,701.00
81-8101         Lane County Metropolitan WW Ser District         105.85         105.85           81-8102         LANE COUNTY MWWSDIL         -         -           50-5060         City of Veneta         3,686.06         3,686.06           50-5065         City of Westfir         293.02         293.02           60-6008         Coburg Rural Fire Protection District         1,483.03         1,483.03           62-6008         Coburg RFPD - Bond         19.11         19.11           45-4040         Creswell School District 40         11,344.13         11,344.13           67-6707         Creswell Water Control District         6.57         6.57           45-4066         Crow-Applegate-Lorane School District 66         4,062.00         4,062.00           05-0000         Lane Education Service District         17,191.99         17,191.99           45-4071         Lowell School District 71         3,299.65         3,299.65           45-4079         Marcola School District 79J         2,966.22         2,966.22           68-9010         Dearborn Island Water Control         10.82         10.82           60-6020         Dexter Rural Fire Protection District         811.03         811.03           74-0000         Dexter Sanitary Dist.         25.25	50-5057	Glenwood Urban Renewal Dist.	2,224.52	2,224.52
81-8102         LANE COUNTY MWWSDIL         -         -           50-5060         City of Veneta         3,686.06         3,686.06           50-5065         City of Westfir         293.02         293.02           60-6008         Coburg Rural Fire Protection District         1,483.03         1,483.03           62-6008         Coburg RFPD - Bond         19.11         19.11           45-4040         Creswell School District 40         11,344.13         11,344.13           67-6707         Creswell Water Control District         6.57         6.57           45-4066         Crow-Applegate-Lorane School District 66         4,062.00         4,062.00           05-0000         Lane Education Service District         17,191.99         17,191.99           45-4071         Lowell School District 71         3,299.65         3,299.65           45-4079         Marcola School District 79J         2,966.22         2,966.22           68-9010         Dearborn Island Water Control         10.82         10.82           60-6020         Dexter Rural Fire Protection District         811.03         811.03           74-0000         Dexter Sanitary Dist.         25.25         25.25           60-6028         Eugene Rural Fire Protection District         875.34	50-5056	Springfield Downtown UR	1,690.77	1,690.77
50-5060         City of Veneta         3,686.06         3,686.06           50-5065         City of Westfir         293.02         293.02           60-6008         Coburg Rural Fire Protection District         1,483.03         1,483.03           62-6008         Coburg RFPD - Bond         19.11         19.11           45-4040         Creswell School District 40         11,344.13         11,344.13           67-6707         Creswell Water Control District         6.57         6.57           45-4066         Crow-Applegate-Lorane School District 66         4.062.00         4.062.00           05-0000         Lane Education Service District         17,191.99         17,191.99           45-4071         Lowell School District 71         3,299.65         3,299.65           45-4079         Marcola School District 79J         2,966.22         2,966.22           68-9010         Dearborn Island Water Control         10.82         10.82           60-6020         Dexter Rural Fire Protection District         811.03         811.03           74-0000         Dexter Sanitary Dist.         25.25         25.25           60-6028         Eugene Rural Fire Protection District         875.34         875.34           45-4004         Eugene School District 4J         285,	81-8101	• •	105.85	105.85
50-5065         City of Westfir         293.02         293.02           60-6008         Coburg Rural Fire Protection District         1,483.03         1,483.03           62-6008         Coburg RFPD - Bond         19.11         19.11           45-4040         Creswell School District 40         11,344.13         11,344.13           67-6707         Creswell Water Control District         6.57         6.57           45-4066         Crow-Applegate-Lorane School District 66         4,062.00         4,062.00           05-0000         Lane Education Service District         17,191.99         17,191.99           45-4071         Lowell School District 71         3,299.65         3,299.65           45-4079         Marcola School District 79J         2,966.22         2,966.22           68-9010         Dearborn Island Water Control         10.82         10.82           60-6020         Dexter Rural Fire Protection District         811.03         811.03           74-0000         Dexter Sanitary Dist.         25.25         25.25           60-6028         Eugene Rural Fire Protection District         875.34         875.34           45-4004         Eugene School District 4J         285,600.82         285,600.82           69-6925         Fern Ridge Library District	81-8102	LANE COUNTY MWWSDIL	-	-
60-6008         Coburg Rural Fire Protection District         1,483.03         1,483.03           62-6008         Coburg RFPD - Bond         19.11         19.11           45-4040         Creswell School District 40         11,344.13         11,344.13           67-6707         Creswell Water Control District         6.57         6.57           45-4066         Crow-Applegate-Lorane School District 66         4,062.00         4,062.00           05-0000         Lane Education Service District         17,191.99         17,191.99           45-4071         Lowell School District 71         3,299.65         3,299.65           45-4079         Marcola School District 79J         2,966.22         2,966.22           68-9010         Dearborn Island Water Control         10.82         10.82           60-6020         Dexter Rural Fire Protection District         811.03         811.03           74-0000         Dexter Sanitary Dist.         25.25         25.25           60-6028         Eugene Rural Fire Protection District         875.34         875.34           45-4004         Eugene School District 4J         285,600.82         285,600.82           69-6925         Fern Ridge Library District         1,545.36         1,545.36           45-4028         Fern Ridge Schoo	50-5060	City of Veneta	3,686.06	3,686.06
62-6008         Coburg RFPD - Bond         19.11         19.11           45-4040         Creswell School District 40         11,344.13         11,344.13           67-6707         Creswell Water Control District         6.57         6.57           45-4066         Crow-Applegate-Lorane School District 66         4,062.00         4,062.00           05-0000         Lane Education Service District         17,191.99         17,191.99           45-4071         Lowell School District 71         3,299.65         3,299.65           45-4079         Marcola School District 79J         2,966.22         2,966.22           68-9010         Dearborn Island Water Control         10.82         10.82           60-6020         Dexter Rural Fire Protection District         811.03         811.03           74-0000         Dexter Sanitary Dist.         25.25         25.25           60-6028         Eugene Rural Fire Protection District         875.34         875.34           45-4004         Eugene School District 4J         285,600.82         285,600.82           69-6925         Fern Ridge Library District         1,545.36         1,545.36           45-4028         Fern Ridge School District 28J         14,951.77         14,951.77	50-5065	City of Westfir	293.02	293.02
45-4040       Creswell School District 40       11,344.13       11,344.13         67-6707       Creswell Water Control District       6.57       6.57         45-4066       Crow-Applegate-Lorane School District 66       4,062.00       4,062.00         05-0000       Lane Education Service District       17,191.99       17,191.99         45-4071       Lowell School District 71       3,299.65       3,299.65         45-4079       Marcola School District 79J       2,966.22       2,966.22         68-9010       Dearborn Island Water Control       10.82       10.82         60-6020       Dexter Rural Fire Protection District       811.03       811.03         74-0000       Dexter Sanitary Dist.       25.25       25.25         60-6028       Eugene Rural Fire Protection District       875.34       875.34         45-4004       Eugene School District 4J       285,600.82       285,600.82         69-6925       Fern Ridge Library District       1,545.36       1,545.36         45-4028       Fern Ridge School District 28J       14,951.77       14,951.77				
67-6707         Creswell Water Control District         6.57         6.57           45-4066         Crow-Applegate-Lorane School District 66         4,062.00         4,062.00           05-0000         Lane Education Service District         17,191.99         17,191.99           45-4071         Lowell School District 71         3,299.65         3,299.65           45-4079         Marcola School District 79J         2,966.22         2,966.22           68-9010         Dearborn Island Water Control         10.82         10.82           60-6020         Dexter Rural Fire Protection District         811.03         811.03           74-0000         Dexter Sanitary Dist.         25.25         25.25           60-6028         Eugene Rural Fire Protection District         875.34         875.34           45-4004         Eugene School District 4J         285,600.82         285,600.82           69-6925         Fern Ridge Library District         1,545.36         1,545.36           45-4028         Fern Ridge School District 28J         14,951.77         14,951.77	62-6008	Coburg RFPD - Bond	19.11	19.11
45-4066       Crow-Applegate-Lorane School District 66       4,062.00       4,062.00         05-0000       Lane Education Service District       17,191.99       17,191.99         45-4071       Lowell School District 71       3,299.65       3,299.65         45-4079       Marcola School District 79J       2,966.22       2,966.22         68-9010       Dearborn Island Water Control       10.82       10.82         60-6020       Dexter Rural Fire Protection District       811.03       811.03         74-0000       Dexter Sanitary Dist.       25.25       25.25         60-6028       Eugene Rural Fire Protection District       875.34       875.34         45-4004       Eugene School District 4J       285,600.82       285,600.82         69-6925       Fern Ridge Library District       1,545.36       1,545.36         45-4028       Fern Ridge School District 28J       14,951.77       14,951.77	45-4040	Creswell School District 40	11,344.13	11,344.13
05-0000       Lane Education Service District       17,191.99       17,191.99         45-4071       Lowell School District 71       3,299.65       3,299.65         45-4079       Marcola School District 79J       2,966.22       2,966.22         68-9010       Dearborn Island Water Control       10.82       10.82         60-6020       Dexter Rural Fire Protection District       811.03       811.03         74-0000       Dexter Sanitary Dist.       25.25       25.25         60-6028       Eugene Rural Fire Protection District       875.34       875.34         45-4004       Eugene School District 4J       285,600.82       285,600.82         69-6925       Fern Ridge Library District       1,545.36       1,545.36         45-4028       Fern Ridge School District 28J       14,951.77       14,951.77	67-6707	Creswell Water Control District		6.57
45-4071       Lowell School District 71       3,299.65       3,299.65         45-4079       Marcola School District 79J       2,966.22       2,966.22         68-9010       Dearborn Island Water Control       10.82       10.82         60-6020       Dexter Rural Fire Protection District       811.03       811.03         74-0000       Dexter Sanitary Dist.       25.25       25.25         60-6028       Eugene Rural Fire Protection District       875.34       875.34         45-4004       Eugene School District 4J       285,600.82       285,600.82         69-6925       Fern Ridge Library District       1,545.36       1,545.36         45-4028       Fern Ridge School District 28J       14,951.77       14,951.77	45-4066			
45-4079       Marcola School District 79J       2,966.22       2,966.22         68-9010       Dearborn Island Water Control       10.82       10.82         60-6020       Dexter Rural Fire Protection District       811.03       811.03         74-0000       Dexter Sanitary Dist.       25.25       25.25         60-6028       Eugene Rural Fire Protection District       875.34       875.34         45-4004       Eugene School District 4J       285,600.82       285,600.82         69-6925       Fern Ridge Library District       1,545.36       1,545.36         45-4028       Fern Ridge School District 28J       14,951.77       14,951.77				
68-9010       Dearborn Island Water Control       10.82       10.82         60-6020       Dexter Rural Fire Protection District       811.03       811.03         74-0000       Dexter Sanitary Dist.       25.25       25.25         60-6028       Eugene Rural Fire Protection District       875.34       875.34         45-4004       Eugene School District 4J       285,600.82       285,600.82         69-6925       Fern Ridge Library District       1,545.36       1,545.36         45-4028       Fern Ridge School District 28J       14,951.77       14,951.77				
60-6020       Dexter Rural Fire Protection District       811.03       811.03         74-0000       Dexter Sanitary Dist.       25.25       25.25         60-6028       Eugene Rural Fire Protection District       875.34       875.34         45-4004       Eugene School District 4J       285,600.82       285,600.82         69-6925       Fern Ridge Library District       1,545.36       1,545.36         45-4028       Fern Ridge School District 28J       14,951.77       14,951.77	45-4079	Marcola School District 79J	2,966.22	2,966.22
74-0000       Dexter Sanitary Dist.       25.25         60-6028       Eugene Rural Fire Protection District       875.34       875.34         45-4004       Eugene School District 4J       285,600.82       285,600.82         69-6925       Fern Ridge Library District       1,545.36       1,545.36         45-4028       Fern Ridge School District 28J       14,951.77       14,951.77	68-9010	Dearborn Island Water Control	10.82	10.82
60-6028       Eugene Rural Fire Protection District       875.34       875.34         45-4004       Eugene School District 4J       285,600.82       285,600.82         69-6925       Fern Ridge Library District       1,545.36       1,545.36         45-4028       Fern Ridge School District 28J       14,951.77       14,951.77	60-6020	Dexter Rural Fire Protection District	811.03	811.03
45-4004       Eugene School District 4J       285,600.82       285,600.82         69-6925       Fern Ridge Library District       1,545.36       1,545.36         45-4028       Fern Ridge School District 28J       14,951.77       14,951.77	74-0000	Dexter Sanitary Dist.	25.25	25.25
69-6925       Fern Ridge Library District       1,545.36       1,545.36         45-4028       Fern Ridge School District 28J       14,951.77       14,951.77	60-6028	Eugene Rural Fire Protection District	875.34	875.34
45-4028 Fern Ridge School District 28J 14,951.77 14,951.77	45-4004	Eugene School District 4J	285,600.82	285,600.82
	69-6925	Fern Ridge Library District	1,545.36	1,545.36
68-6830 Fertile District Improvement 3.29 3.29	45-4028	Fern Ridge School District 28J	14,951.77	14,951.77
	68-6830	Fertile District Improvement	3.29	3.29



Fund-Code	District Name	Tax Distribution	<u>Total</u>
67-6710	Glenwood Water District	405.47	405.47
60-6032	Goshen Rural Fire Protection District	1,316.15	1,316.15
60-6048	Pleasant Hill Rural Fire Protection District	906.95	906.95
45-4155	Harrisburg School District 7	445.86	445.86
45-4055	Harrisburg School District/Wyatt	1.08	1.08
47-4111	HARRISBURG SCHOOL DISTRICT	118.54	118.54
60-6034	Hazeldell Fire District	357.16	357.16
67-6715	Heceta Water District	6.79	6.79
60-6036	Junction City Rural Fire Protection District	3,026.32	3,026.32
45-4069	Junction City School District 69	16,484.87	16,484.87
68-6835	Junction City Water Control District	634.11	634.11
68-6836	Junction City Water Control District-SPECIAL	77.89	77.89
60-6039	Lake Creek Rural Fire Protection District	268.84	268.84
60-6086	Lake Creek RFPD - GAP Bond	0.33	0.33
48-4180	Lane Community College	71,573.84	71,573.84
24-1789	LANE COUNTY General Fund	99,735.27	99,735.27
24-1900	LANE COUNTY General Fund (Late file penalty)	924.47	924.47
15-1715	LANE COUNTY OPERATING GENERAL FUND	-	-
<u>290-170</u> <u>30-0690</u>	Lane County Local Option Lane County	40,726.44	40,726.44
36-1706	Lane County  Lane County General Obligation Bonds	342.37	342.37
67-6720	Mapleton Water District	-	-
56-0001	CAFR Interest Tier 1&2	82,247.68	82,247.68
24-0109	Lane County Misc Fees	(32,724.56)	(32,724.56)
242-576	Lane County Ext Svc Local Option - OSU	1,147.70	1,147.70
60-6040	Lane Fire Authority	10,341.16	10,341.16
60-6030	Lane County Fire District #1	210.11	210.11
69-6950	Lane Library District	954.63	954.63
45-4143	Lincoln County School District 143	581.16	581.16
45-4165	Lincoln County School District 165	0.62	0.62
45-4170	Linn-Benton-Lincoln ESD	69.44	69.44
60-6042	Lorane Rural Fire Protection District	243.86	243.86
60-6044	Lowell Rural Fire Protection District	1,104.43	1,104.43
60-6087	Lowell RFPD - GAP Bond	0.63	0.63
57-0000	Manufactured Structure Ombudsman Fee	102.78	102.78
60-6060	Mapleton Fire Department	214.76	214.76
45-4032	Mapleton School District 32	1,997.10	1,997.10
67-6725	Marcola Water District	27.65	27.65
60-6072	McKenzie Fire & Rescue	3,492.84	3,492.84
62-6072	McKenzie RFPD - Bond	0.96	0.96
67-6727	McKenzie Palisades Water Supply Corp	14.11	14.11
67-6728	McKenzie Palisades Water Supply Corp	0.03	0.03
73-6727	Water District Bond Retirement	0.07	0.07
45-4068	McKenzie School District 68	4,331.70	4,331.70
60-6045	Mohawk Valley Rural Fire Protection District	1,756.58	1,756.58
60-6046	Monroe Rural Fire Protection District	66.45	66.45
45-4102	Monroe School District 1J	178.24	178.24
64-0000	Noti Lighting	0.07	0.07



Fund-Code	<u>District Name</u>	Tax Distribution	<u>Total</u>
45-4076	Oakridge School District 76	3,731.16	3,731.16
55-0000	Oregon Dept. of Forestry	657.64	657.64
55-0001	Oregon Dept. of Forestry	714.62	714.62
55-0002	Oregon Dept. of Forestry	1,031.12	1,031.12
55-0003	Oregon Dept. of Forestry	1,328.45	1,328.45
45-4001	Pleasant Hill School District 1	10,042.25	10,042.25
75-0000	Port of Siuslaw	726.81	726.81
67-6735	Rainbow Water & Fire District	3,367.53	3,367.53
70-7010	River Road Park & Rec District	4,363.87	4,363.87
70-7011	River Road Park & Rec GAP Bond	0.46	0.46
68-6845	River Road Water Control Subdistrict 1	30.22	30.22
67-6740	River Road Water District	2,275.50	2,275.50
60-6052	Santa Clara Rural Fire Protection District	2,383.64	2,383.64
67-6900	Shangri La Water District	120.04	120.04
69-6975	Siuslaw Public Library District	2,243.57	2,243.57
60-6056	Siuslaw Rural Fire Protection District	5,715.50	5,715.50
45-4097	Siuslaw School District 97J	20,946.48	20,946.48
60-6065	South Lane Co. Fire & Rescue	8,041.29	8,041.29
60-6064	South Lane Co. Fire Protection District	18.03	18.03
60-6012	South Lane Co. Fire & Rescue(Creswell RFPD)	10.31	10.31
45-4045	South Lane School District 45J	23,165.56	23,165.56
45-4019	Springfield School District 19	78,788.94	78,788.94
60-6068	Swisshome Deadwood Rural Fire Protection District	165.75	165.75
60-6075	Upper McKenzie Rural Fire Protection District	546.45	546.45
50-5043	Urban Renewal-City of Florence	1,165.73	1,165.73
50-5061	Veneta Urban Renewal Agency	1,682.33	1,682.33
65-0000	Western Lane Ambulance District	3,480.66	3,480.66
60-6080	Willakenzie Rural Fire Protection District	1,306.12	1,306.12
70-7020	Willamalane Park & Rec District	25,284.65	25,284.65
70-7021	Willamalane Park & Rec District - GAP Bond	1.69	1.69
60-6084	Zumwalt Rural Fire Protection District	714.48	714.48
Total		1,321,154.05	1,321,154.05

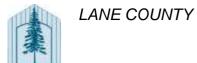


Run: 9/2/2021 8:41:32 AM

## LANE COUNTY

## Fund Revenue Distribution For Period

LANE COUNTY 24-178				
24-178				
	9 LANE COUNTY			
	24-1789-27101	Revenue	2020	\$62,140.21
			2019	\$12,905.22
			2018	\$5,134.51
			2017	\$6,789.30
			2016	\$786.01
			2015	\$275.89
			2014	\$9.20
			2013	\$63.19
			2012	\$124.53
			2011	\$158.39
			2010	\$19.34
			2009	\$8.16
			2008	\$8.70
			2007	\$66.68
			2006	\$12.66
			2005	\$13.19
			2004	\$5.51
			1998	\$121.37
			1997	\$107.56
			1996	\$91.03
			1995	\$32.38
	24-1789-27102	Interest Revenue	2020	\$2,742.26
			2019	\$2,797.63
			2018	\$1,858.46
			2017	\$2,682.66
			2016	\$425.93
			2015	\$182.43
			2014	\$6.87
			2013	\$55.59
			2012	\$120.69
			2011	\$170.94
			2010	\$22.84
			2009	\$10.62
			2008	\$12.37
			2007	\$102.02
			2006	\$20.79
			2005	\$23.18
			2004	\$10.30 \$386.04
			1998 1997	\$286.94 \$286.36
				\$286.36
			1996 1995	\$251.42 \$92.64
	24-1789-27103	Refund Interest Revenue	2021	\$92.64 (\$1,300.70)
	24-1709-27103	Refund interest Revenue		
24-190	0 LATE FILING PENALTIES		Fund Total:	\$99,735.27
27-190	24-1900-27101	Revenue	2020	\$626.52
	2. 1000 27 101	Novolido	2019	\$112.50
			2019	\$41.61
			2017	\$48.22
			2016	\$5.87
			2015	\$1.89



## Fund Revenue Distribution For Period

District	Fund	Account	Description	Year	Period Revenue
		24-1900-27101	Revenue	2014	\$0.06
				2013	\$0.44
				2012	\$0.90
				2011	\$1.32
				2010	\$0.17
				2009	\$0.07
				2008	\$0.07
				2007	\$0.56
				2006	\$0.09
				2005	\$0.11
				2004	\$0.04
		24-1900-27102	Interest Revenue	2020	\$27.66
				2019	\$24.37
				2018	\$15.07
				2017	\$19.07
				2016	\$3.18
				2015	\$1.24
				2014	\$0.05
				2013	\$0.39
				2012	\$0.88
				2011	\$1.47
				2010	\$0.21
				2009	\$0.10
				2008	\$0.11
				2007	\$0.88
				2006	\$0.15
				2005	\$0.20
		24 4000 27402	Refund Interest Revenue	2004 2021	\$0.08
		24-1900-27103	Refulld litterest Revenue		(\$11.08)
	242-57	66015 LANE COUNTY EXT SVC LOCA	AL OPTION	Fund Total:	\$924.47
	242-31	242-5766015-27101	Revenue	2020	\$735.60
		242-3700013-27101	Revenue	2019	\$152.64
				2019	\$60.73
				2017	\$80.46
				2016	\$9.32
		242-5766015-27102	Interest Revenue	2020	\$32.47
		242-3700013-27102	interest ivevenue	2019	\$33.12
				2018	\$21.94
				2017	\$31.76
				2016	\$5.04
		242-5766015-27103	Refund Interest Revenue	2021	(\$15.38)
				Fund Total:	\$1,147.70
	290-17	06 LANE COUNTY LOCAL OPTION			+ ,
		290-1706-27101	Revenue	2020	\$26,972.33
				2019	\$5,597.78
				2018	\$2,084.49
				2017	\$2,037.59
				2016	\$235.50
				2015	\$118.98
				2014	\$3.96
				2013	\$26.90
		290-1706-27102	Interest Revenue	2020	\$1,190.29



## Fund Revenue Distribution For Period

strict Fu	nd Account	Description	Year	Period Revenue
	290-1706-27102	Interest Revenue	2019	\$1,213.51
			2018	\$754.48
			2017	\$805.10
			2016	\$127.62
			2015	\$78.68
			2014	\$2.95
			2013	\$23.66
	290-1706-27103	Refund Interest Revenue	2021	(\$547.38)
			Fund Total:	\$40,726.44
36-	-1706 LANE COUNTY - BOND			
	36-1706-27101	Revenue	2014	\$0.76
			2013	\$5.35
			2012	\$10.86
			2011	\$14.23
			2010	\$1.71
			2009	\$0.75
			2008	\$0.83
			2007	\$6.41
			2006	\$1.29
			2005	\$1.34
			2004	\$0.57
			1998	\$18.62
			1997	\$23.09
			1996	\$16.82
			1995	\$9.61
	36-1706-27102	Interest Revenue	2014	\$0.57
			2013	\$4.71
			2012	\$10.53
			2011	\$15.38
			2010	\$2.01
			2009	\$0.98
				\$1.18
			2008	
			2007	\$9.79
			2006	\$2.12
			2005	\$2.35
			2004	\$1.05
			1998	\$44.02
			1997	\$61.48
			1996 1995	\$46.47 \$27.49
			Fund Total:	\$342.37
64-	-0000 NOTI LIGHTING		i unu iotai.	φυ42.37
	64-0000-27101	Revenue	2018	\$0.03
			2016	\$0.01
	64-0000-27102	Interest Revenue	1998	\$0.01
			1997	\$0.01
			1996	\$0.01
			1995	\$0.01
	64-0000-27103	Refund Interest Revenue	2021	(\$0.01)



#### Fund Revenue Distribution For Period

From 08-01-2021 To 08-31-2021

District Fund **Period Revenue** Account Description Year **District Total:** \$142,876.32 Totals by Year: 2021 (\$1,874.55) 2020 \$94,467.34 2019 \$22,836.77 2018 \$9,971.32 2017 \$12,494.16 \$1,598.48 2016 2015 \$659.11 2014 \$24.42 2013 \$180.23 2012 \$268.39 2011 \$361.73 2010 \$46.28 \$20.68 2009 2008 \$23.26 2007 \$186.34 2006 \$37.10 2005 \$40.37 2004 \$17.55

1998

1997

1996

1995

\$470.96

\$478.50

\$405.75

\$162.13



## Fund Revenue Distribution For Period

10	NTY - MISCELLANEOUS REVENUE  I-9000 PREPAYMENTS  01-9000-27101-011  01-9000-27101-020  01-9000-27101-023  01-9000-27101-024  01-9000-27101-025  01-9000-27101-032  01-9000-27101-033  POOT REFUNDS & OVER/SHORT  01-0000-11002  01-0000-27105	Prepay Suspense Prepay Exempt Transfer Prepay Personal Prepay Manufactured Structure Prepay Plat Prepay Farm Deferrals Prepay Forest Prepay Clerical Error  Over and Short Refund	2021 2021 2021 2021 2021 2021 2021 2021	(\$2,411.07) \$1,401.30 \$8,430.49 \$2,110.80 \$92,250.93 \$31,454.66 \$7,649.82 \$23,552.32 \$164,439.25
10	01-9000-27101-011 01-9000-27101-020 01-9000-27101-022 01-9000-27101-023 01-9000-27101-024 01-9000-27101-025 01-9000-27101-032 01-9000-27101-033  001 REFUNDS & OVER/SHORT 01-0000-11002 01-0000-27105	Prepay Exempt Transfer Prepay Personal Prepay Manufactured Structure Prepay Plat Prepay Farm Deferrals Prepay Forest Prepay Clerical Error	2021 2021 2021 2021 2021 2021 2021 Fund Total:	\$1,401.30 \$8,430.49 \$2,110.80 \$92,250.93 \$31,454.66 \$7,649.82 \$23,552.32 \$164,439.25
	01-9000-27101-020 01-9000-27101-022 01-9000-27101-023 01-9000-27101-024 01-9000-27101-025 01-9000-27101-032 01-9000-27101-033 01 REFUNDS & OVER/SHORT 01-0000-11002 01-0000-27105	Prepay Exempt Transfer Prepay Personal Prepay Manufactured Structure Prepay Plat Prepay Farm Deferrals Prepay Forest Prepay Clerical Error	2021 2021 2021 2021 2021 2021 2021 Fund Total:	\$1,401.30 \$8,430.49 \$2,110.80 \$92,250.93 \$31,454.66 \$7,649.82 \$23,552.32 \$164,439.25
	01-9000-27101-022 01-9000-27101-023 01-9000-27101-024 01-9000-27101-025 01-9000-27101-032 01-9000-27101-033 01 REFUNDS & OVER/SHORT 01-0000-11002 01-0000-27105	Prepay Personal Prepay Manufactured Structure Prepay Plat Prepay Farm Deferrals Prepay Forest Prepay Clerical Error	2021 2021 2021 2021 2021 2021 Fund Total:	\$8,430.49 \$2,110.80 \$92,250.93 \$31,454.66 \$7,649.82 \$23,552.32 \$164,439.25
	01-9000-27101-023 01-9000-27101-024 01-9000-27101-025 01-9000-27101-032 01-9000-27101-033 001 REFUNDS & OVER/SHORT 01-0000-11002 01-0000-27105	Prepay Manufactured Structure Prepay Plat Prepay Farm Deferrals Prepay Forest Prepay Clerical Error	2021 2021 2021 2021 2021 Fund Total:	\$2,110.80 \$92,250.93 \$31,454.66 \$7,649.82 \$23,552.32 \$164,439.25
	01-9000-27101-024 01-9000-27101-025 01-9000-27101-032 01-9000-27101-033 001 REFUNDS & OVER/SHORT 01-0000-11002 01-0000-27105	Prepay Plat Prepay Farm Deferrals Prepay Forest Prepay Clerical Error  Over and Short	2021 2021 2021 2021 — Fund Total:	\$92,250.93 \$31,454.66 \$7,649.82 \$23,552.32 \$164,439.25
	01-9000-27101-025 01-9000-27101-032 01-9000-27101-033 001 REFUNDS & OVER/SHORT 01-0000-11002 01-0000-27105	Prepay Farm Deferrals Prepay Forest Prepay Clerical Error  Over and Short	2021 2021 2021 — Fund Total:	\$31,454.66 \$7,649.82 \$23,552.32 \$164,439.25
	01-9000-27101-032 01-9000-27101-033 001 REFUNDS & OVER/SHORT 01-0000-11002 01-0000-27105	Prepay Forest Prepay Clerical Error  Over and Short	2021 2021 Fund Total: 2021	\$7,649.82 \$23,552.32 \$164,439.25
	01-9000-27101-033  001 REFUNDS & OVER/SHORT 01-0000-11002 01-0000-27105	Prepay Clerical Error  Over and Short	2021	\$23,552.32 \$164,439.25
	001 REFUNDS & OVER/SHORT 01-0000-11002 01-0000-27105	Over and Short	Fund Total:	\$164,439.25
	01-0000-11002 01-0000-27105		2021	
	01-0000-11002 01-0000-27105			\$30.02
24	01-0000-27105			\$30 02
24		Refund		
24			2021	(\$213,644.69)
24			Fund Total:	(\$213,614.67)
	1-0000 LC - REVENUE			
	24-0000-27101	Revenue	2020	\$562.15
			2019	\$20.00
			2018	\$20.00
			2017	\$9,665.14
			2016	\$376.00
			2015	\$1,830.88
			2013	\$20.00
			2012	\$20.00
			2011	\$46.27
			2009	\$20.00
			2008	\$15.00
			2007	\$15.00
			2006	\$15.00
	04.0740450.46050	Warrant Danarding For Davisor	2005	\$15.00
	24-2710450-46652	Warrant Recording Fee Revenue	2020	\$899.43
			2019	\$32.00
			2018	\$32.00
			2016	\$64.00
			2013	\$32.00
			2012 2011	\$32.00 \$74.02
			2009	\$32.00
			2009	\$32.00
	24-2710460-46652	HCSD Recording Fee Revenue	2006	\$42.00
	24-27 10400-40032	ricod Recording ree Revenue	2013	\$21.00
			2013	\$16.00
			2012	\$43.48
			2009	\$16.00
24	1-0109 LC - MISC FEES		Fund Total:	\$14,008.37
	24-0109-43370-040	Foreclosure Fee	2016	\$225.00
		-	2015	\$1,450.00
	24-0109-44450-020	Public Information(PTM)	2021	\$287.49
	24-0109-46684-020	AT Application Fee	2021	\$200.00
	24-0109-48985-040	Bank Return Item Fee	2020	\$105.00
			2019	\$140.00



Run: 9/2/2021 8:41:32 AM

## LANE COUNTY

## Fund Revenue Distribution For Period

From 08-01-2021 To 08-31-2021

District	Fund	Account	Description	,	Year	Period Revenue
		24-0109-48985-040	Bank Return Item Fee	2	2018	\$35.00
				Fund 1	Total:	\$2,442.49
				District 1	Total:	(\$32,724.56)
				Totals by Year: 2	2021	(\$48,687.93)
				2	2020	\$1,566.58
				2	2019	\$192.00
				2	2018	\$87.00
				2	2017	\$9,665.14
				2	2016	\$707.00
				2	2015	\$3,280.88
				2	2013	\$73.00
				2	2012	\$68.00
				2	2011	\$163.77
				2	2009	\$68.00
				2	2008	\$47.00
				2	2007	\$15.00
				2	2006	\$15.00

2005

\$15.00



## Fund Revenue Distribution For Period

District	Fund	Account	Description	Year	Period Revenue
STATE (	OF OREG	ON			
	56-0000	CAFR INTEREST TIER 1			
		56-0000-27102	Interest Revenue	2020	\$14,820.36
				2019	\$14,882.05
				2018	\$9,010.57
				2017	\$13,009.46
				2016	\$1,377.69
				2015	\$648.76
				2014	\$35.64
				2013	\$285.56
				2012	\$586.68
				2011	\$841.75
				2010	\$114.25
				2009	\$54.12
				2008	\$61.92
				2007	\$505.40
				2006	\$105.81
				2005	\$118.38
				2004	\$52.01
				1998	\$1,342.55
				1997	\$1,391.25
				1996	\$1,138.61
				1995	\$490.32
				Fund Total:	\$60,873.14
	56-0001		<u>-</u>		<b>.</b>
		56-0001-27102	Interest Revenue	2020	\$5,131.83
				2019	\$5,220.18
				2018	\$3,184.23
				2017	\$4,598.29
				2016	\$466.89
				2015	\$221.66
				2014	\$12.61
				2013	\$102.25
				2012	\$217.91
				2011	\$306.93
				2010	\$41.83
				2009	\$19.60
				2008	\$21.80
				2007	\$177.98
				2006	\$38.06
				2005	\$43.41
				2004	\$19.32
				1998	\$472.06
				1997	\$495.54
				1996	\$408.27
				1995	\$173.89
				Fund Total:	\$21,374.54



Run: 9/2/2021 8:41:32 AM

## LANE COUNTY

## Fund Revenue Distribution For Period

From 08-01-2021 To 08-31-2021

District	Fund	Account	Description	Year	Period Revenue
			District	Total:	\$82,247.68
			Totals by Year:	2020	\$19,952.19
				2019	\$20,102.23
				2018	\$12,194.80
				2017	\$17,607.75
				2016	\$1,844.58
				2015	\$870.42
				2014	\$48.25
				2013	\$387.81
				2012	\$804.59
				2011	\$1,148.68
				2010	\$156.08
				2009	\$73.72
				2008	\$83.72
				2007	\$683.38
				2006	\$143.87
				2005	\$161.79
				2004	\$71.33
				1998	\$1,814.61

\$1,886.79

\$1,546.88

\$664.21

1997

1996 1995



## Fund Revenue Distribution For Period

District	Fund	Account	Description	Year	Period Revenue
CITY OF	COBUR	G			
	50-500	5 CITY OF COBURG			
		50-5005-27101	Revenue	2020	\$1,163.31
				2019	\$235.47
				2018	\$86.80
				2017	\$109.00
				2016	\$12.59
				2015	\$4.36
				2014	\$0.12
				2013	\$0.86
				2012	\$1.91
				2011	\$2.47
				2010	\$0.31
				2009	\$0.13
				2008	\$0.15
				2007	\$1.13
				2006	\$0.22
				2005	\$0.24
				2004	\$0.09
				1998	\$1.61
				1997	\$1.57
				1996	\$1.14
				1995	\$0.49
		50-5005-27102	Interest Revenue	2020	\$33.19
				2019	\$33.10
				2018	\$21.17
				2017	\$28.78
				2016	\$5.39
				2015	\$2.20
				2014	\$0.06
				2013	\$0.48
				2012	\$1.19
				2011	\$1.73
				2010	\$0.24
				2009	\$0.11
				2008	\$0.13
				2007	\$1.11
				2006	\$0.23
				2005	\$0.27
				2004	\$0.11 \$2.45
				1998	\$2.45
				1997	\$2.71 \$2.03
				1996	\$2.03
		50-5005-27103	Refund Interest Revenue	1995 2021	\$0.91 (\$22.96)
				Fund Total:	\$1,738.60



Run: 9/2/2021 8:41:32 AM

## LANE COUNTY

#### Fund Revenue Distribution For Period

From 08-01-2021 To 08-31-2021

District Fund Description **Period Revenue** Account Year **District Total:** \$1,738.60 Totals by Year: 2021 (\$22.96)2020 \$1,196.50 2019 \$268.57 2018 \$107.97 2017 \$137.78 2016 \$17.98 2015 \$6.56 2014 \$0.18 2013 \$1.34 2012 \$3.10 2011 \$4.20 2010 \$0.55 2009 \$0.24 2008 \$0.28 2007 \$2.24 2006 \$0.45 2005 \$0.51 2004 \$0.20 1998

\$4.06

\$4.28

\$3.17

\$1.40

1997

1996

1995



## Fund Revenue Distribution For Period

District	Fund	Account	Description	Year	Period Revenue
CITY OF	COTTA	GE GROVE			
	50-5010	CITY OF COTTAGE GROVE			
		50-5010-27101	Revenue	2020	\$7,044.00
				2019	\$1,454.48
				2018	\$578.00
				2017	\$764.09
				2016	\$89.11
				2015	\$31.29
				2014	\$1.05
				2013	\$7.21
				2012	\$14.24
				2011	\$18.68
				2010	\$2.28
				2009	\$0.94
				2008	\$1.01
				2007	\$7.74
				2006	\$1.42
				2005	\$1.50
				2004	\$0.56
				1998	\$15.22
				1997	\$16.08
				1996	\$12.80
				1995	\$4.95
		50-5010-27102	Interest Revenue	2020	\$201.11
				2019	\$204.42
				2018	\$141.06
				2017	\$201.66
				2016	\$38.13
				2015	\$15.80
				2014	\$0.50
				2013	\$4.10
				2012	\$8.94
				2011	\$13.04
				2010	\$1.73
				2009	\$0.79
				2008	\$0.93
				2007	\$7.66
				2006	\$1.52
				2005	\$1.70
				2004	\$0.67
				1998	\$23.28
				1997	\$27.70
				1996	\$22.87
				1995	\$9.17
		50-5010-27103	Refund Interest Revenue	2021	(\$146.57)
				Fund Total:	\$10,846.86



#### Fund Revenue Distribution For Period

From 08-01-2021 To 08-31-2021

District Fund Description **Period Revenue** Account Year **District Total:** \$10,846.86 Totals by Year: 2021 (\$146.57) 2020 \$7,245.11 2019 \$1,658.90 2018 \$719.06 2017 \$965.75 2016 \$127.24 2015 \$47.09 2014 \$1.55 2013 \$11.31 2012 \$23.18 2011 \$31.72

2010

2009

2008

2007

2006

2005

2004

1998

1997

1996 1995 \$4.01

\$1.73

\$1.94

\$15.40

\$2.94

\$3.20

\$1.23

\$38.50

\$43.78 \$35.67

\$14.12



## Fund Revenue Distribution For Period

District	Fund	Account	Description	Year	Period Revenue
CITY OF	CRESW	ELL			
	50-5015	CITY OF CRESWELL			
		50-5015-27101	Revenue	2020	\$1,511.67
				2019	\$316.92
				2018	\$124.65
				2017	\$162.37
				2016	\$18.81
				2015	\$6.54
				2014	\$0.22
				2013	\$1.50
				2012	\$2.98
				2011	\$3.74
				2010	\$0.44
				2009	\$0.18
				2008	\$0.20
				2007	\$1.43
				2006	\$0.26
				2005	\$0.26
				2004	\$0.09
				1998	\$1.56
				1997	\$1.21
				1996	\$1.02
				1995	\$0.44
		50-5015-27102	Interest Revenue	2020	\$43.17
				2019	\$44.57
				2018	\$30.43
				2017	\$42.86
				2016	\$8.03
				2015	\$3.30
				2014	\$0.11
				2013	\$0.86
				2012	\$1.88
				2011	\$2.61
				2010	\$0.34
				2009	\$0.16
				2008	\$0.18
				2007	\$1.42
				2006	\$0.28
				2005	\$0.30
				2004	\$0.11
				1998	\$2.39
				1997	\$2.08
				1996	\$1.83
		50 5045 07400	B ( 11 ) 1B	1995	\$0.82
		50-5015-27103	Refund Interest Revenue	2021	(\$31.76)
				Fund Total:	\$2,312.46



#### Fund Revenue Distribution For Period

From 08-01-2021 To 08-31-2021

District Fund Description **Period Revenue** Account Year **District Total:** \$2,312.46 Totals by Year: 2021 (\$31.76)2020 \$1,554.84 2019 \$361.49 2018 \$155.08 2017 \$205.23 2016 \$26.84 2015 \$9.84 2014 \$0.33 2013 \$2.36 2012 \$4.86 2011 \$6.35

2010

2009

2008

2007

2006

2005

2004

1998

1997

1996

1995

\$0.78

\$0.34

\$0.38

\$2.85

\$0.54

\$0.56

\$0.20

\$3.95

\$3.29

\$2.85

\$1.26



## Fund Revenue Distribution For Period

District	Fund	Account	Description	Year	Period Revenue
CITY OF	EUGEN	E			
	50-503	CITY OF EUGENE			
		50-5030-27101	Revenue	2020	\$183,375.40
				2019	\$37,917.34
				2018	\$15,204.94
				2017	\$19,622.50
				2016	\$2,282.12
				2015	\$796.78
				2014	\$26.52
				2013	\$181.95
				2012	\$357.91
				2011	\$454.71
				2010	\$57.62
				2009	\$24.73
				2008	\$24.18
				2007	\$189.14
				2006	\$39.51
				2005	\$42.71
				2004	\$18.15
				1998	\$306.36
				1997	\$283.25
				1996	\$230.16
				1995	\$95.23
		50-5030-27102	Interest Revenue	2020	\$5,235.11
				2019	\$5,329.05
				2018	\$3,710.33
				2017	\$5,179.29
				2016	\$975.40
				2015	\$402.13
				2014	\$12.72
				2013	\$103.48
				2012	\$224.22
				2011	\$317.27
				2010	\$43.97
				2009	\$20.80
				2008	\$22.35
				2007	\$187.13
				2006	\$41.93
				2005	\$48.42
				2004	\$21.76
				1998	\$468.48
				1997	\$487.83
				1996	\$411.28
		50 5000 07400	B ( 11 ) ( 5	1995	\$176.24
		50-5030-27103	Refund Interest Revenue	2021	(\$3,836.69)
				Fund Total:	\$281,113.71



#### Fund Revenue Distribution For Period

From 08-01-2021 To 08-31-2021

District Fund **Period Revenue** Account Description Year **District Total:** \$281,113.71 Totals by Year: 2021 (\$3,836.69) 2020 \$188,610.51 2019 \$43,246.39 2018 \$18,915.27 2017 \$24,801.79 \$3,257.52 2016 2015 \$1,198.91 2014 \$39.24 2013 \$285.43 2012 \$582.13 2011 \$771.98 2010 \$101.59 \$45.53 2009 2008 \$46.53 2007 \$376.27 2006 \$81.44 2005 \$91.13 2004 \$39.91

\$774.84

\$771.08

\$641.44

\$271.47

1998 1997

1996

1995



## Fund Revenue Distribution For Period

District	Fund	Account	Description	Year	Period Revenue
CITY OF	FLORE	NCE			
	50-5035				
		50-5035-27101	Revenue	2020	\$4,072.64
				2019	\$846.66
				2018	\$336.69
				2017	\$449.18
				2016	\$52.45
				2015	\$18.55
				2014	\$0.66
				2013	\$4.77
				2012	\$8.28
				2011	\$10.69
				2010	\$1.49
				2009	\$0.62
				2008	\$0.67
				2007	\$5.04
				2006	\$0.97
				2005	\$0.99
				2004	\$0.41
				1998	\$10.34
				1997	\$9.30
				1996	\$7.15
				1995	\$3.16
		50-5035-27102	Interest Revenue	2020	\$116.26
				2019	\$119.02
				2018	\$82.17
				2017	\$118.55
				2016	\$22.46
				2015	\$9.38
				2014	\$0.32
				2013	\$2.72
				2012	\$5.20
				2011	\$7.47
				2010	\$1.14
				2009	\$0.52
				2008	\$0.61
				2007	\$4.97
				2006	\$1.03
				2005	\$1.12
				2004	\$0.50 \$15.81
				1998	\$15.81 \$16.03
				1997	\$16.02 \$12.78
				1996	\$12.78
		50-5035-27103	Refund Interest Revenue	1995 2021	\$5.86 (\$85.31)
				Fund Total:	\$6,299.31



#### Fund Revenue Distribution For Period

From 08-01-2021 To 08-31-2021

District Fund Description **Period Revenue** Account Year **District Total:** \$6,299.31 Totals by Year: 2021 (\$85.31)2020 \$4,188.90 2019 \$965.68 2018 \$418.86 2017 \$567.73 2016 \$74.91 2015 \$27.93 2014 \$0.98 2013 \$7.49 2012 \$13.48 2011 \$18.16 2010 \$2.63 2009 \$1.14 2008 \$1.28 2007 \$10.01 2006 \$2.00

2005

2004

1998

1997

1996 1995 \$2.11

\$0.91

\$26.15

\$25.32 \$19.93

\$9.02



## Fund Revenue Distribution For Period

District	Fund	Account	Description	Year	Period Revenue
CITY OF	JUNCTI	ON CITY			
	50-5040	CITY OF JUNCTION CITY			
		50-5040-27101	Revenue	2020	\$4,063.70
				2019	\$853.32
				2018	\$328.81
				2017	\$423.37
				2016	\$48.70
				2015	\$17.00
				2014	\$0.56
				2013	\$3.84
				2012	\$7.57
				2011	\$9.49
				2010	\$1.15
				2009	\$0.47
				2008	\$0.50
				2007	\$3.56
				2006	\$0.67
				2005	\$0.71
				2004	\$0.30
				1998	\$6.37
				1997	\$5.66
				1996	\$4.83
			<u>-</u>	1995	\$2.09
		50-5040-27102	Interest Revenue	2020	\$116.01
				2019	\$119.95
				2018	\$80.27
				2017	\$111.74
				2016	\$20.83
				2015	\$8.59
				2014	\$0.27
				2013	\$2.19
				2012	\$4.75
				2011	\$6.63
				2010	\$0.87
				2009	\$0.40
				2008	\$0.45
				2007	\$3.53
				2006	\$0.71
				2005	\$0.80
				2004 1998	\$0.35 \$9.74
				1997	\$9.75 \$8.62
				1996 1995	\$8.62 \$3.86
		50-5040-27103	Refund Interest Revenue	2021	\$3.86 (\$84.69)
				Fund Total:	\$6,208.29



#### Fund Revenue Distribution For Period

From 08-01-2021 To 08-31-2021

 District
 Fund
 Account
 Description
 Year
 Period Revenue

 District Total:
 \$6,208.29

 Totals by Year:
 2021
 (\$84.69)

 2020
 \$4,179.71

 2019
 \$973.27

2018

2017

2016

2015

2014

2013

2012

2011

2010

2009

2008

2007

2006

2005

2004

1998

1997

1996

1995

\$409.08

\$535.11

\$69.53

\$25.59

\$0.83

\$6.03

\$12.32

\$16.12

\$2.02

\$0.87

\$0.95

\$7.09

\$1.38

\$1.51

\$0.65

\$16.11

\$15.41

\$13.45

\$5.95



## Fund Revenue Distribution For Period

District	Fund	Account	Description	Year	Period Revenue
CITY OF	LOWEL	L			
	50-504	5 CITY OF LOWELL			
		50-5045-27101	Revenue	2020	\$214.09
				2019	\$44.90
				2018	\$17.77
				2017	\$23.74
				2016	\$2.77
				2015	\$0.97
				2014	\$0.03
				2013	\$0.23
				2012	\$0.45
				2011	\$0.57
				2010	\$0.07
				2009	\$0.03
				2008	\$0.03
				2007	\$0.21
				2006	\$0.04
				2005	\$0.04
				2004	\$0.02
				1998	\$0.39
				1997	\$0.35
				1996	\$0.24
				1995	\$0.11
		50-5045-27102	Interest Revenue	2020	\$6.09
				2019	\$6.31
				2018	\$4.34
				2017	\$6.25
				2016	\$1.20
				2015	\$0.47
				2014	\$0.01
				2013	\$0.13
				2012	\$0.27
				2011	\$0.39
				2010	\$0.05
				2009	\$0.02
				2008	\$0.03
				2007	\$0.22
				2006	\$0.04
				2005	\$0.04
				2004	\$0.02
				1998	\$0.59
				1997	\$0.60
				1996	\$0.43
				1995	\$0.21
		50-5045-27103	Refund Interest Revenue	2021	(\$4.52)
				Fund Total:	\$330.24



#### Fund Revenue Distribution For Period

From 08-01-2021 To 08-31-2021

District Fund Description Year **Period Revenue** Account **District Total:** \$330.24 Totals by Year: 2021 (\$4.52)2020 \$220.18 2019 \$51.21 2018 \$22.11 2017 \$29.99 2016 \$3.97 2015 \$1.44 2014 \$0.04 2013 \$0.36 2012 \$0.72 2011 \$0.96 2010 \$0.12 2009 \$0.05 2008 \$0.06 2007 \$0.43 2006 \$0.08 2005 \$0.08 2004 \$0.04 1998 \$0.98

1997

1996

1995

\$0.95

\$0.67

\$0.32



## Fund Revenue Distribution For Period

District	Fund	Account	Description	Year	Period Revenue
CITY OF	OAKRIE	OGE			
	50-5050	CITY OF OAKRIDGE			
		50-5050-27101	Revenue	2020	\$1,574.71
				2019	\$329.90
				2018	\$129.71
				2017	\$172.41
				2016	\$20.02
				2015	\$7.04
				2014	\$0.25
				2013	\$1.76
				2012	\$3.52
				2011	\$4.56
				2010	\$0.56
				2009	\$0.23
				2008	\$0.25
				2007	\$1.86
				2006	\$0.36
				2005	\$0.38
				2004	\$0.15
				1998	\$4.19
				1997	\$3.85
				1996	\$3.28
				1995	\$1.36
		50-5050-27102	Interest Revenue	2020	\$44.97
				2019	\$46.36
				2018	\$31.67
				2017	\$45.49
				2016	\$8.56
				2015	\$3.53
				2014	\$0.13
				2013	\$1.00
				2012	\$2.22
				2011	\$3.19
				2010	\$0.43
				2009	\$0.20
				2008	\$0.22
				2007	\$1.85
				2006	\$0.38
				2005 2004	\$0.43 \$0.19
				2004 1998	\$0.19 \$6.42
					\$6.42 \$6.63
				1997 1996	\$6.63 \$5.86
					\$5.86 \$2.51
		50-5050-27103	Refund Interest Revenue	1995 2021	(\$33.05)
				Fund Total:	\$2,439.54



Run: 9/2/2021 8:41:32 AM

## LANE COUNTY

#### Fund Revenue Distribution For Period

From 08-01-2021 To 08-31-2021

District Fund Description **Period Revenue** Account Year **District Total:** \$2,439.54 Totals by Year: 2021 (\$33.05)2020 \$1,619.68 2019 \$376.26 2018 \$161.38 2017 \$217.90 2016 \$28.58 2015 \$10.57 2014 \$0.38 2013 \$2.76 2012 \$5.74 2011 \$7.75 2010 \$0.99 2009 \$0.43 2008 \$0.47 2007 \$3.71 2006 \$0.74 2005 \$0.81 2004 \$0.34 1998 \$10.61

1997

1996

1995

\$10.48

\$9.14

\$3.87



## Fund Revenue Distribution For Period

From 08-01-2021 To 08-31-2021

District	Fund	Account	Description	Year	Period Revenue
CITY OF	SPRING	FIELD			
	50-505	5 CITY OF SPRINGFIELD			
		50-5055-27101	Revenue	2020	\$48,867.69
				2019	\$10,384.16
				2018	\$3,875.79
				2017	\$5,056.54
				2016	\$598.30
				2015	\$209.13
				2014	\$7.51
				2013	\$51.06
				2012	\$100.32
				2011	\$127.35
				2010	\$15.51
				2009	\$6.59
				2008	\$7.02
				2007	\$46.87
				2006	\$8.66
				2005	\$8.90
				2004	\$3.72
				1998	\$71.96
				1997	\$66.47
				1996	\$52.34
				1995	\$20.11
		50-5055-27102	Interest Revenue	2020	\$1,395.11
				2019	\$1,459.49
				2018	\$945.78
				2017	\$1,334.63
				2016	\$255.82
				2015	\$105.59
				2014	\$3.63
				2013	\$29.05
				2012	\$62.90
				2011	\$88.89
				2010	\$11.85
				2009	\$5.56
				2008	\$6.19
				2007	\$46.40
				2006	\$9.21
				2005	\$10.11
				2004	\$4.48
				1998	\$110.06
				1997	\$114.47
				1996	\$93.51
				1995	\$37.21
		50-5055-27103	Refund Interest Revenue	2021	(\$1,014.94)
				Fund Total:	\$74,701.00

Page 1



#### Fund Revenue Distribution For Period

From 08-01-2021 To 08-31-2021

District Fund Description **Period Revenue** Account Year **District Total:** \$74,701.00 Totals by Year: 2021 (\$1,014.94) 2020 \$50,262.80 2019 \$11,843.65 2018 \$4,821.57 2017 \$6,391.17 \$854.12 2016 2015 \$314.72 2014 \$11.14 2013 \$80.11 2012 \$163.22 2011 \$216.24 2010 \$27.36 2009 \$12.15 2008 \$13.21 2007 \$93.27 2006 \$17.87 2005 \$19.01 2004 \$8.20 1998 \$182.02

1997

1996 1995 \$180.94 \$145.85

\$57.32



## Fund Revenue Distribution For Period

District	Fund	Account	Description	Year	Period Revenue
CITY OF	VENET	A			
	50-5060	CITY OF VENETA			
		50-5060-27101	Revenue	2020	\$2,401.28
				2019	\$496.88
				2018	\$197.58
				2017	\$265.91
				2016	\$30.20
				2015	\$10.63
				2014	\$0.36
				2013	\$2.40
				2012	\$4.99
				2011	\$6.43
				2010	\$0.77
				2009	\$0.30
				2008	\$0.32
				2007	\$2.34
				2006	\$0.42
				2005	\$0.40
				2004	\$0.15
				1998	\$3.20
				1997	\$2.82
				1996	\$2.51
				1995	\$1.15
		50-5060-27102	Interest Revenue	2020	\$68.57
				2019	\$69.86
				2018	\$48.20
				2017	\$70.16
				2016	\$12.90
				2015	\$5.37
				2014	\$0.17
				2013	\$1.36
				2012	\$3.13
				2011	\$4.48
				2010	\$0.59
				2009	\$0.25
				2008	\$0.29
				2007	\$2.31
				2006	\$0.44
				2005	\$0.46
				2004	\$0.19 \$4.01
				1998	\$4.91 \$4.95
				1997	\$4.85 \$4.40
				1996	\$4.49 \$2.13
		50-5060-27103	Refund Interest Revenue	1995 2021	\$2.13 (\$50.09)
				Fund Total:	\$3,686.06



#### Fund Revenue Distribution For Period

From 08-01-2021 To 08-31-2021

District Fund Description **Period Revenue** Account Year **District Total:** \$3,686.06 Totals by Year: 2021 (\$50.09)2020 \$2,469.85 2019 \$566.74 2018 \$245.78

2017

2016

2015

2014

2013

2012

2011

2010

2009

2008

2007

2006

2005

2004

1998

1997

1996

1995

\$336.07

\$43.10

\$16.00

\$0.53

\$3.76

\$8.12

\$10.91

\$1.36

\$0.55

\$0.61

\$4.65

\$0.86

\$0.86

\$0.34

\$8.11

\$7.67

\$7.00

\$3.28



## Fund Revenue Distribution For Period

District	Fund	Account	Description	Year	Period Revenue
CITY OF	WESTF	IR			
	50-506	CITY OF WESTFIR			
		50-5065-27101	Revenue	2020	\$189.46
				2019	\$39.64
				2018	\$15.67
				2017	\$21.08
				2016	\$2.54
				2015	\$0.90
				2014	\$0.03
				2013	\$0.20
				2012	\$0.38
				2011	\$0.51
				2010	\$0.05
				2009	\$0.02
				2008	\$0.03
				2007	\$0.21
				2006	\$0.04
				2005	\$0.04
				2004	\$0.02
				1998	\$0.38
				1997	\$0.35
				1996	\$0.30
				1995	\$0.12
		50-5065-27102	Interest Revenue	2020	\$5.41
				2019	\$5.58
				2018	\$3.84
				2017	\$5.60
				2016	\$1.09
				2015	\$0.46
				2014	\$0.01
				2013	\$0.11
				2012	\$0.24
				2011	\$0.34
				2010	\$0.04
				2009	\$0.02
				2008	\$0.03
				2007	\$0.21
				2006	\$0.04
				2005	\$0.05
				2004	\$0.02 \$0.58
				1998	\$0.58 \$0.50
				1997	\$0.59
				1996	\$0.54 \$0.33
		50-5065-27103	Refund Interest Revenue	1995 2021	\$0.23 (\$3.98)
				Fund Total:	\$293.02



#### Fund Revenue Distribution For Period

From 08-01-2021 To 08-31-2021

District Fund Description Year **Period Revenue** Account **District Total:** \$293.02 Totals by Year: 2021 (\$3.98)2020 \$194.87 2019 \$45.22 2018 \$19.51 2017 \$26.68 2016 \$3.63 2015 \$1.36 2014 \$0.04 2013 \$0.31 2012 \$0.62 2011 \$0.85 2010 \$0.09 2009 \$0.04 2008 \$0.06 2007 \$0.42 2006 \$0.08 2005 \$0.09 2004 \$0.04 1998 \$0.96

1997

1996

1995

\$0.94

\$0.84

\$0.35



## Fund Revenue Distribution For Period

District	Fund	Account	Description	Year	Period Revenue	
DO NOT	DO NOT USE - SEE CIFLO					
	50-5042	CITY OF FLORENCE - LOCAL OPTION	ON			
		50-5042-27101	Revenue	1998	\$0.71	
		50-5042-27102	Interest Revenue	1998	\$1.08	
				Fund Total:	\$1.79	
				District Total:	\$1.79	
				Totals by Year: 1998	\$1.79	



#### Fund Revenue Distribution For Period

District Fund Account	Description	Year	Period Revenue
EUG TAX 13			
50-5036 EUG TAX 13			
50-5036-27101	Revenue	1997	\$0.12
		1996	\$0.09
		1995	\$0.04
50-5036-27102	Interest Revenue	1997	\$0.20
		1996	\$0.16
		1995	\$0.07
		Fund Total:	\$0.68
		District Total:	\$0.68
		Totals by Year: 1997	\$0.32
		1996	\$0.25
		1995	\$0.11



#### Fund Revenue Distribution For Period

District Fund Account	Description	Year	Period Revenue
EUG93-06TD			
50-5039 EUG93-06TD			
50-5039-27101	Revenue	1997	\$0.07
		1996	\$0.02
		1995	\$0.01
50-5039-27102	Interest Revenue	1997	\$0.12
		1996	\$0.04
		1995	\$0.01
		Fund Total:	\$0.27
		District Total:	\$0.27
		Totals by Year: 1997	\$0.19
		1996	\$0.06
		1995	\$0.02



#### Fund Revenue Distribution For Period

District Fund	Account	Description	Year	Period Revenue
EUG97-05TD				
50-5041	EUG97-05TD			
	50-5041-27101	Revenue	1997	\$0.04
			1996	\$0.02
			1995	\$0.01
	50-5041-27102	Interest Revenue	1997	\$0.06
			1996	\$0.04
			1995	\$0.01
			Fund Total:	\$0.18
			District Total:	\$0.18
		Totals	s by Year: 1997	\$0.10
			1996	\$0.06
			1995	\$0.02



#### Fund Revenue Distribution For Period

District	Fund	Account	Description	Year	Period Revenue
EUGENI	E 10				
	50-5037	ZEUGENE 10 - GENERAL FUND			
		50-5037-27101	Revenue	1998	\$0.05
				1997	\$0.05
				1996	\$0.04
				1995	\$0.02
		50-5037-27102	Interest Revenue	1998	\$0.09
				1997	\$0.09
				1996	\$0.07
				1995	\$0.03
				Fund Total	\$0.44
				District Total	\$0.44
				Totals by Year: 1998	\$0.14
				1997	\$0.14
				1996	\$0.11
				1995	\$0.05



#### Fund Revenue Distribution For Period

District Fund A	Account	Description		Year	Period Revenue
EUGENE TD93-06					
50-5038	EUGENE TD93-06				
5	50-5038-27101	Revenue		1997	\$0.29
				1996	\$0.21
				1995	\$0.08
5	50-5038-27102	Interest Revenue		1997	\$0.51
				1996	\$0.38
				1995	\$0.15
			Fund	Total:	\$1.62
			District	Total:	\$1.62
			Totals by Year:	1997	\$0.80
				1996	\$0.59
				1995	\$0.23



### Fund Revenue Distribution For Period

District	Fund	Account	Description	Year	Period Revenue
BAILEY	SPENCE	R RURAL FIRE PROTECTION DIS			
	60-6004	BAILEY SPENCER RFPD			
		60-6004-27101	Revenue	2020	\$205.61
				2019	\$43.07
				2018	\$17.23
				2017	\$22.67
				2016	\$2.57
				2015	\$0.87
				2014	\$0.03
				2013	\$0.21
				2012	\$0.41
				2011	\$0.51
				2010	\$0.06
				2009	\$0.02
				2008	\$0.03
				2007	\$0.21
				2006	\$0.04
				2005	\$0.04
				2004	\$0.02
				1998	\$0.41
				1997	\$0.37
				1996	\$0.27
				1995	\$0.11
		60-6004-27102	Interest Revenue	2020	\$5.87
				2019	\$6.05
				2018	\$4.24
				2017	\$5.98
				2016	\$1.09
				2015	\$0.46
				2014	\$0.01
				2013	\$0.12
				2012	\$0.25
				2011	\$0.35
				2010	\$0.04
				2009	\$0.02
				2008	\$0.03
				2007	\$0.21
				2006	\$0.04
				2005	\$0.05
				2004	\$0.02
				1998	\$0.63
				1997	\$0.64
				1996	\$0.49
				1995	\$0.21
		60-6004-27103	Refund Interest Revenue	2021	(\$4.34)
				Fund Total:	\$317.22



Run: 9/2/2021 8:41:32 AM

# LANE COUNTY

#### Fund Revenue Distribution For Period

From 08-01-2021 To 08-31-2021

District	Fund	Account	Description	Year	Period Revenue
				District Total:	\$317.22
				Totals by Year: 2021	(\$4.34)
				2020	\$211.48
				2019	\$49.12
				2018	\$21.47
				2017	\$28.65
				2016	\$3.66
				2015	\$1.33
				2014	\$0.04
				2013	\$0.33
				2012	\$0.66
				2011	\$0.86
				2010	\$0.10
				2009	\$0.04
				2008	\$0.06
				2007	\$0.42
				2006	\$0.08
				2005	\$0.09
				2004	\$0.04
				1998	\$1.04

1997

1996

1995

\$1.01

\$0.76

\$0.32



Run: 9/2/2021 8:41:32 AM

# LANE COUNTY

### Fund Revenue Distribution For Period

District Fund	I Account	Description	Year	Period Revenue
COBURG RUR	AL FIRE PROTECTION DISTRICT			
60-60	008 COBURG RFPD			
	60-6008-27101	Revenue	2020	\$996.12
			2019	\$203.63
			2018	\$77.82
			2017	\$85.83
			2016	\$9.90
			2015	\$3.44
			2014	\$0.11
			2013	\$0.73
			2012	\$1.55
			2011	\$1.99
			2010	\$0.25
			2009	\$0.11
			2008	\$0.12
			2007	\$0.86
			2006	\$0.17
			2005	\$0.18
			2004	\$0.07
			1998	\$1.43
			1997	\$1.32
			1996	\$0.98
			1995	\$0.42
	60-6008-27102	Interest Revenue	2020	\$28.45
	00-0006-27102	interest Revenue	2019	\$28.61
			2018	\$18.96
			2017	\$22.66
			2016	\$4.24
			2015	\$1.75
			2014	\$0.05
			2013	\$0.42
			2012	\$0.97
			2011	\$1.37
			2010	\$0.19
			2009	\$0.09
			2008	\$0.10
			2007	\$0.86
			2006	\$0.17
			2005	\$0.20
			2004	\$0.09
			1998	\$2.19
			1997	\$2.27
			1996	\$1.75
			1995	\$0.78
	60-6008-27103	Refund Interest Revenue	2021	(\$20.17)
			Fund Total:	\$1,483.03
62-60	008 COBURG RFPD - BOND			
	62-6008-27101	Revenue	2017	\$10.95
			2016	\$1.12
			2015	\$0.39
			2014	\$0.01
			2013	\$0.12
			2012	\$0.28
			_+	Ţ:. <b>_</b> 0



### Fund Revenue Distribution For Period

District Fund	Account	Description	Year	Period Revenue
	62-6008-27101	Revenue	2011	\$0.38
			2010	\$0.04
			2009	\$0.02
			2008	\$0.02
			2007	\$0.21
			2006	\$0.04
			2005	\$0.05
			2004	\$0.02
			1998	\$0.12
			1997	\$0.11
			1996	\$0.09
			1995	\$0.04
	62-6008-27102	Interest Revenue	2017	\$2.88
			2016	\$0.48
			2015	\$0.20
			2014	\$0.01
			2013	\$0.07
			2012	\$0.18
			2011	\$0.25
			2010	\$0.04
			2009	\$0.02
			2008	\$0.02
			2007	\$0.21
			2006	\$0.04
			2005	\$0.06
			2004	\$0.03
			1998	\$0.18
			1997	\$0.19
			1996	\$0.16
			1995	\$0.08
			Fund Total:	\$19.11



#### Fund Revenue Distribution For Period

From 08-01-2021 To 08-31-2021

District Fund Description **Period Revenue** Account Year **District Total:** \$1,502.14 Totals by Year: 2021 (\$20.17)2020 \$1,024.57 2019 \$232.24 2018 \$96.78 2017 \$122.32 \$15.74 2016 2015 \$5.78 2014 \$0.18 2013 \$1.34 2012 \$2.98 2011 \$3.99 2010 \$0.52 2009 \$0.24 2008 \$0.26 2007 \$2.14 2006 \$0.42 2005 \$0.49 2004 \$0.21

1998

1997

1996

1995

\$3.92

\$3.89

\$2.98

\$1.32



#### Fund Revenue Distribution For Period

District	Fund	Account	Description		Year	Period Revenue
CRESW	ELL RUF	RAL FIRE PROTECTION DISTRICT				
	60-6012	2 CRESWELL RFPD				
		60-6012-27101	Revenue		1998	\$1.64
					1997	\$1.45
					1996	\$0.55
					1995	\$0.24
		60-6012-27102	Interest Revenue		1998	\$2.51
					1997	\$2.50
					1996	\$0.98
					1995	\$0.44
				Fund	Total:	\$10.31
				District	Total:	\$10.31
			-	Totals by Year:	1998	\$4.15
					1997	\$3.95
					1996	\$1.53
					1995	\$0.68



### Fund Revenue Distribution For Period

District	Fund	Account	Description	Year	Period Revenue
DEXTER	RURAL	FIRE PROTECTION DISTRICT			
	60-6020	DEXTER RFPD			
		60-6020-27101	Revenue	2020	\$527.97
				2019	\$108.61
				2018	\$43.06
				2017	\$58.16
				2016	\$6.68
				2015	\$2.35
				2014	\$0.08
				2013	\$0.54
				2012	\$1.05
				2011	\$1.71
				2010	\$0.21
				2009	\$0.09
				2008	\$0.10
				2007	\$0.74
				2006	\$0.09
				2005	\$0.09
				2004	\$0.04
				1998	\$0.85
				1997	\$0.78
				1996	\$0.69
				1995	\$0.16
		60-6020-27102	Interest Revenue	2020	\$15.07
				2019	\$15.26
				2018	\$10.51
				2017	\$15.37
				2016	\$2.86
				2015	\$1.18
				2014	\$0.03
				2013	\$0.31
				2012	\$0.66
				2011	\$1.19
				2010	\$0.16
				2009	\$0.07
				2008	\$0.09
				2007	\$0.72
				2006	\$0.10
				2005	\$0.11
				2004	\$0.05
				1998	\$1.31
				1997	\$1.34
				1996	\$1.23
				1995	\$0.29
		60-6020-27103	Refund Interest Revenue	2021	(\$10.93)
				Fund Total:	\$811.03



#### Fund Revenue Distribution For Period

From 08-01-2021 To 08-31-2021

District	Fund	Account	Description	Year	Period Revenue
				District Total:	\$811.03
				Totals by Year: 2021	(\$10.93)
				2020	\$543.04
				2019	\$123.87
				2018	\$53.57
				2017	\$73.53
				2016	\$9.54
				2015	\$3.53
				2014	\$0.11
				2013	\$0.85
				2012	\$1.71
				2011	\$2.90
				2010	\$0.37
				2009	\$0.16
				2008	\$0.19
				2007	\$1.46
				2006	\$0.19
				2005	\$0.20
				2004	\$0.09
				1998	\$2.16

\$2.12

\$1.92

\$0.45

1997 1996

1995



#### Fund Revenue Distribution For Period

District Fund	Account	Description	Year	Period Revenue
DO NOT USE - S	EE FDLAKRFPD			
60-608	6 LAKE CREEK RFPD - GAP BOND			
	60-6086-27101	Revenue	1998	\$0.13
	60-6086-27102	Interest Revenue	1998	\$0.20
			Fund Total:	\$0.33
			District Total:	\$0.33
			Totals by Year: 1998	\$0.33



#### Fund Revenue Distribution For Period

District Fund	Account	Description	Year	Period Revenue
DO NOT USE - S	EE FDLOWRFPD			
60-608	7 LOWELL RFPD - GAP BOND			
	60-6087-27101	Revenue	1998	\$0.25
	60-6087-27102	Interest Revenue	1998	\$0.38
			Fund Total:	\$0.63
			District Total:	\$0.63
			Totals by Year: 1998	\$0.63



### Fund Revenue Distribution For Period

District	Fund	Account	Description	Year	Period Revenue
EUGENI	E RURAL	FIRE PROTECTION DISTRICT 1			
	60-6028	B EUGENE RFPD 1			
		60-6028-27101	Revenue	2020	\$571.24
				2019	\$117.97
				2018	\$47.16
				2017	\$61.98
				2016	\$7.17
				2015	\$2.50
				2014	\$0.08
				2013	\$0.51
				2012	\$0.87
				2011	\$1.01
				2010	\$0.12
				2009	\$0.05
				2008	\$0.06
				2007	\$0.60
				2006	\$0.11
				2005	\$0.11
				2004	\$0.03
				1998	\$1.10
				1997	\$0.98
				1996	\$0.70
				1995	\$0.20
		60-6028-27102	Interest Revenue	2020	\$16.29
				2019	\$16.57
				2018	\$11.50
				2017	\$16.33
				2016	\$3.06
				2015	\$1.28
				2014	\$0.04
				2013	\$0.29
				2012	\$0.55
				2011	\$0.72
				2010	\$0.09
				2009	\$0.05
				2008	\$0.06
				2007	\$0.60
				2006	\$0.12
				2005	\$0.13
				2004	\$0.04
				1998	\$1.68
				1997	\$1.68
				1996	\$1.26
				1995	\$0.37
		60-6028-27103	Refund Interest Revenue	2021	(\$11.92)
				Fund Total:	\$875.34



#### Fund Revenue Distribution For Period

From 08-01-2021 To 08-31-2021

District Fund Description Year **Period Revenue** Account **District Total:** \$875.34 Totals by Year: 2021 (\$11.92)2020 \$587.53 2019 \$134.54 2018 \$58.66 2017 \$78.31 2016 \$10.23 2015 \$3.78 2014 \$0.12 2013 \$0.80 2012 \$1.42 2011 \$1.73 2010 \$0.21 2009 \$0.10 2008 \$0.12 2007 \$1.20 2006 \$0.23 2005 \$0.24 2004 \$0.07 1998 \$2.78

1997

1996

1995

\$2.66

\$1.96

\$0.57



# Fund Revenue Distribution For Period

District	Fund	Account	Description	Year	Period Revenue
GOSHE	N RURAL	FIRE PROTECTION DISTRICT			
	60-6032	2 GOSHEN RFPD			
		60-6032-27101	Revenue	2020	\$788.87
				2019	\$206.26
				2018	\$82.17
				2017	\$109.63
				2016	\$12.85
				2015	\$4.50
				2014	\$0.15
				2013	\$1.04
				2012	\$2.05
				2011	\$1.99
				2010	\$0.25
				2009	\$0.11
				2008	\$0.11
				2007	\$0.86
				2006	\$0.16
				2005	\$0.16
				2004	\$0.06
				1998	\$1.53
				1997	\$1.35
				1996	\$1.17
				1995	\$0.51
		60-6032-27102	Interest Revenue	2020	\$22.52
				2019	\$28.97
				2018	\$20.06
				2017	\$28.92
				2016	\$5.51
				2015	\$2.27
				2014	\$0.07
				2013	\$0.59
				2012	\$1.29
				2011	\$1.37
				2010	\$0.18
				2009	\$0.09
				2008	\$0.10
				2007	\$0.86
				2006	\$0.16
				2005	\$0.18
				2004	\$0.08
				1998	\$2.34
				1997	\$2.32
				1996	\$2.08
				1995	\$0.94
		60-6032-27103	Refund Interest Revenue	2021	(\$20.53)
				Fund Total:	\$1,316.15



#### Fund Revenue Distribution For Period

From 08-01-2021 To 08-31-2021

District Fund Description Year **Period Revenue** Account **District Total:** \$1,316.15 Totals by Year: 2021 (\$20.53)2020 \$811.39 2019 \$235.23 2018 \$102.23 2017 \$138.55 2016 \$18.36 2015 \$6.77 2014 \$0.22 2013 \$1.63 2012 \$3.34 2011 \$3.36 2010 \$0.43 2009 \$0.20 2008 \$0.21 2007 \$1.72 2006 \$0.32 2005 \$0.34 2004 \$0.14 1998 \$3.87

1997

1996

1995

\$3.67

\$3.25

\$1.45



### Fund Revenue Distribution For Period

District	Fund	Account	Description	Year	Period Revenue
HAZELD	ELL RU	RAL FIRE PROTECTION DISTRICT			_
	60-6034	4 HAZELDELL RFPD			
		60-6034-27101	Revenue	2020	\$234.75
				2019	\$48.28
				2018	\$19.27
				2017	\$25.76
				2016	\$2.98
				2015	\$1.03
				2014	\$0.02
				2013	\$0.23
				2012	\$0.47
				2011	\$0.62
				2010	\$0.08
				2009	\$0.03
				2008	\$0.03
				2007	\$0.24
				2006	\$0.05
				2005	\$0.05
				2004	\$0.02
		60-6034-27102	Interest Revenue	2020	\$6.71
				2019	\$6.82
				2018	\$4.69
				2017	\$6.77
				2016	\$1.26
				2015	\$0.53
				2014	\$0.01
				2013	\$0.14
				2012	\$0.29
				2011	\$0.42
				2010	\$0.05
				2009	\$0.03
				2008	\$0.03
				2007	\$0.25
				2006	\$0.05
				2005	\$0.06
				2004	\$0.02
		60-6034-27103	Refund Interest Revenue	2021	(\$4.88)
				Fund Total:	\$357.16



#### Fund Revenue Distribution For Period

From 08-01-2021 To 08-31-2021

District	Fund	Account	Description		Year	Period Revenue
				District	Total:	\$357.16
				Totals by Year:	2021	(\$4.88)
					2020	\$241.46
					2019	\$55.10
					2018	\$23.96
					2017	\$32.53
					2016	\$4.24
					2015	\$1.56
					2014	\$0.03
					2013	\$0.37
					2012	\$0.76
					2011	\$1.04
					2010	\$0.13
					2009	\$0.06
					2008	\$0.06
					2007	\$0.49

2006

2005

2004

\$0.10

\$0.11

\$0.04



### Fund Revenue Distribution For Period

District	Fund	Account	Description	Year	Period Revenue
JUNCTIO	ON CITY	RURAL FIRE PROTECTION DIST			
	60-6036	JUNCTION CITY RFPD			
		60-6036-27101	Revenue	2020	\$1,984.61
				2019	\$414.59
				2018	\$161.42
				2017	\$211.24
				2016	\$24.36
				2015	\$8.62
				2014	\$0.36
				2013	\$2.44
				2012	\$4.96
				2011	\$4.33
				2010	\$0.52
				2009	\$0.22
				2008	\$0.24
				2007	\$2.04
				2006	\$0.37
				2005	\$0.42
				2004	\$0.10
				1998	\$1.34
				1997	\$1.19
				1996	\$0.96
				1995	\$0.41
		60-6036-27102	Interest Revenue	2020	\$56.66
				2019	\$58.28
				2018	\$39.39
				2017	\$55.77
				2016	\$10.40
				2015	\$4.35
				2014	\$0.18
				2013	\$1.39
				2012	\$3.10
				2011	\$3.02
				2010	\$0.40
				2009	\$0.19
				2008	\$0.23
				2007	\$2.02
				2006	\$0.40
				2005	\$0.47
				2004	\$0.13
				1998	\$2.04
				1997	\$2.05
				1996	\$1.71
				1995	\$0.76
		60-6036-27103	Refund Interest Revenue	2021	(\$41.36)
				Fund Total:	\$3,026.32



#### Fund Revenue Distribution For Period

From 08-01-2021 To 08-31-2021

District Fund Description **Period Revenue** Account Year **District Total:** \$3,026.32 Totals by Year: 2021 (\$41.36)2020 \$2,041.27 2019 \$472.87 2018 \$200.81 2017 \$267.01 2016 \$34.76 2015 \$12.97 2014 \$0.54 2013 \$3.83 2012 \$8.06 2011 \$7.35 2010 \$0.92 2009 \$0.41 2008 \$0.47 \$4.06 2007 2006 \$0.77 2005 \$0.89 2004 \$0.23

1998

1997

1996

1995

\$3.38

\$3.24

\$2.67

\$1.17



### Fund Revenue Distribution For Period

District	Fund	Account	Description	Year	Period Revenue
LAKE C	REEK RI	JRAL FIRE PROTECTION DIST			
	60-603	D LAKE CREEK RFPD			
		60-6039-27101	Revenue	2020	\$173.84
				2019	\$36.23
				2018	\$14.32
				2017	\$19.58
				2016	\$2.30
				2015	\$0.81
				2014	\$0.03
				2013	\$0.18
				2012	\$0.37
				2011	\$0.44
				2010	\$0.05
				2009	\$0.02
				2008	\$0.02
				2007	\$0.20
				2006	\$0.04
				2005	\$0.04
				2004	\$0.02
				1998	\$0.26
				1997	\$0.36
				1996	\$0.29
				1995	\$0.13
		60-6039-27102	Interest Revenue	2020	\$4.98
				2019	\$5.08
				2018	\$3.48
				2017	\$5.16
				2016	\$0.99
				2015	\$0.42
				2014	\$0.01
				2013	\$0.11
				2012	\$0.23
				2011	\$0.31
				2010	\$0.04
				2009	\$0.02
				2008	\$0.03
				2007	\$0.20
				2006	\$0.04
				2005	\$0.04
				2004	\$0.02
				1998	\$0.40
				1997	\$0.63
				1996	\$0.52
		00 0000 07400	B ( 11 ) 15	1995	\$0.24
		60-6039-27103	Refund Interest Revenue	2021	(\$3.64)
				Fund Total:	\$268.84



Run: 9/2/2021 8:41:32 AM

#### LANE COUNTY

#### Fund Revenue Distribution For Period

From 08-01-2021 To 08-31-2021

District Fund Description Year **Period Revenue** Account **District Total:** \$268.84 Totals by Year: 2021 (\$3.64)2020 \$178.82 2019 \$41.31 2018 \$17.80 2017 \$24.74 2016 \$3.29 2015 \$1.23 2014 \$0.04 2013 \$0.29 2012 \$0.60 2011 \$0.75 2010 \$0.09 2009 \$0.04 2008 \$0.05 2007 \$0.40 2006 \$0.08 2005 \$0.08 2004 \$0.04 1998 \$0.66

1997

1996

1995

\$0.99

\$0.81

\$0.37



Run: 9/2/2021 8:41:32 AM

# LANE COUNTY

### Fund Revenue Distribution For Period

District Fund Account	Description	Year	Period Revenue
ANE FIRE AUTHORITY			
60-6030 LANE COUNTY F	IRE DISTRICT #1		
60-6030-27101	Revenue	2016	\$49.96
		2015	\$17.45
		2014	\$0.58
		2013	\$3.99
		2012	\$7.78
		2011	\$10.05
		2010	\$1.21
		2009	\$0.50
		2008	\$0.55
		2007	\$4.14
		2006	\$0.78
		2005	\$0.80
		2004	\$0.33
		1998	\$7.38
		1997	\$6.59
		1996	\$5.70
		1995	\$2.39
60-6030-27102	Interest Revenue	2016	\$21.35
		2015	\$8.81
		2014	\$0.28
		2013	\$2.27
		2012	\$4.89
		2011	\$7.00
		2010	\$0.93
		2009	\$0.43
		2008	\$0.50
		2007	\$4.09
		2006	\$0.83
		2005	\$0.91
		2004	\$0.40
		1998	\$11.28
		1997	\$11.35
		1996	\$10.18
		1995	\$4.43
OO OO OO I AND DIDE AUT	IODITY	Fund Total:	\$210.11
<b>60-6040 LANE FIRE AUTH</b> 60-6040-27101	Revenue	2020	\$6,842.27
35 55 15 21 151		2019	\$1,426.32
		2018	\$569.45
		2017	\$759.26
		2016	\$36.98
		2015	\$12.84
		2014	\$0.40
		2013	\$2.77
		2012	\$5.35
		2011	\$6.77
		2010	\$0.85
		2009	\$0.36
		2008	\$0.38
		2007	\$2.91



#### Fund Revenue Distribution For Period

District Fu	und Account	Description	Year	Period Revenue
	60-6040-27101	Revenue	2005	\$0.58
			2004	\$0.24
			1998	\$5.61
			1997	\$5.07
			1996	\$3.95
			1995	\$1.72
	60-6040-27102	Interest Revenue	2020	\$195.33
			2019	\$200.43
			2018	\$138.95
			2017	\$200.38
			2016	\$15.81
			2015	\$6.48
			2014	\$0.19
			2013	\$1.57
			2012	\$3.35
			2011	\$4.73
			2010	\$0.65
			2009	\$0.30
			2008	\$0.35
			2007	\$2.88
			2006	\$0.59
			2005	\$0.66
			2004	\$0.29
			1998	\$8.58
			1997	\$8.73
			1996	\$7.06
			1995	\$3.19
	60-6040-27103	Refund Interest Revenue	2021	(\$143.97)
			Fund Total:	\$10,341.16



Run: 9/2/2021 8:41:32 AM

### LANE COUNTY

#### Fund Revenue Distribution For Period

From 08-01-2021 To 08-31-2021

District Total: \$10,551.27     Totals by Year: 2021 (\$143.97)     2020 \$7,037.60     2019 \$1,626.75     2018 \$708.40     2017 \$959.64     2016 \$124.10     2015 \$45.58     2014 \$1.45     2013 \$10.60     2012 \$21.37     2011 \$28.55     2010 \$3.64     2009 \$1.59     2008 \$1.78     2007 \$14.02     2006 \$2.75     2006 \$2.75     2007 \$14.02     2006 \$2.75     2007 \$1.26     2007 \$1.26     2008 \$1.78     2009 \$1.59     2006 \$2.75     2007 \$14.02     2006 \$2.75     2007 \$1.26     2007 \$1.26     2008 \$1.26     2009 \$1.26     2009 \$1.26     2009 \$1.26     2000 \$2.95     2000 \$2.95     2000 \$2.95     2000 \$1.26     2000 \$2.95     2000 \$2.95     2000 \$2.95     2000 \$2.95     2000 \$2.95     2000 \$2.95     2000 \$2.95     2000 \$2.95     2000 \$2.95     2000 \$2.95     2000 \$2.95     2000 \$2.95     2000 \$2.95     2000 \$2.95     2000 \$2.95     2000 \$2.95     2000 \$2.95     2000 \$2.95     2000 \$2.95     2000 \$2.95     2000 \$2.95     2000 \$2.95     2000 \$2.95     2000 \$2.95     2000 \$2.95     2000 \$2.95     2000 \$2.95     2000 \$2.95     2000 \$2.95     2000 \$2.95     2000 \$2.95     2000 \$2.95     2000 \$2.95     2000 \$2.95     2000 \$2.95     2000 \$2.95     2000 \$2.95     2000 \$2.95     2000 \$2.95     2000 \$2.95     2000 \$2.95     2000 \$2.95     2000 \$2.95     2000 \$2.95     2000 \$2.95     2000 \$2.95     2000 \$2.95     2000 \$2.95     2000 \$2.95     2000 \$2.95     2000 \$2.95     2000 \$2.95     2000 \$2.95     2000 \$2.95     2000 \$2.95     2000 \$2.95     2000 \$2.95     2000 \$2.95     2000 \$2.95     2000 \$2.95     2000 \$2.95     2000 \$2.95     2000 \$2.95     2000 \$2.95     2000 \$2.95     2000 \$2.95     2000 \$2.95     2000 \$2.95     2000 \$2.95     2000 \$2.95     2000 \$2.95     2000 \$2.95     2000 \$2.95     2000 \$2.95     2000 \$2.95     2000 \$2.95     2000 \$2.95     2000 \$2.95     2000 \$2.95     2000 \$2.95     2000 \$2.95     2000 \$2.95     2000 \$2.95     2000 \$2.95     2000 \$2.95     2000 \$2.95     2000 \$2.95     2000 \$2.95     2000 \$2.95     2000 \$2.95     2000 \$2.95     2000 \$2.95     2000 \$2.95     2000 \$2.95     2000 \$2.95     2000 \$2	istrict	Fund	Account	Description		Year	Period Revenue
2020       \$7,037.60         2019       \$1,626.75         2018       \$708.40         2017       \$959.64         2016       \$124.10         2015       \$45.58         2014       \$1.45         2013       \$10.60         2012       \$21.37         2011       \$28.55         2010       \$3.64         2009       \$1.59         2008       \$1.78         2006       \$2.75         2005       \$2.95         2004       \$1.26					District	Total:	\$10,551.27
2019       \$1,626.75         2018       \$708.40         2017       \$959.64         2016       \$124.10         2015       \$45.58         2014       \$1.45         2013       \$10.60         2012       \$21.37         2011       \$28.55         2010       \$3.64         2009       \$1.59         2008       \$1.78         2007       \$14.02         2006       \$2.75         2005       \$2.95         2004       \$1.26					Totals by Year:	2021	(\$143.97)
2018       \$708.40         2017       \$959.64         2016       \$124.10         2015       \$45.58         2014       \$1.45         2013       \$10.60         2012       \$21.37         2011       \$28.55         2010       \$3.64         2009       \$1.59         2008       \$1.78         2007       \$14.02         2006       \$2.75         2005       \$2.95         2004       \$1.26						2020	\$7,037.60
2017 \$959.64 2016 \$124.10 2015 \$45.58 2014 \$1.45 2013 \$10.60 2012 \$21.37 2011 \$28.55 2010 \$3.64 2009 \$1.59 2008 \$1.78 2007 \$14.02 2006 \$2.75 2005 \$2.95 2004 \$1.26						2019	\$1,626.75
2016       \$124.10         2015       \$45.58         2014       \$1.45         2013       \$10.60         2012       \$21.37         2011       \$28.55         2010       \$3.64         2009       \$1.59         2008       \$1.78         2007       \$14.02         2006       \$2.75         2005       \$2.95         2004       \$1.26						2018	\$708.40
2015 \$45.58 2014 \$1.45 2013 \$10.60 2012 \$21.37 2011 \$28.55 2010 \$3.64 2009 \$1.59 2008 \$1.78 2007 \$14.02 2006 \$2.75 2005 \$2.95 2004 \$1.26						2017	\$959.64
2014   \$1.45						2016	\$124.10
2013 \$10.60 2012 \$21.37 2011 \$28.55 2010 \$3.64 2009 \$1.59 2008 \$1.78 2007 \$14.02 2006 \$2.75 2005 \$2.95 2004 \$1.26						2015	\$45.58
2012 \$21.37 2011 \$28.55 2010 \$3.64 2009 \$1.59 2008 \$1.78 2007 \$14.02 2006 \$2.75 2005 \$2.95 2004 \$1.26						2014	\$1.45
2011 \$28.55 2010 \$3.64 2009 \$1.59 2008 \$1.78 2007 \$14.02 2006 \$2.75 2005 \$2.95 2004 \$1.26						2013	\$10.60
2010 \$3.64 2009 \$1.59 2008 \$1.78 2007 \$14.02 2006 \$2.75 2005 \$2.95 2004 \$1.26						2012	\$21.37
2010 \$3.64 2009 \$1.59 2008 \$1.78 2007 \$14.02 2006 \$2.75 2005 \$2.95 2004 \$1.26						2011	\$28.55
2009 \$1.59 2008 \$1.78 2007 \$14.02 2006 \$2.75 2005 \$2.95 2004 \$1.26							
2008 \$1.78 2007 \$14.02 2006 \$2.75 2005 \$2.95 2004 \$1.26						2009	
2007 \$14.02 2006 \$2.75 2005 \$2.95 2004 \$1.26						2008	
2006 \$2.75 2005 \$2.95 2004 \$1.26						2007	
2005 \$2.95 2004 \$1.26						2006	
2004 \$1.26							
						1998	\$32.85

1997

1996

1995

\$31.74

\$26.89

\$11.73



60-6042-27103

# Fund Revenue Distribution For Period

From 08-01-2021 To 08-31-2021 District Fund Account Description Year **Period Revenue** LORANE RURAL FIRE PROTECTION DISTRICT 60-6042 LORANE RFPD 60-6042-27101 Revenue 2020 \$155.70 2019 \$32.42 2018 \$13.14 2017 \$17.53 2016 \$2.28 2015 \$0.81 2014 \$0.03 2013 \$0.19 2012 \$0.38 2011 \$0.53 2010 \$0.06 2009 \$0.02 2008 \$0.04 2007 \$0.30 2006 \$0.06 2005 \$0.06 2004 \$0.02 1998 \$0.52 1997 \$0.46 1996 \$0.36 1995 \$0.16 60-6042-27102 Interest Revenue 2020 \$4.46 2019 \$4.59 2018 \$3.22 2017 \$4.62 2016 \$0.99 2015 \$0.42 2014 \$0.01 2013 \$0.11 2012 \$0.23 2011 \$0.36 2010 \$0.05 2009 \$0.02 2008 \$0.03 2007 \$0.31 2006 \$0.06 2005 \$0.07 2004 \$0.03 1998 \$0.78 1997 \$0.80 1996 \$0.65 1995 \$0.29

Refund Interest Revenue

2021

**Fund Total:** 

(\$3.31)

\$243.86



#### Fund Revenue Distribution For Period

From 08-01-2021 To 08-31-2021

istrict	Fund	Account	Description	Year	Period Revenue
			District	Total:	\$243.86
			Totals by Year:	2021	(\$3.31)
				2020	\$160.16
				2019	\$37.01
				2018	\$16.36
				2017	\$22.15
				2016	\$3.27
				2015	\$1.23
				2014	\$0.04
				2013	\$0.30
				2012	\$0.61
				2011	\$0.89
				2010	\$0.11
				2009	\$0.04
				2008	\$0.07
				2007	\$0.61
				2006	\$0.12
				2005	\$0.13
				2004	\$0.05

1998

1997

1996

1995

\$1.30

\$1.26

\$1.01

\$0.45



# Fund Revenue Distribution For Period

District	Fund	Account	Description	Year	Period Revenue
LOWEL	L RURAL	FIRE PROTECTION DISTRICT			
	60-604	4 LOWELL RFPD			
		60-6044-27101	Revenue	2020	\$719.14
				2019	\$149.16
				2018	\$58.90
				2017	\$78.29
				2016	\$8.99
				2015	\$3.12
				2014	\$0.10
				2013	\$0.71
				2012	\$1.45
				2011	\$1.85
				2010	\$0.25
				2009	\$0.11
				2008	\$0.12
				2007	\$0.90
				2006	\$0.17
				2005	\$0.18
				2004	\$0.07
				1998	\$1.05
				1997	\$1.19
				1996	\$0.93
				1995	\$0.40
		60-6044-27102	Interest Revenue	2020	\$20.53
				2019	\$20.94
				2018	\$14.36
				2017	\$20.64
				2016	\$3.86
				2015	\$1.59
				2014	\$0.05
				2013	\$0.40
				2012	\$0.90
				2011	\$1.28
				2010	\$0.19
				2009	\$0.09
				2008	\$0.11
				2007	\$0.88
				2006	\$0.18
				2005	\$0.20
				2004	\$0.09
				1998	\$1.61
				1997	\$2.04
				1996	\$1.65
		60-6044-27103	Refund Interest Revenue	1995 2021	\$0.74 (\$14.98)
				Fund Total:	<del></del>
				runa rotal:	\$1,104.43



#### Fund Revenue Distribution For Period

From 08-01-2021 To 08-31-2021

District Fund Description Year **Period Revenue** Account **District Total:** \$1,104.43 Totals by Year: 2021 (\$14.98)2020 \$739.67 2019 \$170.10 2018 \$73.26 2017 \$98.93 2016 \$12.85 2015 \$4.71 2014 \$0.15 2013 \$1.11 2012 \$2.35 2011 \$3.13 2010 \$0.44 2009 \$0.20 2008 \$0.23 2007 \$1.78 2006 \$0.35 2005 \$0.38 2004 \$0.16

1998

1997

1996

1995

\$2.66

\$3.23

\$2.58

\$1.14



### Fund Revenue Distribution For Period

District	Fund	Account	Description	Year	Period Revenue
MAPLET	TON FIRE	DEPARTMENT			
	60-6060	MAPLETON FIRE DISTRICT			
		60-6060-27101	Revenue	2020	\$130.45
				2019	\$27.46
				2018	\$11.13
				2017	\$21.96
				2016	\$2.58
				2015	\$0.87
				2014	\$0.03
				2013	\$0.20
				2012	\$0.41
				2011	\$0.53
				2010	\$0.07
				2009	\$0.03
				2008	\$0.03
				2007	\$0.23
				2006	\$0.03
				2005	\$0.03
				2004	\$0.02
				1998	\$0.34
				1997	\$0.30
				1996	\$0.24
				1995	\$0.10
		60-6060-27102	Interest Revenue	2020	\$3.74
				2019	\$3.87
				2018	\$2.72
				2017	\$5.81
				2016	\$1.09
				2015	\$0.46
				2014	\$0.01
				2013	\$0.12
				2012	\$0.25
				2011	\$0.36
				2010	\$0.05
				2009	\$0.02
				2008	\$0.03
				2007	\$0.23
				2006	\$0.03
				2005	\$0.04
				2004	\$0.02
				1998	\$0.52
				1997	\$0.52
				1996	\$0.43
				1995	\$0.19
		60-6060-27103	Refund Interest Revenue	2021	(\$2.79)
				Fund Total:	\$214.76



Run: 9/2/2021 8:41:32 AM

#### LANE COUNTY

#### Fund Revenue Distribution For Period

From 08-01-2021 To 08-31-2021

District Fund Description Year **Period Revenue** Account **District Total:** \$214.76 Totals by Year: 2021 (\$2.79)2020 \$134.19 2019 \$31.33 2018 \$13.85 2017 \$27.77 2016 \$3.67 2015 \$1.33 2014 \$0.04 2013 \$0.32 2012 \$0.66 2011 \$0.89 2010 \$0.12 2009 \$0.05 2008 \$0.06 2007 \$0.46 2006 \$0.06 2005 \$0.07 2004 \$0.04 1998 \$0.86

1997

1996

1995

\$0.82

\$0.67

\$0.29



Run: 9/2/2021 8:41:32 AM

# LANE COUNTY

#### Fund Revenue Distribution For Period

District Fund	Account	Description	Year	Period Revenue
MCKENZIE RUF	RAL FIRE PROTECTION DISTRICT			
60-607	72 MCKENZIE RFPD			
	60-6072-27101	Revenue	2020	\$2,321.90
			2019	\$448.64
			2018	\$179.43
			2017	\$238.42
			2016	\$27.75
			2015	\$9.71
			2014	\$0.32
			2013	\$2.25
			2012	\$4.40
			2011	\$5.67
			2010	\$0.69
			2009	\$0.32
			2008	\$0.34
			2007	\$2.62
			2006	\$0.50
			2005	\$0.52
			2003	\$0.32 \$0.22
				\$3.52
			1998	
			1997	\$3.12
			1996	\$2.79
	00 0070 07400	Laternal Davis	1995	\$1.19
	60-6072-27102	Interest Revenue	2020	\$66.28
			2019	\$63.07
			2018	\$43.77
			2017	\$62.94
			2016	\$11.89
			2015	\$4.92
			2014	\$0.16
			2013	\$1.28
			2012	\$2.77
			2011	\$3.95
			2010	\$0.52
			2009	\$0.26
			2008	\$0.31
			2007	\$2.61
			2006	\$0.53
			2005	\$0.59
			2004	\$0.26
			1998	\$5.38
			1997	\$5.37
			1996	\$4.99
			1995	\$2.21
	60-6072-27103	Refund Interest Revenue	2021	(\$45.54)
			Fund Total:	\$3,492.84
62-607	72 MCKENZIE RFPD - BOND			
	62-6072-27101	Revenue	1998	\$0.06
			1997	\$0.13
			1996	\$0.11
			1995	\$0.05
	62-6072-27102	Interest Revenue	1998	\$0.10
	· · · · ·		1997	\$0.23
			1001	ψ0.20



#### Fund Revenue Distribution For Period

District Fund	Account	Description	Year	Period Revenue
	62-6072-27102	Interest Revenue	1996	\$0.19
			1995	\$0.09
		ı	Fund Total:	\$0.96
		Dis	strict Total:	\$3,493.80

Totals by Year:	2021	(\$45.54)
	2020	\$2,388.18
	2019	\$511.71
	2018	\$223.20
	2017	\$301.36
	2016	\$39.64
	2015	\$14.63
	2014	\$0.48
	2013	\$3.53
	2012	\$7.17
	2011	\$9.62
	2010	\$1.21
	2009	\$0.58
	2008	\$0.65
	2007	\$5.23
	2006	\$1.03
	2005	\$1.11
	2004	\$0.48
	1998	\$9.06
	1997	\$8.85
	1996	\$8.08
	1995	\$3.54



### Fund Revenue Distribution For Period

District	Fund	Account	Description	Year	Period Revenue
MOHAW	/K VALLE	EY RURAL FIRE PROTECTION DIST			
	60-6045	MOHAWK VALLEY RFPD			
		60-6045-27101	Revenue	2020	\$1,166.18
				2019	\$243.04
				2018	\$96.16
				2017	\$105.02
				2016	\$12.09
				2015	\$4.20
				2014	\$0.14
				2013	\$0.95
				2012	\$1.88
				2011	\$2.39
				2010	\$0.29
				2009	\$0.12
				2008	\$0.16
				2007	\$1.25
				2006	\$0.24
				2005	\$0.26
				2004	\$0.11
				1998	\$1.82
				1997	\$1.64
				1996	\$1.52
				1995	\$0.48
		60-6045-27102	Interest Revenue	2020	\$33.30
				2019	\$34.17
				2018	\$23.46
				2017	\$27.75
				2016	\$5.18
				2015	\$2.14
				2014	\$0.06
				2013	\$0.54
				2012	\$1.18
				2011	\$1.67
				2010	\$0.22
				2009	\$0.10
				2008	\$0.15
				2007	\$1.24
				2006	\$0.26
				2005	\$0.30
				2004	\$0.13
				1998	\$2.79
				1997	\$2.82
				1996	\$2.72
				1995	\$0.89
		60-6045-27103	Refund Interest Revenue	2021	(\$24.43)
				Fund Total:	\$1,756.58



#### Fund Revenue Distribution For Period

From 08-01-2021 To 08-31-2021

District Fund Description **Period Revenue** Account Year **District Total:** \$1,756.58 Totals by Year: 2021 (\$24.43)2020 \$1,199.48 2019 \$277.21 2018 \$119.62 2017 \$132.77 2016 \$17.27 2015 \$6.34 2014 \$0.20 2013 \$1.49 2012 \$3.06 2011 \$4.06 2010 \$0.51 2009 \$0.22 2008 \$0.31

2007

2006

2005

2004

1998

1997

1996

1995

\$2.49

\$0.50

\$0.56

\$0.24

\$4.61

\$4.46

\$4.24

\$1.37



### Fund Revenue Distribution For Period

District	Fund	Account	Description	Year	Period Revenue
MONROE	E RURAI	L FIRE PROTECTION DISTRICT 5J			
	60-6046	6 MONROE RFPD			
		60-6046-27101	Revenue	2020	\$41.95
				2019	\$9.15
				2018	\$3.78
				2017	\$5.08
				2016	\$0.59
				2015	\$0.21
				2013	\$0.05
				2012	\$0.10
				2011	\$0.12
				2010	\$0.01
				2009	\$0.01
				2008	\$0.01
				2007	\$0.05
				2006	\$0.01
				2005	\$0.01
				1998	\$0.14
				1997	\$0.12
				1996	\$0.06
				1995	\$0.03
		60-6046-27102	Interest Revenue	2020	\$1.20
				2019	\$1.29
				2018	\$0.92
				2017	\$1.33
				2016	\$0.25
				2015	\$0.10
				2013	\$0.03
				2012	\$0.05
				2011	\$0.08
				2010	\$0.01
				2009	\$0.01
				2007	\$0.05
				2006	\$0.01
				2005	\$0.01
				1998	\$0.21
				1997	\$0.21
				1996	\$0.10
				1995	\$0.06
		60-6046-27103	Refund Interest Revenue	2021	(\$0.95)
				Fund Total:	\$66.45



#### Fund Revenue Distribution For Period

From 08-01-2021 To 08-31-2021

District	Fund	Account	Description	Year	Period Revenue
				District Total:	\$66.45
				Totals by Year: 2021	(\$0.95)
				2020	\$43.15
				2019	\$10.44
				2018	\$4.70
				2017	\$6.41
				2016	\$0.84
				2015	\$0.31
				2013	\$0.08
				2012	\$0.15
				2011	\$0.20
				2010	\$0.02
				2009	\$0.02
				2008	\$0.01
				2007	\$0.10
				2006	\$0.02
				2005	\$0.02
				1998	\$0.35

1997

1996

1995

\$0.33

\$0.16

\$0.09



### LANE COUNTY

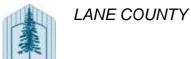
### Fund Revenue Distribution For Period

District Fund	Account	Description	Year	Period Revenue
OREGON DEPT.	OF FORESTRY			
55-0000	OREGON DEPT. OF FORESTRY			
	55-0000-27101	Revenue	2020	\$411.66
			2019	\$83.82
			2018	\$34.98
			2017	\$36.97
			2016	\$4.37
			2015	\$1.53
			2014	\$0.05
			2013	\$0.41
			2012	\$0.80
			2011	\$0.98
			2010	\$0.12
			2009	\$0.05
			2009	\$0.06
				\$0.41
			2007	
			2006	\$0.08
			2005	\$0.08
			2004	\$0.03
			1998	\$5.60
			1997	\$5.16
			1996	\$3.68
			1995	\$1.63
	55-0000-27102	Interest Revenue	2020	\$11.75
			2019	\$11.80
			2018	\$8.55
			2017	\$9.76
			2016	\$1.87
			2015	\$0.76
			2014	\$0.03
			2013	\$0.23
			2012	\$0.51
			2011	\$0.68
			2010	\$0.08
			2009	\$0.04
			2008	\$0.06
			2007	\$0.42
			2006	\$0.09
			2005	\$0.10
			2004	\$0.04
			1998	\$8.56
			1997	\$8.89
			1996	\$6.57
			1995	\$3.02
	55-0000-27103	Refund Interest Revenue	2021	(\$8.64)
			Fund Total:	\$657.64
55-0001	OREGON DEPT. OF FORESTRY		Fully Toldi.	φ037.04
22 200	55-0001-27101	Revenue	2020	\$479.06
	00 0001-27 101	Revenue	2019	\$102.60
			2019	\$42.26
			2017	\$38.19
			2016	\$4.57
			2015	\$1.63



#### Fund Revenue Distribution For Period

District	Fund	Account	Description	Year	Period Revenue
		55-0001-27101	Revenue	2014	\$0.06
				2013	\$0.41
				2012	\$0.81
				2011	\$1.05
				2010	\$0.12
				2009	\$0.05
				2008	\$0.10
				2007	\$0.39
				2006	\$0.08
				2005	\$0.08
				2004	\$0.04
		55-0001-27102	Interest Revenue	2020	\$13.68
				2019	\$14.42
				2018	\$10.32
				2017	\$10.08
				2016	\$1.97
				2015	\$0.81
				2014	\$0.03
				2013	\$0.23
				2012	\$0.51
				2011	\$0.74
				2010	\$0.09
				2009	\$0.05
				2008	\$0.08
				2007	\$0.39
				2006	\$0.08
				2005	\$0.10
		55-0001-27103	Refund Interest Revenue	2004 2021	\$0.04 (\$10.50)
		33 0001 27 103	returna interest revenue	Fund Total:	\$714.62
	55-000	2 OREGON DEPT. OF FORESTRY		Fullu Total.	φ7 14.0 <u>2</u>
		55-0002-27101	Revenue	2020	\$675.61
				2019	\$142.69
				2018	\$51.12
				2017	\$76.46
				2016	\$8.78
				2015	\$3.02
				2014	\$0.11
				2013	\$0.75
				2012	\$1.42
				2011	\$1.80
				2010	\$0.21
				2009	\$0.10
				2008	\$0.12
				2007	\$0.78
				2006	\$0.16
				2005	\$0.16
				2004	\$0.07
		55-0002-27102	Interest Revenue	2020	\$19.30
				2019	\$20.06
				2018	\$12.51
				2017	\$20.18
				2016	\$3.75



# Fund Revenue Distribution For Period

District	Fund	Account	Description	Year	Period Revenue
		55-0002-27102	Interest Revenue	2014	\$0.05
				2013	\$0.42
				2012	\$0.88
				2011	\$1.24
				2010	\$0.16
				2009	\$0.08
				2008	\$0.10
				2007	\$0.77
				2006	\$0.16
				2005	\$0.18
				2004	\$0.08
		55-0002-27103	Refund Interest Revenue	2021	(\$13.70)
				Fund Total:	\$1,031.12
	55-0003				
		55-0003-27101	Revenue	2020	\$871.98
				2019	\$185.77
				2018	\$67.76
				2017	\$94.05
				2016	\$11.26
				2015	\$3.87
				2014	\$0.13
				2013	\$0.92
				2012	\$1.86
				2011	\$2.39
				2010	\$0.30
				2009	\$0.13
				2008	\$0.21
				2007	\$0.87
				2006	\$0.18
				2005	\$0.19
				2004	\$0.07
		55-0003-27102	Interest Revenue	2020	\$24.91
				2019	\$26.13
				2018	\$16.52
				2017	\$24.84
				2016	\$4.83
				2015	\$1.98
				2014	\$0.06
				2013	\$0.52
				2012	\$1.16
				2011	\$1.67
				2010	\$0.23
				2009	\$0.11
				2008	\$0.16
				2007	\$0.87
				2006	\$0.18
				2005	\$0.21
				2004	\$0.09
		55-0003-27103	Refund Interest Revenue	2021	(\$17.96)
				Fund Total:	\$1,328.45



#### LANE COUNTY

#### Fund Revenue Distribution For Period

From 08-01-2021 To 08-31-2021

District Fund Description **Period Revenue** Account Year **District Total:** \$3,731.83 Totals by Year: 2021 (\$50.80)2020 \$2,507.95 2019 \$587.29 2018 \$244.02 2017 \$310.53 2016 \$41.40 2015 \$15.14 2014 \$0.52 2013 \$3.89 2012 \$7.95 2011 \$10.55 2010 \$1.31 2009 \$0.61 2008 \$0.89 2007 \$4.90 2006 \$1.01 2005 \$1.10 2004 \$0.46

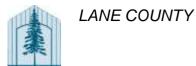
1998

1997

1996 1995 \$14.16

\$14.05 \$10.25

\$4.65



#### Fund Revenue Distribution For Period

District	Fund	Account	Description	Year	Period Revenue
PLEASA	ANT HILL	RURAL FIRE PROTECTION DIST			
	60-6048	B PLEASANT HILL RFPD			
		60-6048-27101	Revenue	2020	\$589.13
				2019	\$121.14
				2018	\$48.25
				2017	\$65.56
				2016	\$7.53
				2015	\$2.62
				2014	\$0.08
				2013	\$0.60
				2012	\$1.18
				2011	\$1.48
				2010	\$0.17
				2009	\$0.07
				2008	\$0.08
				2007	\$0.61
				2006	\$0.11
				2005	\$0.12
				2004	\$0.05
				1998	\$1.19
				1997	\$1.08
				1996	\$0.91
				1995	\$0.39
		60-6048-27102	Interest Revenue	2020	\$16.80
				2019	\$17.07
				2018	\$11.75
				2017	\$17.32
				2016	\$3.23
				2015	\$1.32
				2014	\$0.04
				2013	\$0.34
				2012	\$0.73
				2011	\$1.03
				2010	\$0.13
				2009	\$0.06
				2008	\$0.07
				2007	\$0.60
				2006	\$0.12
				2005	\$0.14
				2004	\$0.06
				1998	\$1.82
				1997	\$1.86
				1996	\$1.62
				1995	\$0.72
		60-6048-27103	Refund Interest Revenue	2021	(\$12.23)
				Fund Total:	\$906.95



#### Fund Revenue Distribution For Period

From 08-01-2021 To 08-31-2021

Totals by Year: 2021 (\$12.23 2020 \$605.93 2019 \$138.21 2018 \$60.00 2017 \$82.88 2016 \$10.76 2015 \$3.94 2014 \$0.12 2013 \$0.94 2012 \$1.91 2011 \$2.51 2010 \$0.30 2009 \$0.13 2009 \$0.13 2008 \$0.15 2007 \$1.21 2006 \$0.23 2006 \$0.23 2006 \$0.23 2006 \$0.23	istrict	Fund	Account	Description		Year	Period Revenue
2020 \$605.93 2019 \$138.21 2018 \$60.00 2017 \$82.88 2016 \$10.76 2015 \$3.94 2014 \$0.12 2013 \$0.94 2012 \$1.91 2011 \$2.51 2010 \$0.30 2009 \$0.13 2009 \$0.13 2008 \$0.15 2007 \$1.21 2006 \$0.23 2005 \$0.26					Distric	t Total:	\$906.95
2019 \$138.21 2018 \$60.00 2017 \$82.88 2016 \$10.76 2015 \$3.94 2014 \$0.12 2013 \$0.94 2012 \$1.91 2011 \$2.51 2010 \$0.30 2009 \$0.13 2008 \$0.15 2007 \$1.21 2006 \$0.23 2005 \$0.26					Totals by Year:	2021	(\$12.23)
2018 \$60.00 2017 \$82.88 2016 \$10.76 2015 \$3.94 2014 \$0.12 2013 \$0.94 2012 \$1.91 2011 \$2.51 2010 \$0.30 2009 \$0.13 2008 \$0.15 2007 \$1.21 2006 \$0.23 2005 \$0.26						2020	\$605.93
2017 \$82.88 2016 \$10.76 2015 \$3.94 2014 \$0.12 2013 \$0.94 2012 \$1.91 2011 \$2.51 2010 \$0.30 2009 \$0.13 2008 \$0.15 2007 \$1.21 2006 \$0.23 2005 \$0.26						2019	\$138.21
2016 \$10.76 2015 \$3.94 2014 \$0.12 2013 \$0.94 2012 \$1.91 2011 \$2.51 2010 \$0.30 2009 \$0.13 2008 \$0.15 2007 \$1.21 2006 \$0.23 2005 \$0.26						2018	\$60.00
2015 \$3.94 2014 \$0.12 2013 \$0.94 2012 \$1.91 2011 \$2.51 2010 \$0.30 2009 \$0.13 2008 \$0.15 2007 \$1.21 2006 \$0.23 2005 \$0.26						2017	\$82.88
2014 \$0.12 2013 \$0.94 2012 \$1.91 2011 \$2.51 2010 \$0.30 2009 \$0.13 2008 \$0.15 2007 \$1.21 2006 \$0.23 2005 \$0.26						2016	\$10.76
2013 \$0.94 2012 \$1.91 2011 \$2.51 2010 \$0.30 2009 \$0.13 2008 \$0.15 2007 \$1.21 2006 \$0.23 2005 \$0.26						2015	\$3.94
2012 \$1.91 2011 \$2.51 2010 \$0.30 2009 \$0.13 2008 \$0.15 2007 \$1.21 2006 \$0.23 2005 \$0.26						2014	\$0.12
2011 \$2.51 2010 \$0.30 2009 \$0.13 2008 \$0.15 2007 \$1.21 2006 \$0.23 2005 \$0.26 2004 \$0.11						2013	\$0.94
2010 \$0.30 2009 \$0.13 2008 \$0.15 2007 \$1.21 2006 \$0.23 2005 \$0.26 2004 \$0.11						2012	\$1.91
2009 \$0.13 2008 \$0.15 2007 \$1.21 2006 \$0.23 2005 \$0.26 2004 \$0.11						2011	\$2.51
2008 \$0.15 2007 \$1.21 2006 \$0.23 2005 \$0.26 2004 \$0.11						2010	\$0.30
2007 \$1.21 2006 \$0.23 2005 \$0.26 2004 \$0.11						2009	\$0.13
2006 \$0.23 2005 \$0.26 2004 \$0.11						2008	\$0.15
2005 \$0.26 2004 \$0.11						2007	\$1.21
2004 \$0.11						2006	\$0.23
2004 \$0.11						2005	\$0.26
						2004	\$0.11
						1998	\$3.01

1998 1997

1996

1995

\$2.94

\$2.53

\$1.11



# Fund Revenue Distribution For Period

District	Fund	Account	Description	Year	Period Revenue
SANTA CI	LARA R	URAL FIRE PROTECTION DIST			
	60-6052	SANTA CLARA RFPD			
		60-6052-27101	Revenue	2020	\$1,543.11
				2019	\$322.28
				2018	\$128.85
				2017	\$171.95
				2016	\$20.10
				2015	\$7.04
				2014	\$0.17
				2013	\$1.81
				2012	\$3.52
				2011	\$4.52
				2010	\$0.55
				2009	\$0.22
				2008	\$0.16
				2007	\$1.23
				2006	\$0.24
				2005	\$0.26
				2004	\$0.11
				1998	\$2.78
				1997	\$2.55
				1996	\$2.16
				1995	\$0.93
		60-6052-27102	Interest Revenue	2020	\$44.04
				2019	\$45.30
				2018	\$31.44
				2017	\$45.38
				2016	\$8.59
				2015	\$3.53
				2014	\$0.08
				2013	\$1.03
				2012	\$2.22
				2011	\$3.16
				2010	\$0.42
				2009	\$0.19
				2008	\$0.15
				2007	\$1.21
				2006	\$0.25
				2005	\$0.29
				2004	\$0.13
				1998	\$4.26
				1997	\$4.39
				1996	\$3.86
		60 6052 27402	Refund Interest Davissus	1995	\$1.73
		60-6052-27103	Refund Interest Revenue	2021	(\$32.55)
				Fund Total:	\$2,383.64



#### LANE COUNTY

#### Fund Revenue Distribution For Period

From 08-01-2021 To 08-31-2021

District Fund Description **Period Revenue** Account Year **District Total:** \$2,383.64 Totals by Year: 2021 (\$32.55)2020 \$1,587.15 2019 \$367.58 2018 \$160.29 2017 \$217.33 2016 \$28.69 2015 \$10.57 2014 \$0.25 2013 \$2.84 2012 \$5.74 2011 \$7.68 2010 \$0.97 2009 \$0.41 2008 \$0.31 2007 \$2.44 2006 \$0.49 2005 \$0.55 2004 \$0.24

1998

1997

1996

1995

\$7.04

\$6.94

\$6.02

\$2.66



### Fund Revenue Distribution For Period

District	Fund	Account	Description	Year	Period Revenue
SIUSLA	W VALLE	EY FIRE & RESCUE			
	60-6056	S SIUSLAW VALLEY FIRE & RESCUE			
		60-6056-27101	Revenue	2020	\$3,920.58
				2019	\$815.19
				2018	\$239.07
				2017	\$315.29
				2016	\$36.79
				2015	\$12.92
				2014	\$0.42
				2013	\$2.49
				2012	\$4.65
				2011	\$5.95
				2010	\$0.57
				2009	\$0.24
				2008	\$0.27
				2007	\$2.04
				2006	\$0.38
				2005	\$0.39
				2004	\$0.16
				1998	\$3.70
				1997	\$3.50
				1996	\$2.52
				1995	\$0.47
		60-6056-27102	Interest Revenue	2020	\$111.91
				2019	\$114.58
				2018	\$58.34
				2017	\$83.19
				2016	\$15.72
				2015	\$6.54
				2014	\$0.20
				2013	\$1.42
				2012	\$2.92
				2011	\$4.15
				2010	\$0.45
				2009	\$0.20
				2008	\$0.25
				2007	\$2.01
				2006	\$0.41
				2005	\$0.45
				2004	\$0.20
				1998	\$5.66
				1997	\$6.02
				1996	\$4.50
				1995	\$0.88
		60-6056-27103	Refund Interest Revenue	2021	(\$72.09)
				Fund Total:	\$5,715.50



#### LANE COUNTY

#### Fund Revenue Distribution For Period

From 08-01-2021 To 08-31-2021

District Fund Description **Period Revenue** Account Year **District Total:** \$5,715.50 Totals by Year: 2021 (\$72.09)2020 \$4,032.49 2019 \$929.77 2018 \$297.41 2017 \$398.48 2016 \$52.51 2015 \$19.46 2014 \$0.62 2013 \$3.91 2012 \$7.57 2011 \$10.10 2010 \$1.02 2009 \$0.44 2008 \$0.52 2007 \$4.05 2006 \$0.79 2005 \$0.84 2004 \$0.36 1998

\$9.36

\$9.52

\$7.02

\$1.35

1997

1996

1995



#### Fund Revenue Distribution For Period

District	Fund	Account	Description	Year	Period Revenue
SOUTH	LANE CO	DUNTY FIRE & RESCUE			
	60-606	SOUTH LANE COUNTY FIRE & RES	CUE		
		60-6065-27101	Revenue	2020	\$5,289.83
				2019	\$1,094.98
				2018	\$440.79
				2017	\$587.73
				2016	\$68.05
				2015	\$19.71
				2014	\$0.65
				2013	\$4.46
				2012	\$6.21
				2011	\$7.90
				2010	\$0.95
				2009	\$0.40
				2008	\$0.43
				2007	\$3.26
				2006	\$0.61
				2005	\$0.64
				2004	\$0.27
		60-6065-27102	Interest Revenue	2020	\$151.04
				2019	\$153.90
				2018	\$107.57
				2017	\$155.15
				2016	\$29.10
				2015	\$9.94
				2014	\$0.31
				2013	\$2.54
				2012	\$3.90
				2011	\$5.53
				2010	\$0.74
				2009	\$0.34
				2008	\$0.40
				2007	\$3.24
				2006	\$0.66
				2005	\$0.73
				2004	\$0.32
		60-6065-27103	Refund Interest Revenue	2021	(\$110.99)
				Fund Total:	\$8,041.29



#### Fund Revenue Distribution For Period

From 08-01-2021 To 08-31-2021

District Fund Description Year **Period Revenue** Account **District Total:** \$8,041.29 Totals by Year: 2021 (\$110.99) 2020 \$5,440.87 2019 \$1,248.88 2018 \$548.36 2017 \$742.88 2016 \$97.15 2015 \$29.65 2014 \$0.96 2013 \$7.00 2012 \$10.11 2011 \$13.43 2010 \$1.69 2009 \$0.74 2008 \$0.83 2007 \$6.50

2006

2005

2004

\$1.27

\$1.37

\$0.59



### Fund Revenue Distribution For Period

District	Fund	Account	Description	Year	Period Revenue
SOUTH	ERN LAN	E COUNTY FIRE PROTECTION DIS			
	60-6064	SOUTHERN LANE COUNTY FIRE F	ROTECTION DISTRICT		
		60-6064-27101	Revenue	1998	\$2.22
				1997	\$2.01
				1996	\$1.73
				1995	\$0.74
		60-6064-27102	Interest Revenue	1998	\$3.40
				1997	\$3.46
				1996	\$3.10
				1995	\$1.37
				Fund Total:	\$18.03
				District Total:	\$18.03
				Totals by Year: 1998	\$5.62
				1997	\$5.47
				1996	\$4.83
				1995	\$2.11



### Fund Revenue Distribution For Period From 08-01-2021 To 08-31-2021

District	Fund	Account	Description	Year	Period Revenue
SWISSE	OME DE	ADWOOD RURAL FIRE PROTECTION			
	60-6068	SWISSHOME DEADWOOD RFPD			
		60-6068-27101	Revenue	2020	\$111.63
				2019	\$23.30
				2018	\$7.22
				2017	\$9.73
				2016	\$1.14
				2015	\$0.38
				2014	\$0.01
				2013	\$0.09
				2012	\$0.19
				2011	\$0.23
				2010	\$0.03
				2009	\$0.01
				2008	\$0.01
				2007	\$0.11
				2006	\$0.02
				2005	\$0.02
				1998	\$0.22
				1997	\$0.20
				1996	\$0.16
				1995	\$0.06
		60-6068-27102	Interest Revenue	2020	\$3.18
				2019	\$3.28
				2018	\$1.76
				2017	\$2.57
				2016	\$0.48
				2015	\$0.20
				2013	\$0.05
				2012	\$0.12
				2011	\$0.16
				2010	\$0.03
				2009	\$0.01
				2008	\$0.01
				2007	\$0.11
				2006	\$0.02
				2005	\$0.03
				2004	\$0.02
				1998	\$0.33 \$0.34
				1997	\$0.34
				1996	\$0.29
		60 6069 27102	Refund Interest Revenue	1995	\$0.12
		60-6068-27103	Refund Interest Revenue	2021	(\$2.12)
				Fund Total:	\$165.75



#### LANE COUNTY

#### Fund Revenue Distribution For Period

From 08-01-2021 To 08-31-2021

District Fund Description Year **Period Revenue** Account **District Total:** \$165.75 Totals by Year: 2021 (\$2.12)2020 \$114.81 2019 \$26.58 2018 \$8.98 2017 \$12.30 2016 \$1.62 2015 \$0.58 2014 \$0.01 2013 \$0.14 2012 \$0.31 2011 \$0.39 2010 \$0.06 2009 \$0.02 2008 \$0.02 2007 \$0.22 2006 \$0.04 2005 \$0.05 2004 \$0.02

1998

1997

1996

1995

\$0.55

\$0.54

\$0.45

\$0.18



### Fund Revenue Distribution For Period

District	Fund	Account	Description	Year	Period Revenue
UPPER I	MCKENZ	IE RURAL FIRE PROTECTION DIS			
	60-607	UPPER MCKENZIE RFPD			
		60-6075-27101	Revenue	2020	\$358.96
				2019	\$72.69
				2018	\$28.86
				2017	\$39.39
				2016	\$4.61
			2015	\$1.61	
			2014	\$0.05	
			2013	\$0.37	
				2012	\$0.52
				2011	\$0.66
				2010	\$0.07
				2009	\$0.03
				2008	\$0.03
				2007	\$0.23
				2006	\$0.02
				2005	\$0.04
				2004	\$0.02
				1998	\$0.43
				1997	\$0.38
				1996	\$0.34
				1995	\$0.15
		60-6075-27102	Interest Revenue	2020	\$10.25
				2019	\$10.22
				2018	\$7.02
				2017	\$10.41
				2016	\$1.98
				2015	\$0.79
				2014	\$0.03
				2013	\$0.22
				2012	\$0.32
				2011	\$0.45
				2010	\$0.05
				2009	\$0.02
				2008	\$0.03
				2007	\$0.23
				2006	\$0.03
				2005	\$0.05
				2004	\$0.02
				1998	\$0.65
				1997	\$0.66
				1996	\$0.61
				1995	\$0.28
		60-6075-27103	Refund Interest Revenue	2021	(\$7.33)
				Fund Total:	\$546.45



### LANE COUNTY

#### Fund Revenue Distribution For Period

From 08-01-2021 To 08-31-2021

Totals by Year: 2021   2020   2019	\$546.45 (\$7.33) \$369.21
2020	
	\$369.21
2019	+ - O O . = .
	\$82.91
2018	\$35.88
2017	\$49.80
2016	\$6.59
2015	\$2.40
2014	\$0.08
2013	\$0.59
2012	\$0.84
2011	\$1.11
2010	\$0.12
2009	\$0.05
2008	\$0.06
2007	\$0.46
2006	\$0.05
2005	\$0.09
2004	\$0.04
1998	\$1.08

1997

1996

1995

\$1.04

\$0.95

\$0.43



### Fund Revenue Distribution For Period

District	Fund	Account	Description	Year	Period Revenue
WILLAK	ENZIE R	URAL FIRE PROTECTION DIST			
	60-6080	WILLAKENZIE RFPD			
		60-6080-27101	Revenue	2020	\$842.52
				2019	\$175.73
				2018	\$70.17
				2017	\$93.43
				2016	\$10.86
				2015	\$3.83
				2014	\$0.13
				2013	\$0.94
				2012	\$1.88
				2011	\$2.38
				2010	\$0.29
				2009	\$0.13
				2008	\$0.13
				2007	\$1.02
				2006	\$0.20
				2005	\$0.21
				2004	\$0.09
				1998	\$2.37
				1997	\$2.08
				1996	\$1.50
				1995	\$0.54
		60-6080-27102	Interest Revenue	2020	\$24.06
				2019	\$24.69
				2018	\$17.09
				2017	\$24.67
				2016	\$4.65
				2015	\$1.95
				2014	\$0.06
				2013	\$0.53
				2012	\$1.17
				2011	\$1.67
				2010	\$0.22
				2009	\$0.10
				2008	\$0.12
				2007	\$1.00
				2006	\$0.21
				2005	\$0.24
				2004	\$0.11
				1998	\$3.63
				1997	\$3.58
				1996	\$2.68
			57.11.	1995	\$0.99
		60-6080-27103	Refund Interest Revenue	2021	(\$17.73)
				Fund Total:	\$1,306.12



#### Fund Revenue Distribution For Period

From 08-01-2021 To 08-31-2021

District Fund Description Year **Period Revenue** Account **District Total:** \$1,306.12 Totals by Year: 2021 (\$17.73)2020 \$866.58 2019 \$200.42 2018 \$87.26 2017 \$118.10 2016 \$15.51 2015 \$5.78 2014 \$0.19 2013 \$1.47 2012 \$3.05 2011 \$4.05 2010 \$0.51 2009 \$0.23 2008 \$0.25 2007 \$2.02 2006 \$0.41 2005 \$0.45 2004 \$0.20 1998 \$6.00

1997

1996

1995

\$5.66

\$4.18

\$1.53



## Fund Revenue Distribution For Period

District	Fund	Account	Description	Year	Period Revenue
ZUMWA	LT RURA	AL FIRE PROTECTION DISTRICT			
	60-6084	ZUMWALT RFPD			
		60-6084-27101	Revenue	2020	\$460.29
				2019	\$96.32
				2018	\$39.43
				2017	\$52.09
				2016	\$6.25
				2015	\$2.10
				2014	\$0.06
				2013	\$0.46
				2012	\$0.90
				2011	\$1.15
				2010	\$0.13
				2009	\$0.06
				2008	\$0.06
				2007	\$0.50
				2006	\$0.10
				2005	\$0.10
				2004	\$0.04
				1998	\$1.08
				1997	\$0.93
				1996	\$0.58
				1995	\$0.36
		60-6084-27102	Interest Revenue	2020	\$13.15
				2019	\$13.53
				2018	\$9.59
				2017	\$13.72
				2016	\$2.66
				2015	\$1.05
				2014	\$0.03
				2013	\$0.26
				2012	\$0.57
				2011	\$0.81
				2010	\$0.11
				2009	\$0.05
				2008	\$0.06
				2007	\$0.50
				2006	\$0.11
				2005	\$0.12
				2004	\$0.05
				1998	\$1.65
				1997	\$1.61
				1996	\$1.03
				1995	\$0.66
		60-6084-27103	Refund Interest Revenue	2021	(\$9.83)
				Fund Total:	\$714.48



#### Fund Revenue Distribution For Period

From 08-01-2021 To 08-31-2021

District Fund Description Year **Period Revenue** Account **District Total:** \$714.48 Totals by Year: 2021 (\$9.83)2020 \$473.44 2019 \$109.85 2018 \$49.02 2017 \$65.81 2016 \$8.91 2015 \$3.15 2014 \$0.09 2013 \$0.72 2012 \$1.47 2011 \$1.96 2010 \$0.24 2009 \$0.11 2008 \$0.12 2007 \$1.00 2006 \$0.21 2005 \$0.22 2004 \$0.09

1998

1997

1996


1995

\$2.73

\$2.54

\$1.61

\$1.02



#### Fund Revenue Distribution For Period

District	Fund	Account	Description	Year	Period Revenue
FERN R	IDGE LIE	BRARY DISTRICT			
	69-692	FERN RIDGE LIBRARY DISTRICT			
		69-6925-27101	Revenue	2020	\$1,014.48
				2019	\$209.75
				2018	\$83.17
				2017	\$110.95
				2016	\$10.98
				2015	\$3.76
			2014	\$0.13	
				2013	\$0.82
				2012	\$1.66
				2011	\$2.18
				2010	\$0.27
				2009	\$0.12
				2008	\$0.12
				2007	\$0.91
				2006	\$0.17
				2005	\$0.18
				2004	\$0.04
				1998	\$0.93
				1997	\$0.83
				1996	\$0.69
				1995	\$0.27
		69-6925-27102	Interest Revenue	2020	\$28.99
				2019	\$29.48
				2018	\$20.29
				2017	\$29.29
				2016	\$4.69
				2015	\$1.92
				2014	\$0.06
				2013	\$0.46
				2012	\$1.03
				2011	\$1.53
				2010	\$0.21
				2009	\$0.09
				2008	\$0.11
				2007	\$0.90
				2006	\$0.18
				2005	\$0.20
				2004	\$0.05
				1998	\$1.41
				1997	\$1.43
				1996	\$1.24
				1995	\$0.50
		69-6925-27103	Refund Interest Revenue	2021	(\$21.11)
				Fund Total:	\$1,545.36



#### Fund Revenue Distribution For Period

From 08-01-2021 To 08-31-2021

District Fund Description **Period Revenue** Account Year **District Total:** \$1,545.36 Totals by Year: 2021 (\$21.11) 2020 \$1,043.47 2019 \$239.23 2018 \$103.46 2017 \$140.24 2016 \$15.67 2015 \$5.68 2014 \$0.19 2013 \$1.28 2012 \$2.69 2011 \$3.71 2010 \$0.48 2009 \$0.21 2008 \$0.23 2007 \$1.81 2006 \$0.35 2005 \$0.38 2004 \$0.09 1998 \$2.34

1997

1996

1995

\$2.26

\$1.93

\$0.77



### Fund Revenue Distribution For Period

District	Fund	Account	Description	Year	Period Revenue
LANE LI	BRARY	DISTRICT			
	69-695	0 LANE LIBRARY DISTRICT			
		69-6950-27101	Revenue	2020	\$626.99
				2019	\$130.70
				2018	\$51.85
				2017	\$67.91
				2016	\$7.89
				2015	\$2.74
				2014	\$0.09
				2013	\$0.63
				2012	\$1.25
				2011	\$1.56
				2010	\$0.18
				2009	\$0.07
				2008	\$0.08
				2007	\$0.61
				2006	\$0.11
				2005	\$0.12
		69-6950-27102	Interest Revenue	2020	\$17.90
				2019	\$18.38
				2018	\$12.68
				2017	\$17.91
				2016	\$3.36
				2015	\$1.37
				2014	\$0.04
				2013	\$0.36
				2012	\$0.77
				2011	\$1.08
				2010	\$0.15
				2009	\$0.07
				2008	\$0.07
				2007	\$0.61
				2006	\$0.12
				2005	\$0.14
		69-6950-27103	Refund Interest Revenue	2021	(\$13.16)
				Fund Total:	\$954.63



### LANE COUNTY

#### Fund Revenue Distribution For Period

From 08-01-2021 To 08-31-2021

District	Fund	Account	Description	Year	Period Revenue
				District Total:	\$954.63
				Totals by Year: 2021	(\$13.16)
				2020	\$644.89
				2019	\$149.08
				2018	\$64.53
				2017	\$85.82
				2016	\$11.25
				2015	\$4.11
				2014	\$0.13
				2013	\$0.99
				2012	\$2.02
				2011	\$2.64
				2010	\$0.33
				2009	\$0.14
				2008	\$0.15
				2007	\$1.22

\$0.23

\$0.26

2006 2005



### Fund Revenue Distribution For Period

District	Fund	Account	Description	Year	Period Revenue
SIUSLA		IC LIBRARY DISTRICT			
	69-697	5 SIUSLAW PUBLIC LIBRARY DISTRI	СТ		
		69-6975-27101	Revenue	2020	\$1,452.13
				2019	\$302.37
				2018	\$119.65
				2017	\$159.18
				2016	\$18.53
				2015	\$6.51
				2014	\$0.22
				2013	\$1.53
				2012	\$3.02
				2011	\$3.88
				2010	\$0.48
				2009	\$0.19
				2008	\$0.24
				2007	\$1.85
				2006	\$0.35
				2005	\$0.36
				2004	\$0.15
				1998	\$3.67
				1997	\$3.24
				1996	\$2.38
				1995	\$1.09
		69-6975-27102	Interest Revenue	2020	\$41.44
				2019	\$42.49
				2018	\$29.20
				2017	\$41.99
				2016	\$7.92
				2015	\$3.28
				2014	\$0.11
				2013	\$0.88
				2012	\$1.90
				2011	\$2.72
				2010	\$0.37
				2009	\$0.17
				2008	\$0.22
				2007	\$1.83
				2006	\$0.38
				2005	\$0.42
				2004	\$0.18
				1998	\$5.60
				1997	\$5.59
				1996	\$4.25
				1995	\$2.01
		69-6975-27103	Refund Interest Revenue	2021	(\$30.40)
				Fund Total:	\$2,243.57



#### Fund Revenue Distribution For Period

From 08-01-2021 To 08-31-2021

 District
 Fund
 Account
 Description
 Year
 Period Revenue

 District Total:
 \$2,243.57

 Totals by Year:
 2021 (\$30.40)

 2020 \$1,493.57

District Total	al: \$2,243.57
Totals by Year: 202	1 (\$30.40)
202	0 \$1,493.57
201	9 \$344.86
201	8 \$148.85
201	7 \$201.17
201	6 \$26.45
201	5 \$9.79
201	4 \$0.33
201	3 \$2.41
201	2 \$4.92
201	1 \$6.60
201	0 \$0.85
200	9 \$0.36
200	8 \$0.46
200	7 \$3.68
200	6 \$0.73
200	5 \$0.78
200	4 \$0.33
199	8 \$9.27
199	7 \$8.83
199	6 \$6.63
199	5 \$3.10



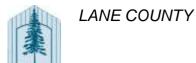
#### Fund Revenue Distribution For Period

District Fund	Account	Description	Year	Period Revenue
DO NOT USE - S	SEE PARRPRD			
70-701	1 RIVER ROAD PARK & I	REC - GAP BOND		
	70-7011-27101	Revenue	1998	\$0.18
	70-7011-27102	Interest Revenue	1998	\$0.28
			Fund Total:	\$0.46
			District Total:	\$0.46
			Totals by Year: 1998	\$0.46



#### Fund Revenue Distribution For Period

District	Fund	Account	Description	Year	Period Revenue
DO NOT	USE - S	EE PAWPRD			_
	70-7021	WILLAMALANE PARK & RECREATION	N DIST - GAP BONDS		
		70-7021-27101	Revenue	1998	\$0.67
		70-7021-27102	Interest Revenue	1998	\$1.02
				Fund Total:	\$1.69
				District Total:	\$1.69
				Totals by Year: 1998	\$1.69



### Fund Revenue Distribution For Period

District	Fund	Account	Description	Year	Period Revenue
RIVER F		RK & RECREATION DISTRICT			
	70-7010	0 RIVER ROAD PARK & RE	CREATION DISTRICT		
		70-7010-27101	Revenue	2020	\$2,811.69
				2019	\$586.20
				2018	\$235.53
				2017	\$312.03
				2016	\$36.53
				2015	\$12.85
				2014	\$0.46
				2013	\$3.31
				2012	\$6.49
				2011	\$8.24
				2010	\$1.00
				2009	\$0.41
				2008	\$0.40
				2007	\$3.13
				2006	\$0.61
				2005	\$0.66
				2004	\$0.29
				1998	\$7.32
				1997	\$6.93
				1996	\$6.08
				1995	\$2.15
		70-7010-27102	Interest Revenue	2020	\$80.27
				2019	\$82.39
				2018	\$57.49
				2017	\$82.37
				2016	\$15.63
				2015	\$6.49
				2014	\$0.23
				2013	\$1.87
				2012	\$4.07
				2011	\$5.75
				2010	\$0.77
				2009	\$0.35
				2008	\$0.37
				2007	\$3.12
				2006	\$0.65
				2005	\$0.75
				2004	\$0.35
				1998	\$11.20
				1997	\$11.94
				1996	\$10.86
				1995	\$3.97
		70-7010-27103	Refund Interest Revenue	2021	(\$59.33)
				Fund Total:	\$4,363.87



### LANE COUNTY

#### Fund Revenue Distribution For Period

From 08-01-2021 To 08-31-2021

istrict	Fund	Account	Description	Year	Period Revenue
			District	Total:	\$4,363.87
			Totals by Year:	2021	(\$59.33)
				2020	\$2,891.96
				2019	\$668.59
				2018	\$293.02
				2017	\$394.40
				2016	\$52.16
				2015	\$19.34
				2014	\$0.69
				2013	\$5.18
				2012	\$10.56
				2011	\$13.99
				2010	\$1.77
				2009	\$0.76
				2008	\$0.77
				2007	\$6.25
				2006	\$1.26
				2005	\$1.41
				2004	\$0.64

\$18.52

\$18.87

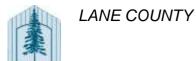
\$16.94

\$6.12

1998 1997

1996

1995



#### Fund Revenue Distribution For Period

District	Fund	Account	Description	Year	Period Revenue
WILLAN	IALANE I	PARK & RECREATION DIST	RICT		
	70-7020	) WILLAMALANE PARK 8	RECREATION DISTRICT		
		70-7020-27101	Revenue	2020	\$16,238.05
				2019	\$3,457.22
				2018	\$1,392.42
				2017	\$1,861.45
				2016	\$219.05
				2015	\$76.62
				2014	\$2.69
				2013	\$18.79
				2012	\$30.65
				2011	\$38.85
				2010	\$4.70
				2009	\$1.97
				2008	\$2.24
				2007	\$17.49
				2006	\$3.32
				2005	\$3.65
				2004	\$1.52
				1998	\$31.64
				1997	\$29.55
				1996	\$24.29
				1995	\$10.63
		70-7020-27102	Interest Revenue	2020	\$463.59
				2019	\$485.89
				2018	\$339.80
				2017	\$491.30
				2016	\$93.65
				2015	\$38.68
				2014	\$1.31
				2013	\$10.69
				2012	\$19.21
				2011	\$27.13
				2010	\$3.58
				2009	\$1.66
				2008	\$2.07
				2007	\$17.32
				2006	\$3.53
				2005	\$4.15
				2004	\$1.85
				1998	\$48.38
				1997	\$50.90
				1996	\$43.39
				1995	\$19.68
		70-7020-27103	Refund Interest Revenue	2021	(\$349.90)
				Fund Total:	\$25,284.65



#### Fund Revenue Distribution For Period

From 08-01-2021 To 08-31-2021

District Fund Description **Period Revenue** Account Year **District Total:** \$25,284.65 Totals by Year: 2021 (\$349.90)2020 \$16,701.64 \$3,943.11 2019 2018 \$1,732.22 2017 \$2,352.75 2016 \$312.70 2015 \$115.30 2014 \$4.00 2013 \$29.48

2012

2011

2010

2009

2008

2007

2006

2005

2004

1998

1997

1996 1995 \$49.86

\$65.98

\$8.28

\$3.63

\$4.31

\$34.81

\$6.85

\$7.80

\$3.37

\$80.02

\$80.45 \$67.68

\$30.31



## Fund Revenue Distribution For Period

District F	Fund	Account	Description	Year	Period Revenue
ALSEA SC	HOOL	DISTRICT 7J			
4	15-4114	ALSEA SCHOOL DISTRICT 7J			
		45-4114-27101	Revenue	2020	\$14.17
				2019	\$2.92
				2018	\$1.17
				2017	\$1.55
				2016	\$0.17
				2015	\$0.06
				2013	\$0.02
				2012	\$0.03
				2011	\$0.04
				2007	\$0.01
				2005	\$0.01
				1998	\$0.03
				1997	\$0.03
				1996	\$0.03
				1995	\$0.01
		45-4114-27102	Interest Revenue	2020	\$0.63
				2019	\$0.63
				2018	\$0.41
				2017	\$0.59
				2016	\$0.08
				2015	\$0.03
				2013	\$0.01
				2012	\$0.03
				2011	\$0.04
				2007	\$0.02
				2006	\$0.01
				2005	\$0.01
				1998	\$0.07
				1997	\$0.07
				1996	\$0.07
				1995	\$0.03
		45-4114-27103	Refund Interest Revenue	2021	(\$0.30)
				Fund Total:	\$22.68



## Fund Revenue Distribution For Period

From 08-01-2021 To 08-31-2021

2020	District	Fund	Account	Description	Ye	ear	Period Revenue
2020					District To	otal:	\$22.68
2019       \$3.55         2018       \$1.58         2017       \$2.14         2016       \$0.25         2015       \$0.09         2013       \$0.03         2012       \$0.06         2011       \$0.08         2007       \$0.03         2006       \$0.01         2005       \$0.02         1998       \$0.10					Totals by Year: 202	)21	(\$0.30)
2018 \$1.58 2017 \$2.14 2016 \$0.25 2015 \$0.09 2013 \$0.03 2012 \$0.06 2011 \$0.08 2007 \$0.03 2006 \$0.01 2005 \$0.02					202	20	\$14.80
2017 \$2.14 2016 \$0.25 2015 \$0.09 2013 \$0.03 2012 \$0.06 2011 \$0.08 2007 \$0.03 2006 \$0.01 2005 \$0.02 1998 \$0.10					201	19	\$3.55
2016 \$0.25 2015 \$0.09 2013 \$0.03 2012 \$0.06 2011 \$0.08 2007 \$0.03 2006 \$0.01 2005 \$0.02 1998 \$0.10					201	)18	\$1.58
2015 \$0.09 2013 \$0.03 2012 \$0.06 2011 \$0.08 2007 \$0.03 2006 \$0.01 2005 \$0.02 1998 \$0.10					201	)17	\$2.14
2013 \$0.03 2012 \$0.06 2011 \$0.08 2007 \$0.03 2006 \$0.01 2005 \$0.02 1998 \$0.10					201	)16	\$0.25
2012 \$0.06 2011 \$0.08 2007 \$0.03 2006 \$0.01 2005 \$0.02 1998 \$0.10					201	)15	\$0.09
2011 \$0.08 2007 \$0.03 2006 \$0.01 2005 \$0.02 1998 \$0.10					201	)13	\$0.03
2007 \$0.03 2006 \$0.01 2005 \$0.02 1998 \$0.10					201	)12	\$0.06
2006 \$0.01 2005 \$0.02 1998 \$0.10					201	)11	\$0.08
2005 \$0.02 1998 \$0.10					200	007	\$0.03
1998 \$0.10					200	006	\$0.01
					200	005	\$0.02
					199	98	\$0.10
					199	97	

1996

1995

\$0.10

\$0.04



## Fund Revenue Distribution For Period

District	Fund	Account	Description	Year	Period Revenue
BETHEL	SCHOO	L DISTRICT 52			
	45-4052	BETHEL SCHOOL DISTRICT 52			
		45-4052-27101	Revenue	2020	\$23,758.03
				2019	\$4,950.89
				2018	\$1,963.61
				2017	\$2,565.26
				2016	\$290.60
				2015	\$136.30
				2014	\$4.53
				2013	\$30.76
				2012	\$61.45
				2011	\$77.98
				2010	\$9.63
				2009	\$4.56
				2008	\$5.01
				2007	\$36.45
				2006	\$6.96
				2005	\$7.23
				2004	\$3.08
				1998	\$72.29
				1997	\$64.60
				1996	\$46.30
				1995	\$18.40
		45-4052-27102	Interest Revenue	2020	\$1,048.45
				2019	\$1,073.27
				2018	\$710.74
				2017	\$1,013.64
				2016	\$157.43
				2015	\$90.10
				2014	\$3.39
				2013	\$27.05
				2012	\$59.54
				2011	\$84.14
				2010	\$11.37
				2009	\$5.95
				2008	\$7.01
				2007	\$55.78
				2006	\$11.43
				2005	\$12.69
				2004	\$5.75
				1998	\$170.90
				1997	\$171.98
				1996	\$127.88
				1995	\$52.63
		45-4052-27103	Refund Interest Revenue	2021	(\$498.16)
				Fund Total:	\$38,516.88
	47-4521	BETHEL SCHOOL DISTRICT 52 BO	ND		
		47-4521-27101	Revenue	2020	\$8,709.31
				2019	\$1,546.56
				2018	\$607.72
				2017	\$819.63
				2016	\$93.85
		47-4521-27102	Interest Revenue	2020	\$384.36



# LANE COUNTY

## Fund Revenue Distribution For Period

From 08-01-2021 To 08-31-2021

CRESCH		F10111 06-01-2021 10 06-31-2021		
District Fund	Account	Description	Year	Period Revenue
	47-4521-27102	Interest Revenue	2019	\$335.28
			2018	\$219.97
			2017	\$323.90
			2016	\$50.88
	47-4521-27103	Refund Interest Revenue	2021	(\$156.67
			Fund Total:	\$12,934.79
			District Total:	\$51,451.67
			Totals by Year: 2021	(\$654.83
			2020	\$33,900.15
			2019	\$7,906.00
			2018	\$3,502.04
			2017	\$4,722.43
			2016	\$592.76
			2015	\$226.40
			2014	\$7.92
			2013	\$57.8°
			2012	\$120.99
			2011	\$162.12
			2010	\$21.00
			2009	\$10.5
			2008	\$12.02
			2007	\$92.23
			2006	\$18.39
			2005	\$19.92
			2004	\$8.83
			1998	\$243.19
			1997	\$236.58
			1996	\$174.18

1995

\$71.03



# Fund Revenue Distribution For Period

District	Fund	Account	Description	Year	Period Revenue
BLACHL	Y SCHO	OL DISTRICT 90			
	45-4090	BLACHLY SCHOOL DISTRICT			
		45-4090-27101	Revenue	2020	\$447.06
				2019	\$93.49
				2018	\$36.51
				2017	\$48.68
				2016	\$5.68
				2015	\$2.00
				2014	\$0.06
				2013	\$0.44
				2012	\$0.90
				2011	\$1.11
				2010	\$0.14
				2009	\$0.06
				2008	\$0.06
				2007	\$0.50
				2006	\$0.09
				2005	\$0.10
				2004	\$0.04
				1998	\$0.88
				1997	\$0.81
				1996	\$0.65
				1995	\$0.30
		45-4090-27102	Interest Revenue	2020	\$19.72
				2019	\$20.31
				2018	\$13.21
				2017	\$19.22
				2016	\$3.06
				2015	\$1.32
				2014	\$0.05
				2013	\$0.39
				2012	\$0.87
				2011	\$1.21
				2010	\$0.16
				2009	\$0.08
				2008	\$0.09
				2007	\$0.76
				2006	\$0.16
				2005	\$0.18
				2004	\$0.08
				1998	\$2.10
				1997	\$2.16
				1996	\$1.80
				1995	\$0.85
		45-4090-27103	Refund Interest Revenue	2021	(\$9.34)
				Fund Total:	\$718.00



#### Fund Revenue Distribution For Period

From 08-01-2021 To 08-31-2021

District Fund Description Year **Period Revenue** Account **District Total:** \$718.00 Totals by Year: 2021 (\$9.34)2020 \$466.78 2019 \$113.80 2018 \$49.72 2017 \$67.90 2016 \$8.74 2015 \$3.32 2014 \$0.11 2013 \$0.83 2012 \$1.77 2011 \$2.32 2010 \$0.30 2009 \$0.14 2008 \$0.15 2007 \$1.26 2006 \$0.25 2005 \$0.28 2004 \$0.12 1998 \$2.98

1997

1996

1995

\$2.97

\$2.45

\$1.15



## Fund Revenue Distribution For Period

District	Fund	Account	Description	Year	Period Revenue
CRESW	ELL SCH	OOL DISTRICT 40			
	45-4040	CRESWELL SCHOOL DISTRICT 40			
		45-4040-27101	Revenue	2020	\$6,936.65
				2019	\$1,496.94
				2018	\$614.78
				2017	\$815.39
				2016	\$105.32
				2015	\$36.93
				2014	\$1.26
				2013	\$8.63
				2012	\$17.14
				2011	\$21.97
				2010	\$2.68
				2009	\$1.10
				2008	\$1.23
				2007	\$9.00
				2006	\$1.40
				2005	\$1.45
				2004	\$0.67
				1998	\$8.92
				1997	\$7.89
				1996	\$6.20
				1995	\$2.61
		45-4040-27102	Interest Revenue	2020	\$306.16
				2019	\$324.54
				2018	\$222.55
				2017	\$322.21
				2016	\$57.10
				2015	\$24.42
				2014	\$0.94
				2013	\$7.59
				2012	\$16.61
				2011	\$23.73
				2010	\$3.16
				2009	\$1.43
				2008	\$1.72
				2007	\$13.78
				2006	\$2.30
				2005	\$2.55
				2004	\$1.26
				1998	\$21.08
				1997	\$21.00
				1996	\$17.14
				1995	\$7.47
		45-4040-27103	Refund Interest Revenue	2021	(\$152.77)
				Fund Total:	\$11,344.13



#### Fund Revenue Distribution For Period

From 08-01-2021 To 08-31-2021

District Fund Description **Period Revenue** Account Year **District Total:** \$11,344.13 Totals by Year: 2021 (\$152.77) 2020 \$7,242.81 \$1,821.48 2019 2018 \$837.33 2017 \$1,137.60 2016 \$162.42 2015 \$61.35 2014 \$2.20 2013 \$16.22 2012 \$33.75 2011 \$45.70 2010 \$5.84 2009 \$2.53 2008 \$2.95 2007 \$22.78 2006 \$3.70 2005 \$4.00 2004 \$1.93 1998 \$30.00

1997

1996

1995

\$28.89

\$23.34

\$10.08



45-4066-27103

# Fund Revenue Distribution For Period

From 08-01-2021 To 08-31-2021 District Fund Account Description Year **Period Revenue CROW-APPLEGATE-LORANE SCHOOL DISTRICT 66** 45-4066 CROW-APPLEGATE-LORANE SCHOOL DISTRICT 66 45-4066-27101 Revenue 2020 \$2,572.49 2019 \$523.04 2018 \$207.09 2017 \$264.36 2016 \$26.19 2015 \$8.89 2014 \$0.29 2013 \$1.99 2012 \$3.89 2011 \$5.48 2010 \$0.69 2009 \$0.30 2008 \$0.34 2007 \$2.56 2006 \$0.49 2005 \$0.48 2004 \$0.19 1998 \$4.98 1997 \$4.55 1996 \$3.33 1995 \$1.13 45-4066-27102 Interest Revenue 2020 \$113.52 2019 \$113.41 2018 \$74.96 2017 \$104.45 2016 \$14.20 2015 \$5.86 2014 \$0.21 2013 \$1.74 2012 \$3.77 2011 \$5.91 2010 \$0.81 2009 \$0.39 2008 \$0.48 2007 \$3.91 2006 \$0.80 2005 \$0.83 2004 \$0.37 1998 \$11.77 1997 \$12.11 1996 \$9.18

Refund Interest Revenue

1995

2021

**Fund Total:** 

\$3.24

(\$52.67)

\$4,062.00



## Fund Revenue Distribution For Period

From 08-01-2021 To 08-31-2021

 District
 Fund
 Account
 Description
 Year
 Period Revenue

 District Total:
 \$4,062.00

 Totals by Year:
 2021
 (\$52.67)

 2020
 \$2,686.01

Distric	t Total:	\$4,062.00
Totals by Year:	2021	(\$52.67)
	2020	\$2,686.01
	2019	\$636.45
	2018	\$282.05
	2017	\$368.81
	2016	\$40.39
	2015	\$14.75
	2014	\$0.50
	2013	\$3.73
	2012	\$7.66
	2011	\$11.39
	2010	\$1.50
	2009	\$0.69
	2008	\$0.82
	2007	\$6.47
	2006	\$1.29
	2005	\$1.31
	2004	\$0.56
	1998	\$16.75
	1997	\$16.66
	1996	\$12.51
	1995	\$4.37



## Fund Revenue Distribution For Period

District	Fund	Account	Description	Year	Period Revenue
EUGENI	E SCHOO	DL DISTRICT 4J			
	45-4004	EUGENE SCHOOL DISTRICT 4J			
		45-4004-27101	Revenue	2020	\$182,090.17
				2019	\$37,639.47
				2018	\$13,747.42
				2017	\$17,848.13
				2016	\$2,036.77
				2015	\$709.20
				2014	\$23.43
				2013	\$156.49
				2012	\$287.63
				2011	\$386.33
				2010	\$48.53
				2009	\$21.75
				2008	\$23.18
				2007	\$177.30
				2006	\$34.51
				2005	\$34.81
				2004	\$13.41
				1998	\$256.92
				1997	\$244.65
				1996	\$190.02
				1995	\$82.10
		45-4004-27102	Interest Revenue	2020	\$8,035.71
				2019	\$8,159.69
				2018	\$4,976.00
				2017	\$7,052.38
				2016	\$1,103.75
				2015	\$468.90
				2014	\$17.51
				2013	\$137.67
				2012	\$278.76
				2011	\$416.90
				2010	\$57.35
				2009	\$28.34
				2008	\$32.96
				2007	\$271.31
				2006	\$56.68
				2005	\$61.13
				2004	\$25.03
				1998	\$607.40
				1997	\$651.33
				1996	\$524.85
				1995	\$234.86
		45-4004-27103	Refund Interest Revenue	2021	(\$3,649.91)
				Fund Total:	\$285,600.82



#### Fund Revenue Distribution For Period

From 08-01-2021 To 08-31-2021

District Fund **Period Revenue** Account Description Year **District Total:** \$285,600.82 Totals by Year: 2021 (\$3,649.91) 2020 \$190,125.88 2019 \$45,799.16 2018 \$18,723.42 2017 \$24,900.51 2016 \$3,140.52 2015 \$1,178.10 2014 \$40.94 2013 \$294.16 2012 \$566.39 2011 \$803.23 2010 \$105.88 2009 \$50.09 2008 \$56.14 2007 \$448.61 2006 \$91.19 2005 \$95.94 2004 \$38.44

\$864.32

\$895.98

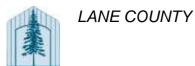
\$714.87

\$316.96

1998 1997

1996

1995



## Fund Revenue Distribution For Period

District	Fund	Account	Description	Year	Period Revenue
FERN R	IDGE SCI	HOOL DISTRICT 28J			_
	45-4028	FERN RIDGE SCHOOL DISTRICT 28J			
		45-4028-27101	Revenue	2020	\$9,287.88
				2019	\$1,972.29
				2018	\$778.69
				2017	\$1,030.04
				2016	\$118.37
				2015	\$41.57
				2014	\$1.37
				2013	\$9.52
				2012	\$18.50
				2011	\$24.00
				2010	\$2.89
				2009	\$1.19
				2008	\$1.29
				2007	\$9.45
				2006	\$1.88
				2005	\$1.96
				2004	\$0.84
				1998	\$17.77
				1997	\$10.96
				1996	\$8.82
				1995	\$3.70
		45-4028-27102	Interest Revenue	2020	\$409.90
				2019	\$427.55
				2018	\$281.87
				2017	\$406.97
				2016	\$64.13
				2015	\$27.48
				2014	\$1.03
				2013	\$8.38
				2012	\$17.92
				2011	\$25.88
				2010	\$3.43
				2009	\$1.55
				2008	\$1.81
				2007	\$14.46
				2006	\$3.09
				2005	\$3.45
				2004	\$1.54
				1998	\$42.01
				1997	\$29.18
				1996	\$24.36
				1995	\$10.60
		45-4028-27103	Refund Interest Revenue	2021	(\$197.80)
				Fund Total:	\$14,951.77



## LANE COUNTY

#### Fund Revenue Distribution For Period

From 08-01-2021 To 08-31-2021

District Fund Description **Period Revenue** Account Year **District Total:** \$14,951.77 Totals by Year: 2021 (\$197.80) 2020 \$9,697.78 2019 \$2,399.84 2018 \$1,060.56 2017 \$1,437.01 2016 \$182.50 2015 \$69.05 2014 \$2.40 2013 \$17.90 2012 \$36.42 2011 \$49.88 2010 \$6.32 2009 \$2.74 2008 \$3.10 2007 \$23.91 2006 \$4.97 2005 \$5.41 2004 \$2.38

1998

1997

1996

1995

\$59.78

\$40.14

\$33.18

\$14.30



# LANE COUNTY

## Fund Revenue Distribution For Period

District	Fund	Account	Description	Year	Period Revenue
HARRIS		CHOOL DISTRICT 7			
	45-4055				
		45-4055-27101	Revenue	1998	\$0.09
				1997	\$0.07
				1996	\$0.04
				1995	\$0.10
		45-4055-27102	Interest Revenue	1998	\$0.20
				1997	\$0.19
				1996	\$0.12
				1995	\$0.27
				Fund Total:	\$1.08
	45-4155				
		45-4155-27101	Revenue	2020	\$264.24
				2019	\$55.01
				2018	\$28.16
				2017	\$36.12
				2016	\$4.21
				2015	\$1.53
				2014	\$0.05
				2013	\$0.33
				2012	\$0.70
				2011	\$0.88
				2010	\$0.11
				2009	\$0.04
				2008	\$0.05
				2007	\$0.38
				2006	\$0.07
				2005	\$0.07
				2004	\$0.04
				1998	\$0.59
				1997	\$0.51
				1996	\$0.40
				1995	\$0.10
		45-4155-27102	Interest Revenue	2020	\$11.65
				2019	\$11.92
				2018	\$10.21
				2017	\$14.25
				2016	\$2.26
				2015	\$0.99
				2014	\$0.03
				2013	\$0.29
				2012	\$0.68
				2011	\$0.94
				2010	\$0.12
				2009	\$0.06
				2008	\$0.07
				2007	\$0.59
				2006	\$0.12
				2005	\$0.12
				2004	\$0.06
				1998	\$0.06 \$1.41
				1997	\$1.41 \$1.36



## Fund Revenue Distribution For Period


COUNTY	From 08-01-2021 To 08-31-2021						
District	Fund	Account	Description		Year	Period Revenue	
		45-4155-27102	Interest Revenue		1995	\$0.29	
		45-4155-27103	Refund Interest Revenue		2021	(\$6.28)	
				Fund	Total:	\$445.86	
	47-4111	HARRISBURG SCHOOL DISTRICT					
		47-4111-27101	Revenue		2020	\$90.73	
					2019	\$20.45	
		47-4111-27102	Interest Revenue		2020	\$4.01	
					2019	\$4.44	
		47-4111-27103	Refund Interest Revenue		2021	(\$1.09)	
				Fund	l Total:	\$118.54	
				District	Total:	\$565.48	
				Totals by Year:	2021	(\$7.37)	
				-	2020	\$370.63	
					2019	\$91.82	
					2018	\$38.37	
					2017	\$50.37	
					2016	\$6.47	
					2015	\$2.52	
					2014	\$0.08	
					2013	\$0.62	
					2012	\$1.38	
					2011	\$1.82	
					2010	\$0.23	
					2009	\$0.10	
					2008	\$0.12	
					2007	\$0.97	
					2006	\$0.19	
					2005	\$0.20	
					2004	\$0.10	
					1998	\$2.29	
					1997	\$2.13	

1996

1995

\$1.68

\$0.76



## Fund Revenue Distribution For Period

District	Fund	Account	Description	Year	Period Revenue
JUNCTIO	ON CITY	SCHOOL DISTRICT 69			_
	45-4069	JUNCTION CITY SCHOOL DISTRICT	69		
		45-4069-27101	Revenue	2020	\$10,317.51
				2019	\$2,157.60
				2018	\$850.67
				2017	\$1,121.58
				2016	\$129.65
				2015	\$33.46
				2014	\$1.11
				2013	\$7.40
				2012	\$14.49
				2011	\$18.59
				2010	\$2.28
				2009	\$0.96
				2008	\$1.04
				2007	\$7.73
				2006	\$1.47
				2005	\$1.53
				2004	\$0.63
				1998	\$19.16
				1997	\$17.46
				1996	\$13.64
				1995	\$5.83
		45-4069-27102	Interest Revenue	2020	\$455.34
				2019	\$467.74
				2018	\$307.91
				2017	\$443.15
				2016	\$70.21
				2015	\$22.13
				2014	\$0.83
				2013	\$6.50
				2012	\$14.05
				2011	\$20.06
				2010	\$2.69
				2009	\$1.25
				2008	\$1.46
				2007	\$11.81
				2006	\$2.41
				2005	\$2.67
				2004	\$1.18
				1998	\$45.30
				1997	\$46.49
				1996	\$37.67
				1995	\$16.69
		45-4069-27103	Refund Interest Revenue	2021	(\$216.46)
				Fund Total:	\$16,484.87



#### Fund Revenue Distribution For Period

From 08-01-2021 To 08-31-2021

District Fund Description **Period Revenue** Account Year **District Total:** \$16,484.87 Totals by Year: 2021 (\$216.46) 2020 \$10,772.85 2019 \$2,625.34 2018 \$1,158.58 2017 \$1,564.73 2016 \$199.86 2015 \$55.59 2014 \$1.94 2013 \$13.90 2012 \$28.54 2011 \$38.65 2010 \$4.97 2009 \$2.21 2008 \$2.50 2007 \$19.54 2006 \$3.88 2005 \$4.20 2004 \$1.81

1998

1997

1996

1995

\$64.46

\$63.95

\$51.31

\$22.52



## Fund Revenue Distribution For Period

District	Fund	Account	Description	Year	Period Revenue
LANE C	оммині	TY COLLEGE			
	48-4180	LANE COMMUNITY COLLEGE			
		48-4180-27101	Revenue	2020	\$46,632.25
				2019	\$8,443.22
				2018	\$3,373.34
				2017	\$4,463.06
				2016	\$512.43
				2015	\$174.93
				2014	\$6.13
				2013	\$41.90
				2012	\$82.57
				2011	\$107.52
				2010	\$12.86
				2009	\$5.40
				2008	\$5.87
				2007	\$42.89
				2006	\$8.34
				2005	\$9.01
				2004	\$3.78
				1998	\$85.17
				1997	\$73.14
				1996	\$58.73
				1995	\$25.20
		48-4180-27102	Interest Revenue	2020	\$2,057.87
				2019	\$1,830.38
				2018	\$1,221.04
				2017	\$1,763.51
				2016	\$277.70
				2015	\$115.67
				2014	\$4.58
				2013	\$36.86
				2012	\$80.02
				2011	\$116.03
				2010	\$15.19
				2009	\$7.04
				2008	\$8.22
				2007	\$65.64
				2006	\$13.69
				2005	\$15.83
				2004	\$7.06
				1998	\$201.36
				1997	\$194.73
				1996	\$162.21
				1995	\$72.10
		48-4180-27103	Refund Interest Revenue	2021	(\$860.63)
				Fund Total:	\$71,573.84



# LANE COUNTY

## Fund Revenue Distribution For Period

From 08-01-2021 To 08-31-2021

District Fund	Account	Description	Year	Period Revenue
			District Total:	\$71,573.84
			Totals by Year: 2021	(\$860.63)
			2020	\$48,690.12
			2019	\$10,273.60
			2018	\$4,594.38
			2017	\$6,226.57
			2016	\$790.13
			2015	\$290.60
			2014	\$10.71
			2013	\$78.76
			2012	\$162.59
			2011	\$223.55
			2010	\$28.05
			2009	\$12.44
			2008	\$14.09
			2007	\$108.53
			2006	\$22.03
			2005	\$24.84
			2004	\$10.84
			1998	\$286.53

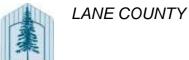
\$267.87

\$220.94

\$97.30

1997 1996

1995



## Fund Revenue Distribution For Period

District	Fund	Account	Description	Year	Period Revenue
LANE E	DUCATIO	ON SERVICE DISTRICT			
	05-000	LANE EDUCATION SERVICE DIST	TRICT		
		05-0000-27101	Revenue	2020	\$10,714.33
				2019	\$2,225.51
				2018	\$884.81
				2017	\$1,168.43
				2016	\$134.77
				2015	\$47.25
				2014	\$1.57
				2013	\$10.68
				2012	\$21.10
				2011	\$27.09
				2010	\$3.31
				2009	\$1.40
				2008	\$1.49
				2007	\$11.48
				2006	\$2.18
				2005	\$2.27
				2004	\$0.95
				1998	\$20.95
				1997	\$18.88
				1996	\$15.19
				1995	\$6.29
		05-0000-27102	Interest Revenue	2020	\$472.82
				2019	\$482.47
				2018	\$320.30
				2017	\$461.67
				2016	\$73.04
				2015	\$31.25
				2014	\$1.18
				2013	\$9.40
				2012	\$20.43
				2011	\$29.21
				2010	\$3.92
				2009	\$1.83
				2008	\$2.13
				2007	\$17.57
				2006	\$3.58
				2005	\$3.99
				2004	\$1.77 \$49.53
				1998	
				1997 1996	\$50.26 \$41.95
				1995	\$41.95 \$18.00
		05-0000-27103	Refund Interest Revenue	2021	(\$224.24)
				Fund Total:	\$17,191.99



## LANE COUNTY

#### Fund Revenue Distribution For Period

From 08-01-2021 To 08-31-2021

District Fund Description **Period Revenue** Account Year **District Total:** \$17,191.99 Totals by Year: 2021 (\$224.24) 2020 \$11,187.15 2019 \$2,707.98 2018 \$1,205.11 2017 \$1,630.10 \$207.81 2016 2015 \$78.50 2014 \$2.75 2013 \$20.08 2012 \$41.53 2011 \$56.30 2010 \$7.23 2009 \$3.23 2008 \$3.62 2007 \$29.05 2006 \$5.76 2005 \$6.26 2004 \$2.72 1998 \$70.48

1997

1996

1995

\$69.14

\$57.14

\$24.29



# LANE COUNTY

## Fund Revenue Distribution For Period

District Fun	d Account	Description	Year	Period Revenue
	UNTY SCHOOL DISTRICT 143			
45-4	143 LINCOLN COUNTY SCHOO	DL DISTRICT		
	45-4143-27101	Revenue	2020	\$363.40
			2019	\$73.1
			2018	\$30.0
			2017	\$39.73
			2016	\$4.62
			2015	\$1.63
			2014	\$0.0
			2013	\$0.3
			2012	\$0.72
			2011	\$1.0
			2010	\$0.12
			2009	\$0.09
			2008	\$0.09
			2007	\$0.40
			2006	\$0.0
			2005	\$0.0
			2004	\$0.03
			1998	\$0.72
			1997	\$0.6
			1996	\$0.5
	45 4440 07400		1995	\$0.2
	45-4143-27102	Interest Revenue	2020	\$16.0
			2019	\$15.8
			2018	\$10.8
			2017	\$15.60
			2016	\$2.48
			2015	\$1.0
			2014	\$0.0
			2013	\$0.32 \$0.74
			2012	\$0.7
			2011	\$1.0
			2010 2009	\$0.13 \$0.0
				\$0.0
			2008 2007	\$0.0 \$0.6
			2007	\$0.0 \$0.1
				\$0.1. \$0.1
			2005 2004	\$0.0
			1998	\$0.00 \$1.72
			1997	\$1.72 \$1.78
			1996	\$1.76 \$1.50
			1995	\$0.6°
	45-4143-27103	Refund Interest Revenue	2021	(\$7.5
	10 11 10 21 100	rtorana interest rtevenas		
45-4	165 LINCOLN COUNTY SCHOO	DL DISTRICT 165	Fund Total:	\$581.10
	45-4165-27101	Revenue	1998	\$0.09
	70 7100 27 101	Royondo	1997	\$0.0
			1996	\$0.0
			1995	\$0.0
	45-4165-27102	Interest Revenue	1998	\$0.1
	70 1100 E. 10E	interest revenue	1997	\$0.14



# LANE COUNTY

## Fund Revenue Distribution For Period

		From 08-01-2021 To 08-31-2021			
Fund	Account	Description		Year	Period Revenue
	45-4165-27102	Interest Revenue		1996	\$0.12
				1995	\$0.06
			Fund	d Total:	\$0.62
			Distric	t Total:	\$581.78
			Totals by Year:	2021	(\$7.50)
				2020	\$379.44
				2019	\$89.00
				2018	\$40.85
				2017	\$55.39
				2016	\$7.10
				2015	\$2.71
				2014	\$0.09
				2013	\$0.69
				2012	\$1.42
				2011	\$2.10
				2010	\$0.27
	Fund		Fund Account Description	Fund Account Description  45-4165-27102 Interest Revenue  Fund District	Fund Account Description Year  45-4165-27102 Interest Revenue 1996

\$0.12

\$0.12

\$1.01

\$0.20

\$0.22

\$0.09

\$2.63

\$2.64

\$2.20

\$0.99

2009

2008

2007

2006

2005

2004

1998

1997

1996

1995



# Fund Revenue Distribution For Period

District	Fund	Account	Description	Year	Period Revenue
LINN-BE	ENTON-L	INCOLN ESD			
	45-4170	LINN-BENTON-LINCOLN ESD			
		45-4170-27101	Revenue	2020	\$43.22
				2019	\$8.90
				2018	\$3.56
				2017	\$4.77
				2016	\$0.54
				2015	\$0.19
				2013	\$0.05
				2012	\$0.08
				2011	\$0.12
				2010	\$0.01
				2009	\$0.01
				2008	\$0.01
				2007	\$0.04
				2006	\$0.01
				2005	\$0.01
				1998	\$0.10
				1997	\$0.08
				1996	\$0.07
				1995	\$0.03
		45-4170-27102	Interest Revenue	2020	\$1.92
				2019	\$1.95
				2018	\$1.29
				2017	\$1.87
				2016	\$0.29
				2015	\$0.14
				2013	\$0.03
				2012	\$0.08
				2011	\$0.12
				2010	\$0.01
				2009	\$0.01
				2008	\$0.01
				2007	\$0.07
				2006	\$0.02
				2005	\$0.02
				1998	\$0.22
				1997	\$0.22
				1996	\$0.19
				1995	\$0.08
		45-4170-27103	Refund Interest Revenue	2021	(\$0.90)
				Fund Total:	\$69.44



## Fund Revenue Distribution For Period

From 08-01-2021 To 08-31-2021

istrict	Fund	Account	Description		Year	Period Revenue
				District	Total:	\$69.44
				Totals by Year:	2021	(\$0.90)
					2020	\$45.14
					2019	\$10.85
					2018	\$4.85
					2017	\$6.64
					2016	\$0.83
					2015	\$0.33
					2013	\$0.08
					2012	\$0.16
					2011	\$0.24
					2010	\$0.02
					2009	\$0.02
					2008	\$0.02
					2007	\$0.11
					2006	\$0.03
					2005	\$0.03
					1998	\$0.32

1997

1996 1995 \$0.30 \$0.26

\$0.11



## Fund Revenue Distribution For Period

District	Fund	Account	Description	Year	Period Revenue
LOWELI	L SCHO	DL DISTRICT 71			
	45-407	LOWELL SCHOOL DISTRICT 71			
		45-4071-27101	Revenue	2020	\$2,110.95
				2019	\$438.85
				2018	\$172.99
				2017	\$188.59
				2016	\$20.64
				2015	\$7.12
				2014	\$0.22
				2013	\$1.58
				2012	\$3.29
				2011	\$4.20
				2010	\$0.50
				2009	\$0.21
				2008	\$0.23
				2007	\$1.78
				2006	\$0.33
				2005	\$0.34
				2004	\$0.15
				1998	\$3.47
				1997	\$3.15
				1996	\$2.30
				1995	\$1.00
		45-4071-27102	Interest Revenue	2020	\$93.15
				2019	\$95.12
				2018	\$62.60
				2017	\$74.52
				2016	\$11.18
				2015	\$4.71
				2014	\$0.18
				2013	\$1.39
				2012	\$3.20
				2011	\$4.54
				2010	\$0.59
				2009	\$0.28
				2008	\$0.33
				2007	\$2.73
				2006	\$0.55
				2005	\$0.60
				2004	\$0.30
				1998	\$8.22
				1997	\$8.40
				1996	\$6.35
				1995	\$2.86
		45-4071-27103	Refund Interest Revenue	2021	(\$44.04)
				Fund Total:	\$3,299.65



#### Fund Revenue Distribution For Period

From 08-01-2021 To 08-31-2021

District Fund Description **Period Revenue** Account Year **District Total:** \$3,299.65 Totals by Year: 2021 (\$44.04)2020 \$2,204.10 2019 \$533.97 2018 \$235.59 2017 \$263.11 2016 \$31.82 2015 \$11.83 2014 \$0.40 2013 \$2.97 2012 \$6.49 2011 \$8.74 2010 \$1.09 2009 \$0.49 2008 \$0.56 2007 \$4.51 2006 \$0.88 2005 \$0.94 2004 \$0.45

1998

1997

1996 1995 \$11.69

\$11.55 \$8.65

\$3.86



## Fund Revenue Distribution For Period

District	Fund	Account	Description	Year	Period Revenue
MAPLET	TON SCH	IOOL DISTRICT 32			
	45-4032	MAPLETON SCHOOL DISTRICT 32			
		45-4032-27101	Revenue	2020	\$1,242.75
				2019	\$262.16
				2018	\$103.43
				2017	\$137.79
				2016	\$15.89
				2015	\$4.33
				2014	\$0.14
				2013	\$0.99
				2012	\$2.03
				2011	\$2.58
				2010	\$0.33
				2009	\$0.14
				2008	\$0.16
				2007	\$1.17
				2006	\$0.22
				2005	\$0.24
				2004	\$0.09
				1998	\$2.30
				1997	\$2.08
				1996	\$1.69
				1995	\$0.74
		45-4032-27102	Interest Revenue	2020	\$54.84
				2019	\$56.84
				2018	\$37.47
				2017	\$54.48
				2016	\$8.62
				2015	\$2.86
				2014	\$0.11
				2013	\$0.88
				2012	\$1.97
				2011	\$2.78
				2010	\$0.38
				2009	\$0.18
				2008	\$0.22
				2007	\$1.79
				2006	\$0.37
				2005	\$0.41
				2004	\$0.18
				1998	\$5.42
				1997	\$5.55
				1996	\$4.68
				1995	\$2.12
		45-4032-27103	Refund Interest Revenue	2021	(\$26.30)
				Fund Total:	\$1,997.10



## LANE COUNTY

#### Fund Revenue Distribution For Period

From 08-01-2021 To 08-31-2021

District Fund Description **Period Revenue** Account Year **District Total:** \$1,997.10 Totals by Year: 2021 (\$26.30)2020 \$1,297.59 2019 \$319.00 2018 \$140.90 2017 \$192.27 2016 \$24.51 2015 \$7.19 2014 \$0.25 2013 \$1.87 2012 \$4.00 2011 \$5.36 2010 \$0.71 2009 \$0.32 2008 \$0.38 2007 \$2.96 2006 \$0.59 2005 \$0.65 2004 \$0.27 1998 \$7.72

1997

1996

1995

\$7.63

\$6.37

\$2.86



## Fund Revenue Distribution For Period

District	Fund	Account	Description	Year	Period Revenue
MARCO	LA SCHO	OOL DISTRICT 79J			
	45-4079	MARCOLA SCHOOL DISTRICT 79J			
		45-4079-27101	Revenue	2020	\$1,860.14
				2019	\$387.28
				2018	\$152.98
				2017	\$201.13
				2016	\$23.35
				2015	\$8.14
				2014	\$0.18
				2013	\$1.25
				2012	\$2.48
				2011	\$3.12
				2010	\$0.38
				2009	\$0.16
				2008	\$0.17
				2007	\$1.30
				2006	\$0.25
				2005	\$0.26
				2004	\$0.11
				1998	\$3.25
				1997	\$2.98
				1996	\$2.15
				1995	\$0.67
		45-4079-27102	Interest Revenue	2020	\$82.10
				2019	\$83.95
				2018	\$55.36
				2017	\$79.45
				2016	\$12.69
				2015	\$5.38
				2014	\$0.14
				2013	\$1.10
				2012	\$2.40
				2011	\$3.38
				2010	\$0.45
				2009	\$0.20
				2008	\$0.24
				2007	\$2.01
				2006	\$0.41
				2005	\$0.46
				2004	\$0.20
				1998	\$7.68
				1997	\$7.94
				1996	\$5.93
				1995	\$1.91
		45-4079-27103	Refund Interest Revenue	2021	(\$38.89)
				Fund Total:	\$2,966.22



# LANE COUNTY

## Fund Revenue Distribution For Period

From 08-01-2021 To 08-31-2021

istrict	Fund	Account	Description	Year	Period Revenue
			District *	Total:	\$2,966.22
			Totals by Year:	2021	(\$38.89)
			:	2020	\$1,942.24
				2019	\$471.23
				2018	\$208.34
				2017	\$280.58
				2016	\$36.04
				2015	\$13.52
				2014	\$0.32
				2013	\$2.35
				2012	\$4.88
				2011	\$6.50
				2010	\$0.83
				2009	\$0.36
				2008	\$0.41
				2007	\$3.31
			:	2006	\$0.66
			:	2005	\$0.72
			:	2004	\$0.31
				1998	\$10.93

1997

1996

1995

\$10.92

\$8.08

\$2.58



## Fund Revenue Distribution For Period

District	Fund	Account	Description	Year	Period Revenue
MCKEN	ZIE SCH	OOL DISTRICT 68			
	45-4068	MCKENZIE SCHOOL DISTRICT 68			
		45-4068-27101	Revenue	2020	\$2,654.76
				2019	\$551.38
				2018	\$221.03
				2017	\$291.96
				2016	\$48.68
				2015	\$17.09
				2014	\$0.57
				2013	\$3.98
				2012	\$7.92
				2011	\$9.84
				2010	\$1.21
				2009	\$0.50
				2008	\$0.54
				2007	\$4.23
				2006	\$0.80
				2005	\$0.83
				2004	\$0.36
				1998	\$8.49
				1997	\$4.90
				1996	\$3.82
				1995	\$1.59
		45-4068-27102	Interest Revenue	2020	\$117.18
				2019	\$119.50
				2018	\$80.00
				2017	\$115.39
				2016	\$26.37
				2015	\$11.30
				2014	\$0.43
				2013	\$3.50
				2012	\$7.69
				2011	\$10.63
				2010	\$1.44
				2009	\$0.65
				2008	\$0.78
				2007	\$6.48
				2006	\$1.31
				2005	\$1.47
				2004	\$0.66
				1998	\$20.06
				1997	\$13.05
				1996	\$10.54
				1995	\$4.55
		45-4068-27103	Refund Interest Revenue	2021	(\$55.76)
				Fund Total:	\$4,331.70



## LANE COUNTY

#### Fund Revenue Distribution For Period

From 08-01-2021 To 08-31-2021

District Fund Description **Period Revenue** Account Year **District Total:** \$4,331.70 Totals by Year: 2021 (\$55.76)2020 \$2,771.94 2019 \$670.88 2018 \$301.03 2017 \$407.35 \$75.05 2016 2015 \$28.39 2014 \$1.00 2013 \$7.48 2012 \$15.61 2011 \$20.47 2010 \$2.65 2009 \$1.15 2008 \$1.32 2007 \$10.71 2006 \$2.11 2005 \$2.30 2004 \$1.02 1998 \$28.55

1997

1996 1995 \$17.95 \$14.36

\$6.14



## Fund Revenue Distribution For Period From 08-01-2021 To 08-31-2021

District	Fund	Account	Description	Year	Period Revenue
MONRO	E SCHO	OL DISTRICT 1J			
	45-4102	MONROE SCHOOL DISTRICT 1J			
		45-4102-27101	Revenue	2020	\$111.41
				2019	\$23.64
				2018	\$11.60
				2017	\$9.86
				2016	\$1.16
				2015	\$0.39
				2014	\$0.01
				2013	\$0.09
				2012	\$0.17
				2011	\$0.23
				2010	\$0.03
				2009	\$0.01
				2008	\$0.01
				2007	\$0.10
				2006	\$0.02
				2005	\$0.02
				1998	\$0.22
				1997	\$0.22
				1996	\$0.14
				1995	\$0.06
		45-4102-27102	Interest Revenue	2020	\$4.91
				2019	\$5.11
				2018	\$4.20
				2017	\$3.90
				2016	\$0.63
				2015	\$0.26
				2014	\$0.01
				2013	\$0.08
				2012	\$0.17
				2011	\$0.25
				2010	\$0.04
				2009	\$0.02
				2008	\$0.02
				2007	\$0.15
				2006	\$0.03
				2005	\$0.04
				2004	\$0.02
				1998	\$0.50
				1997	\$0.58
				1996	\$0.39
				1995	\$0.18
		45-4102-27103	Refund Interest Revenue	2021	(\$2.64)
				Fund Total:	\$178.24



#### Fund Revenue Distribution For Period

From 08-01-2021 To 08-31-2021

District Fund Description Year **Period Revenue** Account **District Total:** \$178.24 Totals by Year: 2021 (\$2.64)2020 \$116.32 2019 \$28.75 2018 \$15.80 2017 \$13.76 2016 \$1.79 2015 \$0.65 2014 \$0.02 2013 \$0.17 2012 \$0.34 \$0.48 2011 2010 \$0.07 2009 \$0.03 2008 \$0.03 2007 \$0.25 2006 \$0.05 2005 \$0.06 2004 \$0.02 1998 \$0.72

1997

1996

1995

\$0.80

\$0.53

\$0.24



Fund Revenue Distribution For Period From 08-01-2021 To 08-31-2021

District	Fund	Account	Description	Year	Period Revenue
OAKRID	GE SCH	OOL DISTRICT 76			
	45-4076	OAKRIDGE SCHOOL DISTRICT 76			
		45-4076-27101	Revenue	2020	\$2,330.63
				2019	\$486.03
				2018	\$187.67
				2017	\$252.33
				2016	\$29.58
				2015	\$10.21
				2014	\$0.33
				2013	\$2.33
				2012	\$4.68
				2011	\$5.57
				2010	\$0.68
				2009	\$0.34
				2008	\$0.38
				2007	\$2.68
				2006	\$0.51
				2005	\$0.51
				2004	\$0.22
				1998	\$4.22
				1997	\$3.85
				1996	\$3.14
				1995	\$1.36
		45-4076-27102	Interest Revenue	2020	\$102.85
				2019	\$105.34
				2018	\$67.87
				2017	\$99.71
				2016	\$16.02
				2015	\$6.73
				2014	\$0.25
				2013	\$2.05
				2012	\$4.55
				2011	\$6.00
				2010	\$0.79
				2009	\$0.44
				2008	\$0.52
				2007	\$4.13
				2006	\$0.84
				2005	\$0.90
				2004	\$0.43
				1998	\$9.96
				1997	\$10.26
				1996	\$8.68
		45-4076-27103	Refund Interest Revenue	1995 2021	\$3.88 (\$48.29)
		13 1370 27 100	Residual Residual Revenue		
				Fund Total:	\$3,731.16



## LANE COUNTY

#### Fund Revenue Distribution For Period

From 08-01-2021 To 08-31-2021

District Fund Description **Period Revenue** Account Year **District Total:** \$3,731.16 Totals by Year: 2021 (\$48.29)2020 \$2,433.48 2019 \$591.37 2018 \$255.54 2017 \$352.04 2016 \$45.60 2015 \$16.94 2014 \$0.58 2013 \$4.38 2012 \$9.23 2011 \$11.57 2010 \$1.47 2009 \$0.78 2008 \$0.90 2007 \$6.81 2006 \$1.35 2005 \$1.41 2004 \$0.65

1998

1997

1996

1995

\$14.18

\$14.11

\$11.82

\$5.24



# Fund Revenue Distribution For Period

District	Fund	Account	Description	Year	Period Revenue
PLEASA	NT HILL	SCHOOL DISTRICT 1			
	45-4001		1		
		45-4001-27101	Revenue	2020	\$6,289.41
				2019	\$1,263.26
				2018	\$528.21
				2017	\$686.29
				2016	\$78.76
				2015	\$27.20
				2014	\$0.88
				2013	\$5.92
				2012	\$11.63
				2011	\$15.02
				2010	\$1.93
				2009	\$0.85
				2008	\$0.89
				2007	\$6.87
				2006	\$1.38
				2005	\$1.45
				2004	\$0.59
				1998	\$12.15
				1997	\$12.77
				1996	\$6.56
				1995	\$2.89
		45-4001-27102	Interest Revenue	2020	\$277.55
				2019	\$273.86
				2018	\$191.18
				2017	\$271.16
				2016	\$42.71
				2015	\$17.97
				2014	\$0.65
				2013	\$5.22
				2012	\$11.26
				2011	\$16.20
				2010	\$2.27
				2009	\$1.10
				2008	\$1.27
				2007	\$10.52
				2006	\$2.27
				2005	\$2.56
				2004	\$1.11
				1998	\$28.74
				1997	\$33.99
				1996	\$18.11
				1995	\$8.26
		45-4001-27103	Refund Interest Revenue	2021	(\$130.62)
				Fund Total:	\$10,042.25



## LANE COUNTY

#### Fund Revenue Distribution For Period

From 08-01-2021 To 08-31-2021

District Fund Description **Period Revenue** Account Year **District Total:** \$10,042.25 Totals by Year: 2021 (\$130.62) 2020 \$6,566.96 2019 \$1,537.12 2018 \$719.39 2017 \$957.45 2016 \$121.47 2015 \$45.17 2014 \$1.53 2013 \$11.14 2012 \$22.89 2011 \$31.22 2010 \$4.20 2009 \$1.95 2008 \$2.16 2007 \$17.39 2006 \$3.65 2005 \$4.01 2004 \$1.70

1998

1997

1996

1995

\$40.89

\$46.76

\$24.67

\$11.15



# Fund Revenue Distribution For Period

District	Fund	Account	Description	Year	Period Revenue
SIUSLA	w scho	OL DISTRICT 97J			
	45-4097	SIUSLAW SCHOOL DISTRICT 97J			
		45-4097-27101	Revenue	2020	\$12,602.72
				2019	\$2,619.25
				2018	\$1,230.86
				2017	\$1,647.31
				2016	\$190.24
				2015	\$66.22
				2014	\$2.24
				2013	\$15.44
				2012	\$30.63
				2011	\$39.92
				2010	\$5.14
				2009	\$2.13
				2008	\$2.04
				2007	\$15.28
				2006	\$2.94
				2005	\$3.05
				2004	\$1.29
				1998	\$23.41
				1997	\$21.26
				1996	\$17.66
				1995	\$7.75
		45-4097-27102	Interest Revenue	2020	\$556.18
				2019	\$567.79
				2018	\$445.56
				2017	\$650.89
				2016	\$103.09
				2015	\$43.78
				2014	\$1.67
				2013	\$13.58
				2012	\$29.68
				2011	\$43.09
				2010	\$6.08
				2009	\$2.77
				2008	\$2.89
				2007	\$23.40
				2006	\$4.83
				2005	\$5.36
				2004	\$2.42
				1998	\$55.34
				1997	\$56.61
				1996	\$48.78
				1995	\$22.16
		45-4097-27103	Refund Interest Revenue	2021	(\$286.25)
				Fund Total:	\$20,946.48



## Fund Revenue Distribution For Period

From 08-01-2021 To 08-31-2021

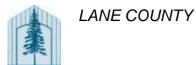
 District
 Fund
 Account
 Description
 Year
 Period Revenue

 District Total:
 \$20,946.48

 Totals by Year:
 2021 (\$286.25)

 2020 \$13,158.90

Distric	t Total:	\$20,946.48
Totals by Year:	2021	(\$286.25)
	2020	\$13,158.90
	2019	\$3,187.04
	2018	\$1,676.42
	2017	\$2,298.20
	2016	\$293.33
	2015	\$110.00
	2014	\$3.91
	2013	\$29.02
	2012	\$60.31
	2011	\$83.01
	2010	\$11.22
	2009	\$4.90
	2008	\$4.93
	2007	\$38.68
	2006	\$7.77
	2005	\$8.41
	2004	\$3.71
	1998	\$78.75
	1997	\$77.87
	1996	\$66.44
	1995	\$29.91



# Fund Revenue Distribution For Period

District	Fund	Account	Description	Year	Period Revenue
SOUTH	LANE SO	CHOOL DISTRICT 45J			
	45-404	SOUTH LANE SCHOOL DISTRICT 45	5J		
		45-4045-27101	Revenue	2020	\$14,596.58
				2019	\$2,861.86
				2018	\$1,202.56
				2017	\$1,605.11
				2016	\$193.67
				2015	\$60.63
				2014	\$2.02
				2013	\$14.41
				2012	\$27.51
				2011	\$36.21
				2010	\$4.52
				2009	\$1.88
				2008	\$2.01
				2007	\$15.45
				2006	\$2.94
				2005	\$3.09
				2004	\$1.29
				1998	\$21.06
				1997	\$19.23
				1996	\$15.52
				1995	\$6.53
		45-4045-27102	Interest Revenue	2020	\$644.17
				2019	\$620.40
				2018	\$435.27
				2017	\$634.24
				2016	\$104.95
				2015	\$40.10
				2014	\$1.51
				2013	\$12.66
				2012	\$26.66
				2011	\$39.08
				2010	\$5.33
				2009	\$2.46
				2008	\$2.87
				2007	\$23.64
				2006	\$4.84
				2005	\$5.43
				2004	\$2.41
				1998	\$49.79
				1997	\$51.19
				1996	\$42.87
		45 40 45 07400	B ( 11 / 15	1995	\$18.69
		45-4045-27103	Refund Interest Revenue	2021	(\$297.08)
				Fund Total:	\$23,165.56



#### Fund Revenue Distribution For Period

From 08-01-2021 To 08-31-2021

District Fund **Period Revenue** Account Description Year **District Total:** \$23,165.56 Totals by Year: 2021 (\$297.08) 2020 \$15,240.75 \$3,482.26 2019 2018 \$1,637.83 2017 \$2,239.35 \$298.62 2016 2015 \$100.73 2014 \$3.53 2013 \$27.07 2012 \$54.17 2011 \$75.29 2010 \$9.85 2009 \$4.34 2008 \$4.88 2007 \$39.09 2006 \$7.78 2005 \$8.52 2004 \$3.70

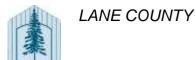
1998

1997

1996 1995 \$70.85

\$70.42 \$58.39

\$25.22



# Fund Revenue Distribution For Period

District	Fund	Account	Description	Year	Period Revenue
SPRING	FIELD S	CHOOL DISTRICT 19			
	45-4019	SPRINGFIELD SCHOOL DISTRICT 19	9		
		45-4019-27101	Revenue	2020	\$48,958.84
				2019	\$10,190.23
				2018	\$4,036.40
				2017	\$5,410.16
				2016	\$627.84
				2015	\$216.78
				2014	\$7.20
				2013	\$47.70
				2012	\$95.49
				2011	\$123.50
				2010	\$14.85
				2009	\$6.18
				2008	\$6.69
				2007	\$51.19
				2006	\$9.68
				2005	\$10.05
				2004	\$4.26
				1998	\$104.89
				1997	\$95.12
				1996	\$76.53
				1995	\$33.03
		45-4019-27102	Interest Revenue	2020	\$2,160.60
				2019	\$2,209.10
				2018	\$1,461.01
				2017	\$2,137.69
				2016	\$340.24
				2015	\$143.34
				2014	\$5.37
				2013	\$41.97
				2012	\$92.54
				2011	\$133.27
				2010	\$17.54
				2009	\$8.06
				2008	\$9.51
				2007	\$78.34
				2006	\$15.90
				2005	\$17.64
				2004	\$7.95
				1998	\$247.97
				1997	\$253.23
				1996	\$211.39
			B ( 11	1995	\$94.48
		45-4019-27103	Refund Interest Revenue	2021	(\$1,024.81)
				Fund Total:	\$78,788.94



## LANE COUNTY

#### Fund Revenue Distribution For Period

From 08-01-2021 To 08-31-2021

District Fund **Period Revenue** Account Description Year **District Total:** \$78,788.94 Totals by Year: 2021 (\$1,024.81) 2020 \$51,119.44 2019 \$12,399.33 2018 \$5,497.41 2017 \$7,547.85 \$968.08 2016 2015 \$360.12 2014 \$12.57 2013 \$89.67 2012 \$188.03 2011 \$256.77 2010 \$32.39 2009 \$14.24 2008 \$16.20 2007 \$129.53 2006 \$25.58 2005 \$27.69 2004 \$12.21 \$352.86

1998 1997

1996

1995

\$348.35

\$287.92

\$127.51



## Fund Revenue Distribution For Period

District	Fund	Account	Description	Year	Period Revenue					
LANE C	LANE COUNTY METROPOLITAN WW SER DISTICT									
	81-810	LC METROPOLITAN W								
		81-8101-27101	Revenue	1998	\$12.02					
				1997	\$12.91					
				1996	\$9.71					
				1995	\$4.65					
		81-8101-27102	Interest Revenue	1998	\$18.39					
				1997	\$22.23					
				1996	\$17.34					
				1995	\$8.60					
				Fund Total:	\$105.85					
				District Total:	\$105.85					
				Totals by Year: 1998	\$30.41					
				1997	\$35.14					
				1996	\$27.05					
				1995	\$13.25					



# Fund Revenue Distribution For Period

District	Fund	Account	Description	Year	Period Revenue
PORT O	F SIUSL	AW			
	75-0000	PORT OF SIUSLAW			
		75-0000-27101	Revenue	2020	\$471.66
				2019	\$98.31
				2018	\$38.93
				2017	\$51.80
				2016	\$6.05
				2015	\$2.12
				2014	\$0.07
				2013	\$0.49
				2012	\$0.97
				2011	\$1.24
				2010	\$0.16
				2009	\$0.06
				2008	\$0.07
				2007	\$0.52
				2006	\$0.10
				2005	\$0.10
				2004	\$0.04
				1998	\$0.91
				1997	\$0.81
				1996	\$0.66
				1995	\$0.27
		75-0000-27102	Interest Revenue	2020	\$13.46
				2019	\$13.81
				2018	\$9.52
				2017	\$13.66
				2016	\$2.57
				2015	\$1.05
				2014	\$0.03
				2013	\$0.28
				2012	\$0.61
				2011	\$0.88
				2010	\$0.12
				2009	\$0.05
				2008	\$0.06
				2007	\$0.52
				2006	\$0.11
				2005	\$0.12
				2004	\$0.05
				1998	\$1.38
				1997	\$1.40
				1996	\$1.17
				1995	\$0.50
		75-0000-27103	Refund Interest Revenue	2021	(\$9.88)
				Fund Total:	\$726.81



## Fund Revenue Distribution For Period

From 08-01-2021 To 08-31-2021

District	Fund	Account	Description		Year	Period Revenue
				Distric	t Total:	\$726.81
				Totals by Year:	2021	(\$9.88)
					2020	\$485.12
					2019	\$112.12
					2018	\$48.45
					2017	\$65.46
					2016	\$8.62
					2015	\$3.17
					2014	\$0.10
					2013	\$0.77
					2012	\$1.58
					2011	\$2.12
					2010	\$0.28
					2009	\$0.11
					2008	\$0.13
					2007	\$1.04
					2006	\$0.21
					2005	\$0.22
					2004	\$0.09
					1998	\$2.29
					.000	<b>\$2.20</b>

\$2.21

\$1.83

\$0.77

1997 1996

1995



# Fund Revenue Distribution For Period

District	Fund	Account	Description	Year	Period Revenue
WESTE	RN LANE	AMBULANCE DISTRICT			
	65-0000	WESTERN LANE AMBULANCE DIST	RICT		
		65-0000-27101	Revenue	2020	\$2,277.11
				2019	\$474.19
				2018	\$187.71
				2017	\$249.32
				2016	\$28.99
				2015	\$10.18
				2014	\$0.34
				2013	\$2.40
				2012	\$4.72
				2011	\$4.48
				2010	\$0.55
				2009	\$0.22
				2008	\$0.24
				2007	\$1.37
				2006	\$0.26
				2005	\$0.26
				2004	\$0.08
				1998	\$1.84
				1997	\$1.66
				1996	\$1.35
				1995	\$0.58
		65-0000-27102	Interest Revenue	2020	\$65.03
				2019	\$66.68
				2018	\$45.80
				2017	\$65.82
				2016	\$12.39
				2015	\$5.15
				2014	\$0.17
				2013	\$1.36
				2012	\$2.95
				2011	\$3.12
				2010	\$0.42
				2009	\$0.19
				2008	\$0.20
				2007	\$1.36
				2006	\$0.27
				2005	\$0.30
				2004	\$0.10
				1998	\$2.82
				1997	\$2.86
				1996	\$2.42
				1995	\$1.07
		65-0000-27103	Refund Interest Revenue	2021	(\$47.67)
				Fund Total:	\$3,480.66



#### Fund Revenue Distribution For Period

From 08-01-2021 To 08-31-2021

District Fund Description **Period Revenue** Account Year **District Total:** \$3,480.66 Totals by Year: 2021 (\$47.67)2020 \$2,342.14 2019 \$540.87 2018 \$233.51 2017 \$315.14 2016 \$41.38 2015 \$15.33 2014 \$0.51 2013 \$3.76

2012

2011

2010

2009

2008

2007

2006

2005

2004

1998

1997

1996

1995

\$7.67

\$7.60

\$0.97

\$0.41

\$0.44

\$2.73

\$0.53

\$0.56

\$0.18

\$4.66

\$4.52

\$3.77

\$1.65



# LANE COUNTY

# Fund Revenue Distribution For Period

From 08-01-2021 To 08-31-2021

DRESON			11011100-01-2021 10 00-31-2021			
District	Fund	Account	Description		Year	Period Revenue
DEARBO	ORN ISL	AND WATER CONTROL DISTRICT				
	68-901	DEARBORN ISLAND WATER CON	TROL DISTRICT			
		68-9010-27101	Revenue		2020	\$6.91
					2019	\$1.46
					2018	\$0.61
					2017	\$0.86
					2016	\$0.15
					2015	\$0.05
					2013	\$0.01
					2012	\$0.03
					2011	\$0.04
		68-9010-27102	Interest Revenue		2020	\$0.20
					2019	\$0.22
					2018	\$0.14
					2017	\$0.19
					2016	\$0.03
					2013	\$0.01
					2012	\$0.02
					2011	\$0.04
		68-9010-27103	Refund Interest Revenue		2021	(\$0.15)
				Fund	d Total:	\$10.82
				Distric	t Total:	\$10.82
				Totals by Year:	2021	(\$0.15)
					2020	\$7.11
					2019	\$1.68
					2018	\$0.75
					2017	\$1.05
					2016	\$0.18
					2015	\$0.05
					2013	\$0.02
					2012	\$0.05
					2012	\$0.08
					2011	φυ.υδ



## Fund Revenue Distribution For Period

District	Fund	Account	Description		Year	Period Revenue
DEXTER	SANITA	RY DISTRICT				
	74-0000	DEXTER SANITARY DISTRICT				
		74-0000-27101	Revenue		2020	\$18.32
					2019	\$4.08
					2018	\$1.38
					2015	\$0.06
					2013	\$0.02
					2012	\$0.03
					2011	\$0.04
					2007	\$0.04
					1998	\$0.02
					1997	\$0.01
					1996	\$0.01
					1995	\$0.01
		74-0000-27102	Interest Revenue		2020	\$0.52
					2019	\$0.58
					2018	\$0.31
					2015	\$0.02
					2013	\$0.01
					2012	\$0.02
					2011	\$0.03
					2007	\$0.03
					2006	\$0.01
					1998	\$0.03
					1997	\$0.02
					1996	\$0.02
			5.4.44		1995	\$0.01
		74-0000-27103	Refund Interest Revenue		2021	(\$0.38)
				Fund	d Total:	\$25.25
				Distric	t Total:	\$25.25
				Totals by Year:	2021	(\$0.38)
					2020	\$18.84
					2019	\$4.66
					2018	\$1.69
					2015	\$0.08
					2013	\$0.03
					2012	\$0.05
					2012	\$0.07
					2017	\$0.07 \$0.07
					2006	\$0.01
					1998	\$0.05
					1997	\$0.03
					1996	\$0.03
					1995	\$0.02



# LANE COUNTY

# Fund Revenue Distribution For Period

District	Fund	Account	Description		Year	Period Revenue
FERTILE	DISTRIC	CT IMPROVEMENT				
	68-6830	FERTILE DISTRICT IMPROVEMENT				
		68-6830-27101	Revenue		2020	\$2.18
					2019	\$0.47
					2018	\$0.20
					2017	\$0.28
					2016	\$0.01
					1998	\$0.01
					1997	\$0.01
		68-6830-27102	Interest Revenue		2020	\$0.02
					2019	\$0.07
					2018	\$0.03
					2017	\$0.03
					1998	\$0.01
					1997	\$0.01
		68-6830-27103	Refund Interest Revenue		2021	(\$0.04)
				Fund	Total:	\$3.29
				District	Total:	\$3.29
				Totals by Year:	2021	(\$0.04)
					2020	\$2.20
					2019	\$0.54
					2018	\$0.23
					2017	\$0.31
					2016	\$0.01
					1998	\$0.02
					1997	\$0.02



# LANE COUNTY

# Fund Revenue Distribution For Period

District	Fund	Account	Description	Year	Period Revenue
M S PAF	RK COMI	MUNITY RELATIONS PROGR	АМ		
	57-0000	M S PARK COMMUNITY	RELATIONS FEE		
		57-0000-27101	Revenue	2020	\$65.07
				2019	\$13.76
				2018	\$5.71
				2017	\$7.59
				2016	\$0.90
				2015	\$0.37
				2014	\$0.01
				2013	\$0.09
				2012	\$0.20
				2011	\$0.25
				2010	\$0.04
				2009	\$0.01
				2008	\$0.02
				2007	\$0.12
				2006	\$0.03
				2005	\$0.03
				2004	\$0.02
				1998	\$0.20
				1997	\$0.19
				1996	\$0.14
				1995	\$0.06
		57-0000-27102	Interest Revenue	2020	\$1.84
				2019	\$1.94
				2018	\$1.41
				2017	\$2.00
				2016	\$0.39
				2015	\$0.19
				2013	\$0.05
				2012	\$0.12
				2011	\$0.17
				2010	\$0.03
				2009	\$0.01
				2008	\$0.02
				2007	\$0.13
				2006	\$0.03
				2005	\$0.03
				2004	\$0.02
				1998	\$0.31
				1997	\$0.33
				1996	\$0.25
				1995	\$0.12
		57-0000-27103	Refund Interest Revenue	2021	(\$1.42)
				Fund Total:	\$102.78



## LANE COUNTY

#### Fund Revenue Distribution For Period

From 08-01-2021 To 08-31-2021

District Fund Description Year **Period Revenue** Account **District Total:** \$102.78 Totals by Year: 2021 (\$1.42)2020 \$66.91 2019 \$15.70 2018 \$7.12 2017 \$9.59 2016 \$1.29 2015 \$0.56 2014 \$0.01 2013 \$0.14 2012 \$0.32 \$0.42 2011 2010 \$0.07 2009 \$0.02 2008 \$0.04 2007 \$0.25 2006 \$0.06 2005 \$0.06 2004 \$0.04 1998 \$0.51

1997

1996

1995

\$0.52

\$0.39

\$0.18



## Fund Revenue Distribution For Period

District	Fund	Account	Description	Year	Period Revenue
COBURG	G URBAN	N RENEWAL DISTRICT			
	50-5006	COBURG URBAN RENE	EWAL AGENCY		
		50-5006-27101	Revenue	2020	\$558.46
				2019	\$118.19
				2018	\$48.27
				2017	\$62.59
				2016	\$7.08
				2015	\$1.83
				2014	\$0.08
				2013	\$0.38
				2012	\$1.18
				2011	\$1.59
				2010	\$0.21
				2009	\$0.10
				2008	\$0.11
				2007	\$0.81
				2006	\$0.15
				2005	\$0.18
				2004	\$0.07
	50-5006-	50-5006-27102	Interest Revenue	2020	\$15.94
				2019	\$16.59
				2018	\$11.75
				2017	\$16.50
				2016	\$3.02
				2015	\$0.93
				2014	\$0.03
				2013	\$0.22
				2012	\$0.73
				2011	\$1.09
				2010	\$0.15
				2009	\$0.08
				2008	\$0.09
				2007	\$0.80
				2006	\$0.15
				2005	\$0.20
				2004	\$0.08
		50-5006-27103	Refund Interest Revenue	2021	(\$12.05)
				Fund Total:	\$857.58



## Fund Revenue Distribution For Period

From 08-01-2021 To 08-31-2021

strict	Fund	Account	Description	Year	Period Revenue
				District Total	: \$857.58
				Totals by Year: 2021	(\$12.05)
				2020	\$574.40
				2019	\$134.78
				2018	\$60.02
				2017	\$79.09
				2016	\$10.10
				2015	\$2.76
				2014	\$0.11
				2013	\$0.60
				2012	\$1.91
				2011	
				2010	\$0.36
				2009	
				2008	\$0.20
				2007	

\$0.30

\$0.38

\$0.15

2006 2005

2004



## Fund Revenue Distribution For Period

District Fu	nd Account	Description	Year	Period Revenue
CRESWELL	URBAN RENEWAL DISTRICT			
50-	-5160 CRESWELL URBAN R	ENEWAL		
	50-5160-27101	Revenue	2020	\$25.68
	50-5160-27102	Interest Revenue	2020	\$0.72
	50-5160-27103	Refund Interest Revenue	2021	(\$0.03)
			Fund Total:	\$26.37
			District Total:	\$26.37
			Totals by Year: 2021	(\$0.03)
			2020	\$26.40



# Fund Revenue Distribution For Period

District	Fund	Account	Description	Year	Period Revenue
EUGENI	E URBAN	RENEWAL DOWNTOWN			
	50-5031	EUGENE URBAN RENEWAL DOWN	TOWN		
		50-5031-27101	Revenue	2020	\$3,576.43
				2019	\$737.03
				2018	\$310.19
				2017	\$371.37
				2016	\$44.32
				2015	\$15.23
				2014	\$0.50
				2013	\$3.44
				2012	\$6.75
				2011	\$9.22
				2010	\$1.11
				2009	\$0.46
				2008	\$0.53
				2007	\$4.32
				2006	\$0.82
				2005	\$0.89
				2004	\$0.49
				1998	\$9.88
				1997	\$10.06
				1996	\$11.19
				1995	\$4.49
		50-5031-27102	Interest Revenue	2020	\$102.09
				2019	\$103.57
				2018	\$75.67
				2017	\$98.02
				2016	\$18.97
				2015	\$7.70
				2014	\$0.24
				2013	\$1.95
				2012	\$4.24
				2011	\$6.45
				2010	\$0.85
				2009	\$0.38
				2008	\$0.50
				2007	\$4.29
				2006	\$0.87
				2005	\$1.01
				2004	\$0.59
				1998	\$15.11
				1997	\$17.32
				1996	\$19.99
				1995	\$8.30
		50-5031-27103	Refund Interest Revenue	2021	(\$76.32)
				Fund Total:	\$5,530.51



## LANE COUNTY

#### Fund Revenue Distribution For Period

From 08-01-2021 To 08-31-2021

District Fund Description **Period Revenue** Account Year **District Total:** \$5,530.51 Totals by Year: 2021 (\$76.32)2020 \$3,678.52 2019 \$840.60 2018 \$385.86 2017 \$469.39 2016 \$63.29 2015 \$22.93 2014 \$0.74 2013 \$5.39 2012 \$10.99 2011 \$15.67 2010 \$1.96 2009 \$0.84 2008 \$1.03 2007 \$8.61 2006 \$1.69 2005 \$1.90 2004 \$1.08

1998

1997

1996

1995

\$24.99

\$27.38

\$31.18

\$12.79



# Fund Revenue Distribution For Period

District	Fund	Account	Description	Year	Period Revenue
EUGENI	E URBAN	RENEWAL RIVERFRONT			
	50-5033	3 EUGENE URBAN RENEWAL RIVERI	FRONT		
		50-5033-27101	Revenue	2020	\$4,250.38
				2019	\$799.56
				2018	\$287.70
				2017	\$379.97
				2016	\$41.37
				2015	\$11.49
				2014	\$0.32
				2013	\$2.27
				2012	\$3.48
				2011	\$4.26
				2010	\$0.48
				2009	\$0.19
				2008	\$0.19
				2007	\$1.42
				2006	\$0.27
				2005	\$0.27
				2004	\$0.12
				1998	\$2.88
				1997	\$2.72
				1996	\$3.35
				1995	\$1.33
		50-5033-27102	Interest Revenue	2020	\$121.35
				2019	\$112.39
				2018	\$70.21
				2017	\$100.29
				2016	\$17.70
				2015	\$5.78
				2014	\$0.16
				2013	\$1.29
				2012	\$2.19
				2011	\$2.97
				2010	\$0.37
				2009	\$0.16
				2008	\$0.18
				2007	\$1.41
				2006	\$0.29
				2005	\$0.31
				2004	\$0.15
				1998	\$4.40
				1997	\$4.68
				1996	\$5.99
		E0 E022 27402	Defined Interest Devenue	1995	\$2.47
		50-5033-27103	Refund Interest Revenue	2021	(\$77.54)
				Fund Total:	\$6,171.22



## LANE COUNTY

#### Fund Revenue Distribution For Period

From 08-01-2021 To 08-31-2021

District Fund Description **Period Revenue** Account Year **District Total:** \$6,171.22 Totals by Year: 2021 (\$77.54) 2020 \$4,371.73 2019 \$911.95 2018 \$357.91 2017 \$480.26 2016 \$59.07 2015 \$17.27 2014 \$0.48 2013 \$3.56 2012 \$5.67 2011 \$7.23 2010 \$0.85 2009 \$0.35 2008 \$0.37 2007 \$2.83 2006 \$0.56 2005 \$0.58 2004 \$0.27

1998

1997

1996

1995

\$7.28

\$7.40

\$9.34

\$3.80



## Fund Revenue Distribution For Period

District	Fund	Account	Description		Year	Period Revenue
EUGENE	URBAN	RENEWAL SL DOWNTOWN				
	50-5032	EUGENE URBAN RENEWAL SPECIA	L LEVY - DOWNTOWN			
		50-5032-27101	Revenue		1998	\$9.45
					1997	\$8.66
		50-5032-27102	Interest Revenue		1998	\$14.44
					1997	\$14.92
				Fund	Total:	\$47.47
				District	Total:	\$47.47
			To	otals by Year:	1998	\$23.89
					1997	\$23.58



## Fund Revenue Distribution For Period

District Fund	Account	Description	Year	Period Revenue
EUGENE URBAN	N RENEWAL SL RIVERFRONT			
50-503	4 EUGENE URBAN RENEWAL SPEC	IAL LEVY - RIVERFRONT		
	50-5034-27101	Revenue	1997	\$2.31
	50-5034-27102	Interest Revenue	1997	\$3.98
			Fund Total:	\$6.29
			District Total:	\$6.29
			Totals by Year: 1997	\$6.29



## Fund Revenue Distribution For Period

From 08-01-2021 To 08-31-2021

District Fund	d Account	Description	Year	Period Revenue
SPRINGFIELD	ECONOMIC DEVELOPMENT AC	BENCY		
50-5	056 SPRINGFIELD DOWNTOW	N URBAN RENEWAL		
	50-5056-27101	Revenue	2020	\$1,167.23
			2019	\$233.42
			2018	\$93.65
			2017	\$88.88
			2016	\$7.95
			2015	\$2.54
			2014	\$0.11
			2013	\$0.49
			2012	\$0.56
			2011	\$0.85
			2010	\$0.11
			2009	\$0.05
			2008	\$0.04
	50-5056-27102	Interest Revenue	2020	\$33.34
			2019	\$32.80
			2018	\$22.84
			2017	\$23.48
			2016	\$3.38
			2015	\$1.28
			2014	\$0.05
			2013	\$0.28
			2012	\$0.35
			2011	\$0.60
			2010	\$0.08
			2009	\$0.05
			2008	\$0.03
	50-5056-27103	Refund Interest Revenue	2021	(\$23.67)
			Fund Total:	\$1,690.77
50-5		EWAL		
	50-5057-27101	Revenue	2020	\$1,478.29
			2019	\$297.86
			2018	\$125.46
			2017	\$151.81
			2016	\$18.46
			2015	\$18.46 \$6.32
			2015 2014	\$18.46 \$6.32 \$0.20
			2015 2014 2013	\$18.46 \$6.32 \$0.20 \$1.32
			2015 2014 2013 2012	\$18.46 \$6.32 \$0.20 \$1.32 \$2.63
			2015 2014 2013 2012 2011	\$18.46 \$6.32 \$0.20 \$1.32 \$2.63 \$1.36
			2015 2014 2013 2012 2011 2010	\$18.46 \$6.32 \$0.20 \$1.32 \$2.63 \$1.36 \$0.16
			2015 2014 2013 2012 2011 2010 2009	\$18.46 \$6.32 \$0.20 \$1.32 \$2.63 \$1.36 \$0.16 \$0.07
			2015 2014 2013 2012 2011 2010 2009 2008	\$18.46 \$6.32 \$0.20 \$1.32 \$2.63 \$1.36 \$0.16 \$0.07 \$0.10
			2015 2014 2013 2012 2011 2010 2009 2008 2007	\$18.46 \$6.32 \$0.20 \$1.32 \$2.63 \$1.36 \$0.16 \$0.07 \$0.10 \$0.79
			2015 2014 2013 2012 2011 2010 2009 2008 2007 2006	\$18.46 \$6.32 \$0.20 \$1.32 \$2.63 \$1.36 \$0.16 \$0.07 \$0.10 \$0.79 \$0.09
			2015 2014 2013 2012 2011 2010 2009 2008 2007 2006 2005	\$18.46 \$6.32 \$0.20 \$1.32 \$2.63 \$1.36 \$0.16 \$0.07 \$0.10 \$0.79 \$0.09 \$0.04
	50-5057-27102	Interest Revenue	2015 2014 2013 2012 2011 2010 2009 2008 2007 2006 2005 2020	\$18.46 \$6.32 \$0.20 \$1.32 \$2.63 \$1.36 \$0.16 \$0.07 \$0.10 \$0.79 \$0.09 \$0.04 \$42.21
	50-5057-27102	Interest Revenue	2015 2014 2013 2012 2011 2010 2009 2008 2007 2006 2005 2020	\$18.46 \$6.32 \$0.20 \$1.32 \$2.63 \$1.36 \$0.16 \$0.07 \$0.10 \$0.79 \$0.09 \$0.04 \$42.21 \$41.87
	50-5057-27102	Interest Revenue	2015 2014 2013 2012 2011 2010 2009 2008 2007 2006 2005 2020 2019 2018	\$18.46 \$6.32 \$0.20 \$1.32 \$2.63 \$1.36 \$0.16 \$0.07 \$0.10 \$0.79 \$0.09 \$0.04 \$42.21 \$41.87 \$30.62
	50-5057-27102	Interest Revenue	2015 2014 2013 2012 2011 2010 2009 2008 2007 2006 2005 2020 2019 2018 2017	\$18.46 \$6.32 \$0.20 \$1.32 \$2.63 \$1.36 \$0.16 \$0.07 \$0.10 \$0.79 \$0.09 \$0.04 \$42.21 \$41.87 \$30.62 \$40.05
	50-5057-27102	Interest Revenue	2015 2014 2013 2012 2011 2010 2009 2008 2007 2006 2005 2020 2019 2018	\$18.46 \$6.32 \$0.20 \$1.32 \$2.63 \$1.36 \$0.16 \$0.07 \$0.10 \$0.79 \$0.09 \$0.04 \$42.21 \$41.87 \$30.62

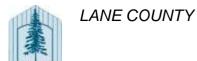
Page 1



# LANE COUNTY

## Fund Revenue Distribution For Period

District Fund	Account	Description	Year	Period Revenue
	50-5057-27102	Interest Revenue	2014	\$0.10
			2013	\$0.75
			2012	\$1.65
			2011	\$0.96
			2010	\$0.12
			2009	\$0.06
			2008	\$0.09
			2007	\$0.78
			2006	\$0.10
			2005	\$0.05
	50-5057-27103	Refund Interest Revenue	2021	(\$30.90)
			Fund Total:	\$2,224.52
			District Total:	\$3,915.29
			Totals by Year: 2021	(\$54.57)
			2020	\$2,721.07
			2019	\$605.95
			2018	\$272.57
			2017	\$304.22
			2016	\$37.67
			2015	\$13.31
			2014	\$0.46
			2013	\$2.84
			2012	\$5.19
			2011	\$3.77
			2010	\$0.47
			2009	\$0.23
			2008	\$0.26
			2007	\$1.57
			2006	\$0.19
			2005	\$0.09



# Fund Revenue Distribution For Period

\$16	District	Fund	Account	Description	Ye	ear	Period Revenue
\$70-5043-27101 Revenue 2020 \$78 2019 \$16 2016 \$6 2017 \$77 2016 \$6 2017 \$77 2014 \$78 2019 \$16 2016 \$16 2015 \$18 2015 \$18 2014 \$18 2013 \$18 2012 \$18 2010 \$18 2010 \$18 2010 \$18 2010 \$18 2010 \$18 2010 \$18 2010 \$18 2010 \$18 2010 \$18 2010 \$18 2010 \$18 2010 \$18 2010 \$18 2010 \$18 2010 \$18 2010 \$18 2010 \$18 2010 \$18 2010 \$18 2010 \$18 2010 \$18 2010 \$18 2010 \$18 2010 \$18 2010 \$18 2010 \$18 2010 \$18 2010 \$18 2010 \$18 2010 \$18 2010 \$18 2010 \$18 2010 \$18 2010 \$18 2010 \$18 2010 \$18 2010 \$18 2010 \$18 2010 \$18 2010 \$10 2010 \$10 2010 \$10 2010 \$10 2010 \$10 2010 \$10 2010 \$10 2010 \$10 2010 \$10 2010 \$10 2010 \$10 2010 \$10 2010 \$10 2010 \$10 2010 \$10 2010 \$10 2010 \$10 2010 \$10 2010 \$10 2010 \$10 2010 \$10 2010 \$10 2010 \$10 2010 \$10 2010 \$10 2010 \$10 2010 \$10 2010 \$10 2010 \$10 2010 \$10 2010 \$10 2010 \$10 2010 \$10 2010 \$10 2010 \$10 2010 \$10 2010 \$10 2010 \$10 2010 \$10 2010 \$10 2010 \$10 2010 \$10 2010 \$10 2010 \$10 2010 \$10 2010 \$10 2010 \$10 2010 \$10 2010 \$10 2010 \$10 2010 \$10 2010 \$10 2010 \$10 2010 \$10 2010 \$10 2010 \$10 2010 \$10 2010 \$10 2010 \$10 2010 \$10 2010 \$10 2010 \$10 2010 \$10 2010 \$10 2010 \$10 2010 \$10 2010 \$10 2010 \$10 2010 \$10 2010 \$10 2010 \$10 2010 \$10 2010 \$10 2010 \$10 2010 \$10 2010 \$10 2010 \$10 2010 \$10 2010 \$10 2010 \$10 2010 \$10 2010 \$10 2010 \$10 2010 \$10 2010 \$10 2010 \$10 2010 \$10 2010 \$10 2010 \$10 2010 \$10 2010 \$10 2010 \$10 2010 \$10 2010 \$10 2010 \$10 2010 \$10 2010 \$10 2010 \$10 2010 \$10 2010 \$10 2010 \$10 2010 \$10 2010 \$10 2010 \$10 2010 \$10 2010 \$10 2010 \$10 2010 \$10 2010 \$10 2010 \$10 2010 \$10 2010 \$10 2010 \$10 2010 \$10 2010 \$10 2010 \$10 2010 \$10 2010 \$10 2010 \$10 2010 \$10 2010 \$10 2010 \$10 2010 \$10 2010 \$10 2010 \$10 2010 \$10 2010 \$10 2010 \$10 2010 \$10 2010 \$10 2010 \$10 2010 \$10 2010 \$10 2010 \$10 2010 \$10 2010 \$10 2010 \$10 2010 \$10 2010 \$10 2010 \$10 2010 \$10 2010 \$10 2010 \$10 2010 \$10 2010 \$10 2010 \$10 2010 \$10 2010 \$10 2010 \$10 2010 \$10 2010 \$10 2010 \$10 2010 \$10 2010 \$10 2010 \$10 2010 \$10 2010 \$10 2010 \$10 2010 \$10 2010 \$10 2010 \$10 2010 \$10 2010 \$10 2010 \$10 2010 \$10 2010 \$10 2010 \$10 2010 \$10 2010 \$10 2010 \$10 2010 \$10 2010 \$10	URBAN	RENEWA	AL AGENCY OF CITY OF FLORENCE				
\$16		50-5043	FLORENCE URBAN RENEWAL				
2018   \$6   2017   \$7, \$7, \$1, \$2, \$2, \$2, \$3, \$4, \$4, \$4, \$4, \$4, \$4, \$4, \$4, \$4, \$4			50-5043-27101	Revenue	20	020	\$782.77
2017   \$7   2016   \$   \$   2015   \$   \$   2014   \$   \$   2013   \$   \$   2012   \$   2010   \$   \$   2010   \$   \$   2010   \$   \$   2010   \$   2000   \$   2000   \$   2000   \$   2000   \$   2000   \$   2000   \$   2000   \$   2000   \$   2000   \$   2000   \$   2000   \$   2000   \$   2000   \$   2000   \$   2000   \$   2000   \$   2000   \$   2000   \$   2000   \$   2000   \$   2000   \$   2000   \$   2000   \$   2000   \$   2000   \$   2000   \$   2000   \$   2000   \$   2000   \$   2000   \$   2000   \$   2000   \$   2000   \$   2000   \$   2000   \$   2000   \$   2000   \$   2000   \$   2000   \$   2000   \$   2000   \$   2000   \$   2000   \$   2000   \$   2000   \$   2000   \$   2000   \$   2000   \$   2000   \$   2000   \$   2000   \$   2000   \$   2000   \$   2000   \$   2000   \$   2000   \$   2000   \$   2000   \$   2000   \$   2000   \$   2000   \$   2000   \$   2000   \$   2000   \$   2000   \$   2000   \$   2000   \$   2000   \$   2000   \$   2000   \$   2000   \$   2000   \$   2000   \$   2000   \$   2000   \$   2000   \$   2000   \$   2000   \$   2000   \$   2000   \$   2000   \$   2000   \$   2000   \$   2000   \$   2000   \$   2000   \$   2000   \$   2000   \$   2000   \$   2000   \$   2000   \$   2000   \$   2000   \$   2000   \$   2000   \$   2000   \$   2000   \$   2000   \$   2000   \$   2000   \$   2000   \$   2000   \$   2000   \$   2000   \$   2000   \$   2000   \$   2000   \$   2000   \$   2000   \$   2000   \$   2000   \$   2000   \$   2000   \$   2000   \$   2000   \$   2000   \$   2000   \$   2000   \$   2000   \$   2000   \$   2000   \$   2000   \$   2000   \$   2000   \$   2000   \$   2000   \$   2000   \$   2000   \$   2000   \$   2000   \$   2000   \$   2000   \$   2000   \$   2000   \$   2000   \$   2000   \$   2000   \$   2000   \$   2000   \$   2000   \$   2000   \$   2000   \$   2000   \$   2000   \$   2000   \$   2000   \$   2000   \$   2000   \$   2000   \$   2000   \$   2000   \$   2000   \$   2000   \$   2000   \$   2000   \$   2000   \$   2000   \$   2000   \$   2000   \$   2000   \$   2000   \$   2000   \$   2000   \$   2000   \$   2000   \$   2000   \$   2000   \$   2000   \$   2000   \$   2000   \$   2000   \$   2000   \$   2000   \$   20					20	019	\$161.17
2016   \$   \$   \$   \$   \$   \$   \$   \$   \$							\$63.25
\$ 2015 \$ \$ 2014 \$ \$ 2013 \$ \$ 2012 \$ \$ 2012 \$ \$ 2011 \$ \$ 2011 \$ \$ 2011 \$ \$ 2011 \$ \$ 2011 \$ \$ 2009 \$ \$ 2008 \$ \$ 2007 \$ \$ 2019 \$ 22 \$ 2018 \$ \$ 1 \$ 2017 \$ \$ 1 \$ 2015 \$ \$ \$ 2015 \$ \$ \$ 2015 \$ \$ \$ 2015 \$ \$ \$ 2015 \$ \$ \$ 2015 \$ \$ \$ 2015 \$ \$ \$ 2015 \$ \$ \$ 2015 \$ \$ \$ 2015 \$ \$ \$ 2015 \$ \$ \$ 2015 \$ \$ \$ \$ 2015 \$ \$ \$ \$ 2015 \$ \$ \$ \$ 2015 \$ \$ \$ \$ \$ 2015 \$ \$ \$ \$ \$ 2015 \$ \$ \$ \$ \$ \$ 2015 \$ \$ \$ \$ \$ \$ 2015 \$ \$ \$ \$ \$ \$ 2015 \$ \$ \$ \$ \$ \$ \$ 2015 \$ \$ \$ \$ \$ \$ \$ \$ \$ \$ \$ \$ \$ \$ \$ \$ \$ \$ \$							\$74.67
2014   \$ 2013   \$ 2012   \$ 2012   \$ 2011   \$ 2010   \$ 2009   \$ 2009   \$ 2008   \$ 2007   \$ 2007   \$ 2007   \$ 2007   \$ 2007   \$ 2007   \$ 2007   \$ 2007   \$ 2007   \$ 2007   \$ 2007   \$ 2007   \$ 2007   \$ 2007   \$ 2007   \$ 2007   \$ 2007   \$ 2007   \$ 2007   \$ 2007   \$ 2007   \$ 2007   \$ 2007   \$ 2007   \$ 2007   \$ 2007   \$ 2007   \$ 2007   \$ 2007   \$ 2007   \$ 2007   \$ 2007   \$ 2007   \$ 2007   \$ 2007   \$ 2007   \$ 2007   \$ 2007   \$ 2007   \$ 2007   \$ 2007   \$ 2007   \$ 2007   \$ 2007   \$ 2007   \$ 2007   \$ 2007   \$ 2007   \$ 2007   \$ 2007   \$ 2007   \$ 2007   \$ 2007   \$ 2007   \$ 2007   \$ 2007   \$ 2007   \$ 2007   \$ 2007   \$ 2007   \$ 2007   \$ 2007   \$ 2007   \$ 2007   \$ 2007   \$ 2007   \$ 2007   \$ 2007   \$ 2007   \$ 2007   \$ 2007   \$ 2007   \$ 2007   \$ 2007   \$ 2007   \$ 2007   \$ 2007   \$ 2007   \$ 2007   \$ 2007   \$ 2007   \$ 2007   \$ 2007   \$ 2007   \$ 2007   \$ 2007   \$ 2007   \$ 2007   \$ 2007   \$ 2007   \$ 2007   \$ 2007   \$ 2007   \$ 2007   \$ 2007   \$ 2007   \$ 2007   \$ 2007   \$ 2007   \$ 2007   \$ 2007   \$ 2007   \$ 2007   \$ 2007   \$ 2007   \$ 2007   \$ 2007   \$ 2007   \$ 2007   \$ 2007   \$ 2007   \$ 2007   \$ 2007   \$ 2007   \$ 2007   \$ 2007   \$ 2007   \$ 2007   \$ 2007   \$ 2007   \$ 2007   \$ 2007   \$ 2007   \$ 2007   \$ 2007   \$ 2007   \$ 2007   \$ 2007   \$ 2007   \$ 2007   \$ 2007   \$ 2007   \$ 2007   \$ 2007   \$ 2007   \$ 2007   \$ 2007   \$ 2007   \$ 2007   \$ 2007   \$ 2007   \$ 2007   \$ 2007   \$ 2007   \$ 2007   \$ 2007   \$ 2007   \$ 2007   \$ 2007   \$ 2007   \$ 2007   \$ 2007   \$ 2007   \$ 2007   \$ 2007   \$ 2007   \$ 2007   \$ 2007   \$ 2007   \$ 2007   \$ 2007   \$ 2007   \$ 2007   \$ 2007   \$ 2007   \$ 2007   \$ 2007   \$ 2007   \$ 2007   \$ 2007   \$ 2007   \$ 2007   \$ 2007   \$ 2007   \$ 2007   \$ 2007   \$ 2007   \$ 2007   \$ 2007   \$ 2007   \$ 2007   \$ 2007   \$ 2007   \$ 2007   \$ 2007   \$ 2007   \$ 2007   \$ 2007   \$ 2007   \$ 2007   \$ 2007   \$ 2007   \$ 2007   \$ 2007   \$ 2007   \$ 2007   \$ 2007   \$ 2007   \$ 2007   \$ 2007   \$ 2007   \$ 2007   \$ 2007   \$ 2007   \$ 2007   \$ 2007   \$ 2007   \$ 2007   \$ 2007   \$ 2007   \$ 2007   \$ 2007   \$ 2007   \$ 2007   \$ 2007   \$ 2007   \$ 2007   \$ 2007   \$ 2							\$7.41
\$ 2013 \$ \$ 2012 \$ \$ 2011 \$ \$ 2010 \$ \$ 2009 \$ \$ 2009 \$ \$ 2009 \$ \$ 2007 \$ \$ 2018 \$ \$ 2118 \$ \$ 2017 \$ \$ 2018 \$ \$ 2018 \$ \$ 2018 \$ \$ 2016 \$ \$ 2016 \$ \$ 2015 \$ \$ 2014 \$ \$ 2014 \$ \$ 2016 \$ \$ 2016 \$ \$ 2016 \$ \$ 2016 \$ \$ 2016 \$ \$ 2016 \$ \$ 2016 \$ \$ 2016 \$ \$ 2016 \$ \$ 2016 \$ \$ 2016 \$ \$ 2016 \$ \$ 2016 \$ \$ 2016 \$ \$ 2016 \$ \$ 2016 \$ \$ 2016 \$ \$ 2016 \$ \$ 2016 \$ \$ 2016 \$ \$ 2016 \$ \$ 2016 \$ \$ 2016 \$ \$ 2016 \$ \$ 2016 \$ \$ 2016 \$ \$ 2016 \$ \$ 2016 \$ \$ 2016 \$ \$ 2016 \$ \$ 2016 \$ \$ 2016 \$ \$ 2016 \$ \$ 2016 \$ \$ 2016 \$ \$ 2016 \$ \$ 2016 \$ \$ 2016 \$ \$ 2016 \$ \$ 2016 \$ \$ 2015 \$ \$ \$ 2016 \$ \$ 2015 \$ \$ \$ 2016 \$ \$ 2016 \$ \$ 2015 \$ \$ \$ 2016 \$ \$ 2015 \$ \$ \$ 2016 \$ \$ 2015 \$ \$ \$ 2016 \$ \$ 2015 \$ \$ \$ 2016 \$ \$ \$ 2015 \$ \$ \$ 2016 \$ \$ \$ 2015 \$ \$ \$ \$ 2016 \$ \$ \$ 2015 \$ \$ \$ \$ 2016 \$ \$ \$ \$ \$ \$ 2016 \$ \$ \$ \$ \$ \$ \$ \$ \$ \$ \$ \$ \$ \$ \$ \$ \$ \$ \$							\$2.42
2012   \$ 2011   \$ 2010   \$ 2009   \$ 2008   \$ 2008   \$ 2007   \$ 2009   \$ 2008   \$ 2007   \$ 2009   \$ 2008   \$ 2007   \$ 2019   \$ 2019   \$ 2019   \$ 2019   \$ 2019   \$ 2019   \$ 2019   \$ 2019   \$ 2019   \$ 2019   \$ 2019   \$ 2019   \$ 2019   \$ 2019   \$ 2019   \$ 2019   \$ 2019   \$ 2019   \$ 2019   \$ 2019   \$ 2019   \$ 2019   \$ 2019   \$ 2019   \$ 2019   \$ 2019   \$ 2019   \$ 2019   \$ 2019   \$ 2019   \$ 2019   \$ 2019   \$ 2019   \$ 2019   \$ 2019   \$ 2019   \$ 2019   \$ 2019   \$ 2019   \$ 2019   \$ 2019   \$ 2019   \$ 2019   \$ 2019   \$ 2019   \$ 2019   \$ 2019   \$ 2019   \$ 2019   \$ 2019   \$ 2019   \$ 2019   \$ 2019   \$ 2019   \$ 2019   \$ 2019   \$ 2019   \$ 2019   \$ 2019   \$ 2019   \$ 2019   \$ 2019   \$ 2019   \$ 2019   \$ 2019   \$ 2019   \$ 2019   \$ 2019   \$ 2019   \$ 2019   \$ 2019   \$ 2019   \$ 2019   \$ 2019   \$ 2019   \$ 2019   \$ 2019   \$ 2019   \$ 2019   \$ 2019   \$ 2019   \$ 2019   \$ 2019   \$ 2019   \$ 2019   \$ 2019   \$ 2019   \$ 2019   \$ 2019   \$ 2019   \$ 2019   \$ 2019   \$ 2019   \$ 2019   \$ 2019   \$ 2019   \$ 2019   \$ 2019   \$ 2019   \$ 2019   \$ 2019   \$ 2019   \$ 2019   \$ 2019   \$ 2019   \$ 2019   \$ 2019   \$ 2019   \$ 2019   \$ 2019   \$ 2019   \$ 2019   \$ 2019   \$ 2019   \$ 2019   \$ 2019   \$ 2019   \$ 2019   \$ 2019   \$ 2019   \$ 2019   \$ 2019   \$ 2019   \$ 2019   \$ 2019   \$ 2019   \$ 2019   \$ 2019   \$ 2019   \$ 2019   \$ 2019   \$ 2019   \$ 2019   \$ 2019   \$ 2019   \$ 2019   \$ 2019   \$ 2019   \$ 2019   \$ 2019   \$ 2019   \$ 2019   \$ 2019   \$ 2019   \$ 2019   \$ 2019   \$ 2019   \$ 2019   \$ 2019   \$ 2019   \$ 2019   \$ 2019   \$ 2019   \$ 2019   \$ 2019   \$ 2019   \$ 2019   \$ 2019   \$ 2019   \$ 2019   \$ 2019   \$ 2019   \$ 2019   \$ 2019   \$ 2019   \$ 2019   \$ 2019   \$ 2019   \$ 2019   \$ 2019   \$ 2019   \$ 2019   \$ 2019   \$ 2019   \$ 2019   \$ 2019   \$ 2019   \$ 2019   \$ 2019   \$ 2019   \$ 2019   \$ 2019   \$ 2019   \$ 2019   \$ 2019   \$ 2019   \$ 2019   \$ 2019   \$ 2019   \$ 2019   \$ 2019   \$ 2019   \$ 2019   \$ 2019   \$ 2019   \$ 2019   \$ 2019   \$ 2019   \$ 2019   \$ 2019   \$ 2019   \$ 2019   \$ 2019   \$ 2019   \$ 2019   \$ 2019   \$ 2019   \$ 2019   \$ 2019   \$ 2019   \$ 2019   \$ 2019   \$ 2019   \$ 2019   \$ 2							\$0.08
Section   Sect							\$0.52
\$ 2010   \$ 2009   \$ 2008   \$ 2008   \$ 2008   \$ 2007   \$ 2007   \$ 2007   \$ 2007   \$ 2007   \$ 2007   \$ 2007   \$ 2019   \$ 2208   \$ 2019   \$ 2208   \$ 2019   \$ 2208   \$ 2019   \$ 2208   \$ 2019   \$ 2019   \$ 2019   \$ 2019   \$ 2019   \$ 2019   \$ 2019   \$ 2019   \$ 2019   \$ 2019   \$ 2019   \$ 2019   \$ 2019   \$ 2019   \$ 2019   \$ 2019   \$ 2019   \$ 2019   \$ 2019   \$ 2019   \$ 2019   \$ 2019   \$ 2019   \$ 2019   \$ 2019   \$ 2019   \$ 2019   \$ 2019   \$ 2019   \$ 2019   \$ 2019   \$ 2019   \$ 2019   \$ 2019   \$ 2019   \$ 2019   \$ 2019   \$ 2019   \$ 2019   \$ 2019   \$ 2019   \$ 2019   \$ 2019   \$ 2019   \$ 2019   \$ 2019   \$ 2019   \$ 2019   \$ 2019   \$ 2019   \$ 2019   \$ 2019   \$ 2019   \$ 2019   \$ 2019   \$ 2019   \$ 2019   \$ 2019   \$ 2019   \$ 2019   \$ 2019   \$ 2019   \$ 2019   \$ 2019   \$ 2019   \$ 2019   \$ 2019   \$ 2019   \$ 2019   \$ 2019   \$ 2019   \$ 2019   \$ 2019   \$ 2019   \$ 2019   \$ 2019   \$ 2019   \$ 2019   \$ 2019   \$ 2019   \$ 2019   \$ 2019   \$ 2019   \$ 2019   \$ 2019   \$ 2019   \$ 2019   \$ 2019   \$ 2019   \$ 2019   \$ 2019   \$ 2019   \$ 2019   \$ 2019   \$ 2019   \$ 2019   \$ 2019   \$ 2019   \$ 2019   \$ 2019   \$ 2019   \$ 2019   \$ 2019   \$ 2019   \$ 2019   \$ 2019   \$ 2019   \$ 2019   \$ 2019   \$ 2019   \$ 2019   \$ 2019   \$ 2019   \$ 2019   \$ 2019   \$ 2019   \$ 2019   \$ 2019   \$ 2019   \$ 2019   \$ 2019   \$ 2019   \$ 2019   \$ 2019   \$ 2019   \$ 2019   \$ 2019   \$ 2019   \$ 2019   \$ 2019   \$ 2019   \$ 2019   \$ 2019   \$ 2019   \$ 2019   \$ 2019   \$ 2019   \$ 2019   \$ 2019   \$ 2019   \$ 2019   \$ 2019   \$ 2019   \$ 2019   \$ 2019   \$ 2019   \$ 2019   \$ 2019   \$ 2019   \$ 2019   \$ 2019   \$ 2019   \$ 2019   \$ 2019   \$ 2019   \$ 2019   \$ 2019   \$ 2019   \$ 2019   \$ 2019   \$ 2019   \$ 2019   \$ 2019   \$ 2019   \$ 2019   \$ 2019   \$ 2019   \$ 2019   \$ 2019   \$ 2019   \$ 2019   \$ 2019   \$ 2019   \$ 2019   \$ 2019   \$ 2019   \$ 2019   \$ 2019   \$ 2019   \$ 2019   \$ 2019   \$ 2019   \$ 2019   \$ 2019   \$ 2019   \$ 2019   \$ 2019   \$ 2019   \$ 2019   \$ 2019   \$ 2019   \$ 2019   \$ 2019   \$ 2019   \$ 2019   \$ 2019   \$ 2019   \$ 2019   \$ 2019   \$ 2019   \$ 2019   \$ 2019   \$ 2019   \$ 2019   \$ 2019   \$ 2019   \$ 2019   \$ 2							\$0.92
\$ 2009   \$ 2008   \$ 2007   \$ 3 2007   \$ 3 2007   \$ 3 2007   \$ 3 2007   \$ 3 2007   \$ 3 2007   \$ 3 2007   \$ 3 2007   \$ 3 2007   \$ 3 2007   \$ 3 2007   \$ 3 2007   \$ 3 2007   \$ 3 2007   \$ 3 2007   \$ 3 2007   \$ 3 2007   \$ 3 2007   \$ 3 2007   \$ 3 2007   \$ 3 2007   \$ 3 2007   \$ 3 2007   \$ 3 2007   \$ 3 2007   \$ 3 2007   \$ 3 2007   \$ 3 2007   \$ 3 2007   \$ 3 2007   \$ 3 2007   \$ 3 2007   \$ 3 2007   \$ 3 2007   \$ 3 2007   \$ 3 2007   \$ 3 2007   \$ 3 2007   \$ 3 2007   \$ 3 2007   \$ 3 2007   \$ 3 2007   \$ 3 2007   \$ 3 2007   \$ 3 2007   \$ 3 2007   \$ 3 2007   \$ 3 2007   \$ 3 2007   \$ 3 2007   \$ 3 2007   \$ 3 2007   \$ 3 2007   \$ 3 2007   \$ 3 2007   \$ 3 2007   \$ 3 2007   \$ 3 2007   \$ 3 2007   \$ 3 2007   \$ 3 2007   \$ 3 2007   \$ 3 2007   \$ 3 2007   \$ 3 2007   \$ 3 2007   \$ 3 2007   \$ 3 2007   \$ 3 2007   \$ 3 2007   \$ 3 2007   \$ 3 2007   \$ 3 2007   \$ 3 2007   \$ 3 2007   \$ 3 2007   \$ 3 2007   \$ 3 2007   \$ 3 2007   \$ 3 2007   \$ 3 2007   \$ 3 2007   \$ 3 2007   \$ 3 2007   \$ 3 2007   \$ 3 2007   \$ 3 2007   \$ 3 2007   \$ 3 2007   \$ 3 2007   \$ 3 2007   \$ 3 2007   \$ 3 2007   \$ 3 2007   \$ 3 2007   \$ 3 2007   \$ 3 2007   \$ 3 2007   \$ 3 2007   \$ 3 2007   \$ 3 2007   \$ 3 2007   \$ 3 2007   \$ 3 2007   \$ 3 2007   \$ 3 2007   \$ 3 2007   \$ 3 2007   \$ 3 2007   \$ 3 2007   \$ 3 2007   \$ 3 2007   \$ 3 2007   \$ 3 2007   \$ 3 2007   \$ 3 2007   \$ 3 2007   \$ 3 2007   \$ 3 2007   \$ 3 2007   \$ 3 2007   \$ 3 2007   \$ 3 2007   \$ 3 2007   \$ 3 2007   \$ 3 2007   \$ 3 2007   \$ 3 2007   \$ 3 2007   \$ 3 2007   \$ 3 2007   \$ 3 2007   \$ 3 2007   \$ 3 2007   \$ 3 2007   \$ 3 2007   \$ 3 2007   \$ 3 2007   \$ 3 2007   \$ 3 2007   \$ 3 2007   \$ 3 2007   \$ 3 2007   \$ 3 2007   \$ 3 2007   \$ 3 2007   \$ 3 2007   \$ 3 2007   \$ 3 2007   \$ 3 2007   \$ 3 2007   \$ 3 2007   \$ 3 2007   \$ 3 2007   \$ 3 2007   \$ 3 2007   \$ 3 2007   \$ 3 2007   \$ 3 2007   \$ 3 2007   \$ 3 2007   \$ 3 2007   \$ 3 2007   \$ 3 2007   \$ 3 2007   \$ 3 2007   \$ 3 2007   \$ 3 2007   \$ 3 2007   \$ 3 2007   \$ 3 2007   \$ 3 2007   \$ 3 2007   \$ 3 2007   \$ 3 2007   \$ 3 2007   \$ 3 2007   \$ 3 2007   \$ 3 2007   \$ 3 2007   \$ 3 2007   \$ 3 2007   \$ 3 2007   \$ 3 20							\$1.36 \$0.16
Section							\$0.16 \$0.06
So-5043-27102   Interest Revenue   2007   \$							\$0.05
Interest Revenue   2020   \$2							\$0.21
2019   \$2 2018   \$1 2017   \$1 2016   \$ 2015   \$ 2015   \$ 2014   \$ 2013   \$ 2014   \$ 2013   \$ 2012   \$ 2011   \$ 2010   \$ 2011   \$ 2010   \$ 2009   \$ 2008   \$ 2008   \$ 2008   \$ 2008   \$ 2007   \$ 2008   \$ 2007   \$ 2008   \$ 2007   \$ 2017   \$ 2018   \$7, 2017   \$9 2016   \$1 2015   \$ 2016   \$1 2015   \$ 2016   \$1 2015   \$ 2016   \$1 2015   \$ 2016   \$1 2015   \$ 2016   \$1 2015   \$ 2016   \$1 2015   \$ 2016   \$1 2015   \$ 2016   \$1 2015   \$ 2016   \$1 2015   \$ 2016   \$1 2015   \$ 2016   \$1 2015   \$ 2016   \$1 2015   \$ 2016   \$1 2015   \$ 2016   \$1 2015   \$ 2016   \$1 2015   \$ 2016   \$1 2015   \$ 2016   \$1 2015   \$ 2016   \$1 2015   \$ 2016   \$1 2015   \$ 2016   \$1 2015   \$ 2016   \$1 2015   \$ 2016   \$1			50-5043-27102	Interest Revenue			\$22.36
2018   \$1   2017   \$1   2016   \$   2015   \$   2014   \$   2013   \$   2012   \$   2011   \$   2011   \$   2011   \$   2010   \$   2009   \$   2008   \$   2007   \$   2008   \$   2007   \$   2008   \$   2007   \$   2008   \$   2007   \$   50-5043-27103   Refund Interest Revenue   2021   (\$1)   51-16   51-16   51-16   51-16   51-16   51-16   51-16   51-16   51-16   51-16   51-16   51-16   51-16   51-16   51-16   51-16   51-16   51-16   51-16   51-16   51-16   51-16   51-16   51-16   51-16   51-16   51-16   51-16   51-16   51-16   51-16   51-16   51-16   51-16   51-16   51-16   51-16   51-16   51-16   51-16   51-16   51-16   51-16   51-16   51-16   51-16   51-16   51-16   51-16   51-16   51-16   51-16   51-16   51-16   51-16   51-16   51-16   51-16   51-16   51-16   51-16   51-16   51-16   51-16   51-16   51-16   51-16   51-16   51-16   51-16   51-16   51-16   51-16   51-16   51-16   51-16   51-16   51-16   51-16   51-16   51-16   51-16   51-16   51-16   51-16   51-16   51-16   51-16   51-16   51-16   51-16   51-16   51-16   51-16   51-16   51-16   51-16   51-16   51-16   51-16   51-16   51-16   51-16   51-16   51-16   51-16   51-16   51-16   51-16   51-16   51-16   51-16   51-16   51-16   51-16   51-16   51-16   51-16   51-16   51-16   51-16   51-16   51-16   51-16   51-16   51-16   51-16   51-16   51-16   51-16   51-16   51-16   51-16   51-16   51-16   51-16   51-16   51-16   51-16   51-16   51-16   51-16   51-16   51-16   51-16   51-16   51-16   51-16   51-16   51-16   51-16   51-16   51-16   51-16   51-16   51-16   51-16   51-16   51-16   51-16   51-16   51-16   51-16   51-16   51-16   51-16   51-16   51-16   51-16   51-16   51-16   51-16   51-16   51-16   51-16   51-16   51-16   51-16   51-16   51-16   51-16   51-16   51-16   51-16   51-16   51-16   51-16   51-16   51-16   51-16   51-16   51-16   51-16   51-16   51-16   51-16   51-16   51-16   51-16   51-16   51-16   51-16   51-16   51-16   51-16   51-16   51-16   51-16   51-16   51-16   51-16   51-16   51-16   51-16   51-16   51-16   51-16   51-16   51-16   51-16   51-16			00 00 10 27 102	meree revende			\$22.66
2017   2016   \$1   2015   \$1   2014   \$2   2014   \$3   2013   \$3   2012   \$3   2010   \$3   2010   \$3   2009   \$3   2009   \$3   2007   \$3   2007   \$3   2007   \$3   2007   \$3   2007   \$3   2007   \$3   2007   \$3   2007   \$3   2007   \$3   2007   \$3   2007   \$3   2007   \$3   2007   \$3   2007   \$3   2007   \$3   2007   \$3   2007   \$3   2007   \$3   2007   \$3   2007   \$3   2007   \$3   2007   \$3   2007   \$3   2007   \$3   2007   \$3   2007   \$3   2007   \$3   2007   \$3   2007   \$3   2007   \$3   2007   \$3   2007   \$3   2007   \$3   2007   \$3   2007   \$3   2007   \$3   2007   \$3   2007   \$3   2007   \$3   2007   \$3   2007   \$3   2007   \$3   2007   \$3   2007   \$3   2007   \$3   2007   \$3   2007   \$3   2007   \$3   2007   \$3   2007   \$3   2007   \$3   2007   \$3   2007   \$3   2007   \$3   2007   \$3   2007   \$3   2007   \$3   2007   \$3   2007   \$3   2007   \$3   2007   \$3   2007   \$3   2007   \$3   2007   \$3   2007   \$3   2007   \$3   2007   \$3   2007   \$3   2007   \$3   2007   \$3   2007   \$3   2007   \$3   2007   \$3   2007   \$3   2007   \$3   2007   \$3   2007   \$3   2007   \$3   2007   \$3   2007   \$3   2007   \$3   2007   \$3   2007   \$3   2007   \$3   2007   \$3   2007   \$3   2007   \$3   2007   \$3   2007   \$3   2007   \$3   2007   \$3   2007   \$3   2007   \$3   2007   \$3   2007   \$3   2007   \$3   2007   \$3   2007   \$3   2007   \$3   2007   \$3   2007   \$3   2007   \$3   2007   \$3   2007   \$3   2007   \$3   2007   \$3   2007   \$3   2007   \$3   2007   \$3   2007   \$3   2007   \$3   2007   \$3   2007   \$3   2007   \$3   2007   \$3   2007   \$3   2007   \$3   2007   \$3   2007   \$3   2007   \$3   2007   \$3   2007   \$3   2007   \$3   2007   \$3   2007   \$3   2007   \$3   2007   \$3   2007   \$3   2007   \$3   2007   \$3   2007   \$3   2007   \$3   2007   \$3   2007   \$3   2007   \$3   2007   \$3   2007   \$3   2007   \$3   2007   \$3   2007   \$3   2007   \$3   2007   \$3   2007   \$3   2007   \$3   2007   \$3   2007   \$3   2007   \$3   2007   \$3   2007   \$3   2007   \$3   2007   \$3   2007   \$3   2007   \$3   2007   \$3   2007   \$3   2007   \$3   2007   \$3   2007   \$3   2007   \$3   2007   \$3							\$15.44
2016   \$   \$   \$   \$   \$   \$   \$   \$   \$							\$19.69
2015   \$   \$   2014   \$   \$   2013   \$   \$   2012   \$   \$   2011   \$   \$   2010   \$   \$   2010   \$   \$   2009   \$   \$   2009   \$   \$   2008   \$   \$   2007   \$   \$   2007   \$   \$   2007   \$   \$   2007   \$   \$   2007   \$   \$   2007   \$   \$   3   16   \$   3   16   \$   3   16   \$   3   16   \$   3   16   \$   3   16   \$   3   16   \$   3   16   \$   3   16   \$   3   16   \$   3   16   \$   3   16   \$   3   16   \$   3   16   \$   3   16   \$   3   16   \$   3   16   \$   3   16   \$   3   16   \$   3   16   \$   3   16   \$   3   16   \$   3   16   \$   3   16   \$   3   16   \$   3   16   \$   3   16   \$   3   16   \$   3   16   \$   3   16   \$   3   16   \$   3   16   \$   3   16   \$   3   16   \$   3   16   \$   3   3   16   \$   3   16   \$   3   16   \$   3   16   \$   3   16   \$   3   16   \$   3   16   \$   3   16   \$   3   16   \$   3   16   \$   3   16   \$   3   16   \$   3   16   \$   3   16   \$   3   16   \$   3   16   \$   3   16   \$   3   16   \$   3   16   \$   3   16   \$   3   16   \$   3   16   \$   3   16   \$   3   16   \$   3   16   \$   3   16   \$   3   16   \$   3   16   \$   3   16   \$   3   16   \$   3   16   \$   3   16   \$   3   16   \$   3   16   \$   3   16   \$   3   16   \$   3   16   \$   3   16   \$   3   16   \$   3   16   \$   3   16   \$   3   16   \$   3   16   \$   3   16   \$   3   3   \$   3   \$   3   \$   3   \$   3   \$   3   \$   3   \$   3   \$   3   \$   3   \$   3   \$   3   \$   3   \$   3   \$   3   \$   3   \$   3   \$   3   \$   3   \$   3   \$   3   \$   3   \$   3   \$   3   \$   3   \$   3   \$   3   \$   3   \$   3   \$   3   \$   3   \$   3   \$   3   \$   3   \$   3   \$   3   \$   3   \$   3   \$   3   \$   3   \$   3   \$   3   \$   3   \$   3   \$   3   \$   3   \$   3   \$   3   \$   3   \$   3   \$   3   \$   3   \$   3   \$   3   \$   3   \$   3   \$   3   \$   3   \$   3   \$   3   \$   3   \$   3   \$   3   \$   3   \$   3   \$   3   \$   3   \$   3   \$   3   \$   3   \$   3   \$   3   \$   3   \$   3   \$   3   \$   3   \$   3   \$   3   \$   3   \$   3   \$   3   \$   3   \$   3   \$   3   \$   3   \$   3   \$   3   \$   3   \$   3   \$   3   \$   3   \$   3   \$   3   \$   3   \$   3   \$   3   \$   3							\$3.17
2013   \$   2012   \$   2011   \$   2010   \$   2010   \$   2010   \$   2010   \$   2010   \$   2010   \$   2010   \$   2010   \$   2010   \$   2010   \$   2010   \$   2010   \$   2010   \$   2010   \$   2010   \$   2010   \$   2010   \$   2010   \$   2010   \$   2010   \$   2010   \$   2016   \$   2015   \$   2014   \$   \$   2014   \$   \$   2014   \$   \$   2014   \$   \$   2014   \$   \$   2014   \$   \$   2014   \$   \$   2015   \$   2014   \$   \$   2011   \$   \$   2015   \$   2014   \$   \$   2015   \$   2014   \$   \$   2015   \$   2014   \$   \$   2015   \$   2014   \$   \$   2015   \$   2014   \$   \$   2015   \$   2014   \$   \$   2015   \$   2014   \$   \$   2015   \$   2014   \$   \$   2015   \$   2016   \$   2015   \$   2016   \$   2015   \$   2016   \$   2015   \$   2016   \$   2015   \$   2016   \$   2016   \$   2015   \$   2016   \$   2016   \$   2016   \$   2016   \$   2016   \$   2016   \$   2016   \$   2016   \$   2016   \$   2016   \$   2016   \$   2016   \$   2016   \$   2016   \$   2016   \$   2016   \$   2016   \$   2016   \$   2016   \$   2016   \$   2016   \$   2016   \$   2016   \$   2016   \$   2016   \$   2016   \$   2016   \$   2016   \$   2016   \$   2016   \$   2016   \$   2016   \$   2016   \$   2016   \$   2016   \$   2016   \$   2016   \$   2016   \$   2016   \$   2016   \$   2016   \$   2016   \$   2016   \$   2016   \$   2016   \$   2016   \$   2016   \$   2016   \$   2016   \$   2016   \$   2016   \$   2016   \$   2016   \$   2016   \$   2016   \$   2016   \$   2016   \$   2016   \$   2016   \$   2016   \$   2016   \$   2016   \$   2016   \$   2016   \$   2016   \$   2016   \$   2016   \$   2016   \$   2016   \$   2016   \$   2016   \$   2016   \$   2016   \$   2016   \$   2016   \$   2016   \$   2016   \$   2016   \$   2016   \$   2016   \$   2016   \$   2016   \$   2016   \$   2016   \$   2016   \$   2016   \$   2016   \$   2016   \$   2016   \$   2016   \$   2016   \$   2016   \$   2016   \$   2016   \$   2016   \$   2016   \$   2016   \$   2016   \$   2016   \$   2016   \$   2016   \$   2016   \$   2016   \$   2016   \$   2016   \$   2016   \$   2016   \$   2016   \$   2016   \$   2016   \$   2016   \$   2016   \$   2016   \$   2016   \$   2016   \$   2016					20	015	\$1.22
2012   \$   2011   \$   2010   \$   2009   \$   2008   \$   2008   \$   2007   \$   2007   \$   2007   \$   2007   \$   2007   \$   2007   \$   2007   \$   2007   \$   2007   \$   2007   \$   2007   \$   2007   \$   2007   \$   2007   \$   2007   \$   2007   \$   2007   \$   2007   \$   2007   \$   2007   \$   2007   \$   2007   \$   2007   2007   \$   2007   \$   2007   \$   2007   \$   2007   \$   2007   \$   2007   \$   2007   \$   2007   \$   2007   \$   2007   \$   2007   \$   2007   \$   2007   \$   2007   \$   2007   \$   2007   \$   2007   \$   2007   \$   2007   \$   2007   \$   2007   \$   2007   \$   2007   \$   2007   \$   2007   \$   2007   \$   2007   \$   2007   \$   2007   \$   2007   \$   2007   \$   2007   \$   2007   \$   2007   \$   2007   \$   2007   \$   2007   \$   2007   \$   2007   \$   2007   \$   2007   \$   2007   \$   2007   \$   2007   \$   2007   \$   2007   \$   2007   \$   2007   \$   2007   \$   2007   \$   2007   \$   2007   \$   2007   \$   2007   \$   2007   \$   2007   \$   2007   \$   2007   \$   2007   \$   2007   \$   2007   \$   2007   \$   2007   \$   2007   \$   2007   \$   2007   \$   2007   \$   2007   \$   2007   \$   2007   \$   2007   \$   2007   \$   2007   \$   2007   \$   2007   \$   2007   \$   2007   \$   2007   \$   2007   \$   2007   \$   2007   \$   2007   \$   2007   \$   2007   \$   2007   \$   2007   \$   2007   \$   2007   \$   2007   \$   2007   \$   2007   \$   2007   \$   2007   \$   2007   \$   2007   \$   2007   \$   2007   \$   2007   \$   2007   \$   2007   \$   2007   \$   2007   \$   2007   \$   2007   \$   2007   \$   2007   \$   2007   \$   2007   \$   2007   \$   2007   \$   2007   \$   2007   \$   2007   \$   2007   \$   2007   \$   2007   \$   2007   \$   2007   \$   2007   \$   2007   \$   2007   \$   2007   \$   2007   \$   2007   \$   2007   \$   2007   \$   2007   \$   2007   \$   2007   \$   2007   \$   2007   \$   2007   \$   2007   \$   2007   \$   2007   \$   2007   \$   2007   \$   2007   \$   2007   \$   2007   \$   2007   \$   2007   \$   2007   \$   2007   \$   2007   \$   2007   \$   2007   \$   2007   \$   2007   \$   2007   \$   2007   \$   2007   \$   2007   \$   2007   \$   2007   \$   2007   \$   20					20	014	\$0.03
2011   \$   2010   \$   2009   \$   2008   \$   2007   \$   \$   2007   \$   \$   2007   \$   \$   2007   \$   2008   \$   2007   \$   2007   \$   2007   \$   2007   \$   2007   \$   2007   \$   2007   \$   2007   \$   2007   \$   2007   \$   2007   \$   2007   \$   2007   \$   2007   \$   2007   \$   2007   \$   2007   \$   2007   \$   2007   \$   2007   \$   2007   \$   2007   \$   2007   \$   2007   \$   2007   \$   2007   \$   2007   \$   2007   \$   2007   \$   2007   \$   2007   \$   2007   \$   2007   \$   2007   \$   2007   \$   2007   \$   2007   \$   2007   \$   2007   \$   2007   \$   2007   \$   2007   \$   2007   \$   2007   \$   2007   \$   2007   \$   2007   \$   2007   \$   2007   \$   2007   \$   2007   \$   2007   \$   2007   \$   2007   \$   2007   \$   2007   \$   2007   \$   2007   \$   2007   \$   2007   \$   2007   \$   2007   \$   2007   \$   2007   \$   2007   \$   2007   \$   2007   \$   2007   \$   2007   \$   2007   \$   2007   \$   2007   \$   2007   \$   2007   \$   2007   \$   2007   \$   2007   \$   2007   \$   2007   \$   2007   \$   2007   \$   2007   \$   2007   \$   2007   \$   2007   \$   2007   \$   2007   \$   2007   \$   2007   \$   2007   \$   2007   \$   2007   \$   2007   \$   2007   \$   2007   \$   2007   \$   2007   \$   2007   \$   2007   \$   2007   \$   2007   \$   2007   \$   2007   \$   2007   \$   2007   \$   2007   \$   2007   \$   2007   \$   2007   \$   2007   \$   2007   \$   2007   \$   2007   \$   2007   \$   2007   \$   2007   \$   2007   \$   2007   \$   2007   \$   2007   \$   2007   \$   2007   \$   2007   \$   2007   \$   2007   \$   2007   \$   2007   \$   2007   \$   2007   \$   2007   \$   2007   \$   2007   \$   2007   \$   2007   \$   2007   \$   2007   \$   2007   \$   2007   \$   2007   \$   2007   \$   2007   \$   2007   \$   2007   \$   2007   \$   2007   \$   2007   \$   2007   \$   2007   \$   2007   \$   2007   \$   2007   \$   2007   \$   2007   \$   2007   \$   2007   \$   2007   \$   2007   \$   2007   \$   2007   \$   2007   \$   2007   \$   2007   \$   2007   \$   2007   \$   2007   \$   2007   \$   2007   \$   2007   \$   2007   \$   2007   \$   2007   \$   2007   \$   2007   \$   2007   \$   2007   \$   2007   \$					20	013	\$0.30
Solution					20	012	\$0.58
\$2009 \$ \$2008 \$ \$2007 \$ \$2007 \$ \$50-5043-27103 Refund Interest Revenue							\$0.96
\$2008 \$\$ 2007 \$\$ 2007 \$\$ 2007 \$\$ 2007 \$\$ 2007 \$\$ 2007 \$\$ 2007 \$\$ 2007 \$\$ 2007 \$\$ 2007 \$\$ 2007 \$\$ 2007 \$\$ 2007 \$\$ 2007 \$\$ 2007 \$\$ 2007 \$\$ 2007 \$\$ 2007 \$\$ 2007 \$\$ 2008 \$\$ 2007 \$\$ 2007 \$\$ 2008 \$\$ 2009 \$\$ 2009 \$\$ 2009 \$\$ 2009 \$\$ 2009 \$\$ 2009 \$\$ 2009 \$\$ 2009 \$\$ 2009 \$\$ 2009 \$\$ 2009 \$\$ 2009 \$\$ 2009 \$\$ 2009 \$\$ 2009 \$\$ 2009 \$\$ 2009 \$\$ 2009 \$\$ 2009 \$\$ 2009 \$\$ 2009 \$\$ 2009 \$\$ 2009 \$\$ 2009 \$\$ 2009 \$\$ 2009 \$\$ 2009 \$\$ 2009 \$\$ 2009 \$\$ 2009 \$\$ 2009 \$\$ 2009 \$\$ 2009 \$\$ 2009 \$\$ 2009 \$\$ 2009 \$\$ 2009 \$\$ 2009 \$\$ 2009 \$\$ 2009 \$\$ 2009 \$\$ 2009 \$\$ 2009 \$\$ 2009 \$\$ 2009 \$\$ 2009 \$\$ 2009 \$\$ 2009 \$\$ 2009 \$\$ 2009 \$\$ 2009 \$\$ 2009 \$\$ 2009 \$\$ 2009 \$\$ 2009 \$\$ 2009 \$\$ 2009 \$\$ 2009 \$\$ 2009 \$\$ 2009 \$\$ 2009 \$\$ 2009 \$\$ 2009 \$\$ 2009 \$\$ 2009 \$\$ 2009 \$\$ 2009 \$\$ 2009 \$\$ 2009 \$\$ 2009 \$\$ 2009 \$\$ 2009 \$\$ 2009 \$\$ 2009 \$\$ 2009 \$\$ 2009 \$\$ 2009 \$\$ 2009 \$\$ 2009 \$\$ 2009 \$\$ 2009 \$\$ 2009 \$\$ 2009 \$\$ 2009 \$\$ 2009 \$\$ 2009 \$\$ 2009 \$\$ 2009 \$\$ 2009 \$\$ 2009 \$\$ 2009 \$\$ 2009 \$\$ 2009 \$\$ 2009 \$\$ 2009 \$\$ 2009 \$\$ 2009 \$\$ 2009 \$\$ 2009 \$\$ 2009 \$\$ 2009 \$\$ 2009 \$\$ 2009 \$\$ 2009 \$\$ 2009 \$\$ 2009 \$\$ 2009 \$\$ 2009 \$\$ 2009 \$\$ 2009 \$\$ 2009 \$\$ 2009 \$\$ 2009 \$\$ 2009 \$\$ 2009 \$\$ 2009 \$\$ 2009 \$\$ 2009 \$\$ 2009 \$\$ 2009 \$\$ 2009 \$\$ 2009 \$\$ 2009 \$\$ 2009 \$\$ 2009 \$\$ 2009 \$\$ 2009 \$\$ 2009 \$\$ 2009 \$\$ 2009 \$\$ 2009 \$\$ 2009 \$\$ 2009 \$\$ 2009 \$\$ 2009 \$\$ 2009 \$\$ 2009 \$\$ 2009 \$\$ 2009 \$\$ 2009 \$\$ 2009 \$\$ 2009 \$\$ 2009 \$\$ 2009 \$\$ 2009 \$\$ 2009 \$\$ 2009 \$\$ 2009 \$\$ 2009 \$\$ 2009 \$\$ 2009 \$\$ 2009 \$\$ 2009 \$\$ 2009 \$\$ 2009 \$\$ 2009 \$\$ 2009 \$\$ 2009 \$\$ 2009 \$\$ 2009 \$\$ 2009 \$\$ 2009 \$\$ 2009 \$\$ 2009 \$\$ 2009 \$\$ 2009 \$\$ 2009 \$\$ 2009 \$\$ 2009 \$\$ 2009 \$\$ 2009 \$\$ 2009 \$\$ 2009 \$\$ 2009 \$\$ 2009 \$\$ 2009 \$\$ 2009 \$\$ 2009 \$\$ 2009 \$\$ 2009 \$\$ 2009 \$\$ 2009 \$\$ 2009 \$\$ 2009 \$\$ 2009 \$\$ 2009 \$\$ 2009 \$\$ 2009 \$\$ 2009 \$\$ 2009 \$\$ 2009 \$\$ 2009 \$\$ 2009 \$\$ 2009 \$\$ 2009 \$\$ 2009 \$\$ 2009 \$\$ 2009 \$\$ 2009 \$\$ 2009 \$\$ 2009 \$\$ 2009 \$\$ 2009 \$\$ 2009 \$\$ 2009 \$\$ 2009 \$\$ 2009 \$\$ 2009 \$\$ 2009 \$\$ 2009 \$\$ 2009 \$\$ 2009 \$\$ 2009 \$\$ 2009 \$\$ 2009 \$\$ 2009 \$\$ 2009 \$\$ 2009 \$\$ 2009 \$\$ 2009 \$\$ 2009 \$\$ 2009 \$\$ 2009 \$\$ 2009 \$\$ 2009 \$\$ 2009 \$\$ 2009 \$\$ 2009 \$\$ 2009 \$\$ 2009 \$\$ 2009 \$\$ 2009							\$0.12
So-5043-27103   Refund Interest Revenue   2007   (\$1)							\$0.05
So-5043-27103   Refund Interest Revenue   2021   (\$10   \$10   \$10   \$10   \$10   \$10   \$10   \$10   \$10   \$10   \$10   \$10   \$10   \$10   \$10   \$10   \$10   \$10   \$10   \$10   \$10   \$10   \$10   \$10   \$10   \$10   \$10   \$10   \$10   \$10   \$10   \$10   \$10   \$10   \$10   \$10   \$10   \$10   \$10   \$10   \$10   \$10   \$10   \$10   \$10   \$10   \$10   \$10   \$10   \$10   \$10   \$10   \$10   \$10   \$10   \$10   \$10   \$10   \$10   \$10   \$10   \$10   \$10   \$10   \$10   \$10   \$10   \$10   \$10   \$10   \$10   \$10   \$10   \$10   \$10   \$10   \$10   \$10   \$10   \$10   \$10   \$10   \$10   \$10   \$10   \$10   \$10   \$10   \$10   \$10   \$10   \$10   \$10   \$10   \$10   \$10   \$10   \$10   \$10   \$10   \$10   \$10   \$10   \$10   \$10   \$10   \$10   \$10   \$10   \$10   \$10   \$10   \$10   \$10   \$10   \$10   \$10   \$10   \$10   \$10   \$10   \$10   \$10   \$10   \$10   \$10   \$10   \$10   \$10   \$10   \$10   \$10   \$10   \$10   \$10   \$10   \$10   \$10   \$10   \$10   \$10   \$10   \$10   \$10   \$10   \$10   \$10   \$10   \$10   \$10   \$10   \$10   \$10   \$10   \$10   \$10   \$10   \$10   \$10   \$10   \$10   \$10   \$10   \$10   \$10   \$10   \$10   \$10   \$10   \$10   \$10   \$10   \$10   \$10   \$10   \$10   \$10   \$10   \$10   \$10   \$10   \$10   \$10   \$10   \$10   \$10   \$10   \$10   \$10   \$10   \$10   \$10   \$10   \$10   \$10   \$10   \$10   \$10   \$10   \$10   \$10   \$10   \$10   \$10   \$10   \$10   \$10   \$10   \$10   \$10   \$10   \$10   \$10   \$10   \$10   \$10   \$10   \$10   \$10   \$10   \$10   \$10   \$10   \$10   \$10   \$10   \$10   \$10   \$10   \$10   \$10   \$10   \$10   \$10   \$10   \$10   \$10   \$10   \$10   \$10   \$10   \$10   \$10   \$10   \$10   \$10   \$10   \$10   \$10   \$10   \$10   \$10   \$10   \$10   \$10   \$10   \$10   \$10   \$10   \$10   \$10   \$10   \$10   \$10   \$10   \$10   \$10   \$10   \$10   \$10   \$10   \$10   \$10   \$10   \$10   \$10   \$10   \$10   \$10   \$10   \$10   \$10   \$10   \$10   \$10   \$10   \$10   \$10   \$10   \$10   \$10   \$10   \$10   \$10   \$10   \$10   \$10   \$10   \$10   \$10   \$10   \$10   \$10   \$10   \$10   \$10   \$10   \$10   \$10   \$10   \$10   \$10   \$10   \$10   \$10   \$10   \$10   \$10   \$10   \$10   \$10   \$10   \$10   \$10   \$10   \$10   \$10   \$10   \$10   \$10   \$10   \$10   \$1							\$0.04
Fund Total: \$1,16  District Total: \$1,16  Totals by Year: 2021 (\$1) 2020 \$80 2019 \$18 2018 \$7 2017 \$9 2016 \$1) 2015 \$ 2014			50 50 40 07400	Defend leterant Davis			\$0.21
Totals by Year: 2021 (\$10   \$1,160   \$1,160   \$1,160   \$1,160   \$1,160   \$1,160   \$1,160   \$1,160   \$1,160   \$1,160   \$1,160   \$1,160   \$1,160   \$1,160   \$1,160   \$1,160   \$1,160   \$1,160   \$1,160   \$1,160   \$1,160   \$1,160   \$1,160   \$1,160   \$1,160   \$1,160   \$1,160   \$1,160   \$1,160   \$1,160   \$1,160   \$1,160   \$1,160   \$1,160   \$1,160   \$1,160   \$1,160   \$1,160   \$1,160   \$1,160   \$1,160   \$1,160   \$1,160   \$1,160   \$1,160   \$1,160   \$1,160   \$1,160   \$1,160   \$1,160   \$1,160   \$1,160   \$1,160   \$1,160   \$1,160   \$1,160   \$1,160   \$1,160   \$1,160   \$1,160   \$1,160   \$1,160   \$1,160   \$1,160   \$1,160   \$1,160   \$1,160   \$1,160   \$1,160   \$1,160   \$1,160   \$1,160   \$1,160   \$1,160   \$1,160   \$1,160   \$1,160   \$1,160   \$1,160   \$1,160   \$1,160   \$1,160   \$1,160   \$1,160   \$1,160   \$1,160   \$1,160   \$1,160   \$1,160   \$1,160   \$1,160   \$1,160   \$1,160   \$1,160   \$1,160   \$1,160   \$1,160   \$1,160   \$1,160   \$1,160   \$1,160   \$1,160   \$1,160   \$1,160   \$1,160   \$1,160   \$1,160   \$1,160   \$1,160   \$1,160   \$1,160   \$1,160   \$1,160   \$1,160   \$1,160   \$1,160   \$1,160   \$1,160   \$1,160   \$1,160   \$1,160   \$1,160   \$1,160   \$1,160   \$1,160   \$1,160   \$1,160   \$1,160   \$1,160   \$1,160   \$1,160   \$1,160   \$1,160   \$1,160   \$1,160   \$1,160   \$1,160   \$1,160   \$1,160   \$1,160   \$1,160   \$1,160   \$1,160   \$1,160   \$1,160   \$1,160   \$1,160   \$1,160   \$1,160   \$1,160   \$1,160   \$1,160   \$1,160   \$1,160   \$1,160   \$1,160   \$1,160   \$1,160   \$1,160   \$1,160   \$1,160   \$1,160   \$1,160   \$1,160   \$1,160   \$1,160   \$1,160   \$1,160   \$1,160   \$1,160   \$1,160   \$1,160   \$1,160   \$1,160   \$1,160   \$1,160   \$1,160   \$1,160   \$1,160   \$1,160   \$1,160   \$1,160   \$1,160   \$1,160   \$1,160   \$1,160   \$1,160   \$1,160   \$1,160   \$1,160   \$1,160   \$1,160   \$1,160   \$1,160   \$1,160   \$1,160   \$1,160   \$1,160   \$1,160   \$1,160   \$1,160   \$1,160   \$1,160   \$1,160   \$1,160   \$1,160   \$1,160   \$1,160   \$1,160   \$1,160   \$1,160   \$1,160   \$1,160   \$1,160   \$1,160   \$1,160   \$1,160   \$1,160   \$1,160   \$1,160   \$1,160   \$1,160   \$1,160   \$1,160			50-5043-27103	Refund Interest Revenue		-	(\$16.15)
Totals by Year: 2021 (\$1) 2020 \$80 2019 \$18 2018 \$7 2017 \$9 2016 \$1) 2015 \$ 2014 \$					Fund To	otal:	\$1,165.73
2020 \$80 2019 \$18 2018 \$7 2017 \$9 2016 \$1 2015 \$ 2014 \$					District To	otal:	\$1,165.73
2019 \$18. 2018 \$7. 2017 \$9. 2016 \$1. 2015 \$ 2014 \$					Totals by Year: 20	021	(\$16.15)
2018 \$7: 2017 \$9: 2016 \$1: 2015 \$ 2014 \$					20	020	\$805.13
2017 \$9 2016 \$1 2015 \$ 2014 \$					20	019	\$183.83
2016 \$10 2015 \$ 2014 \$							\$78.69
2015 \$ 2014 \$							\$94.36
2014 \$					20	016	\$10.58
					20	015	\$3.64
2013 \$							\$0.11
							\$0.82
							\$1.50
2011 \$					20	011	\$2.32
					20	010	\$0.28
					20	009	\$0.11
					20	800	\$0.09
2007 \$					20	007	\$0.42



Fund Revenue Distribution For Period From 08-01-2021 To 08-31-2021

District	Fund	Account	Description	Year	Period Revenue
VENETA	URBAN	RENEWAL AGENCY			
	50-506	1 VENETA URBAN RENEWAL AGENCY	Y		
		50-5061-27101	Revenue	2020	\$1,104.84
				2019	\$228.35
				2018	\$88.38
				2017	\$114.46
				2016	\$13.61
				2015	\$5.06
				2014	\$0.18
				2013	\$1.21
				2012	\$2.40
				2011	\$3.15
				2010	\$0.38
				2009	\$0.17
				2008	\$0.18
				2007	\$1.24
				2006	\$0.23
				2005	\$0.25
				2004	\$0.10
				1998	\$1.98
				1997	\$1.54
				1996	\$0.23
			<u>-</u>	1995	\$0.11
		50-5061-27102	Interest Revenue	2020	\$31.56
				2019	\$32.08
				2018	\$21.57
				2017	\$30.20
				2016	\$5.79
				2015	\$2.55
				2014	\$0.09
				2013	\$0.69
				2012	\$1.52
				2011	\$2.20
				2010	\$0.29
				2009	\$0.14
				2008	\$0.16 \$4.22
				2007	\$1.22 \$0.25
				2006	\$0.25
				2005	\$0.28 \$0.43
				2004	\$0.13 \$3.04
				1998	
				1997 1996	\$2.66 \$0.41
				1995	\$0.41 \$0.19
		50-5061-27103	Refund Interest Revenue	2021	(\$22.74)
				Fund Total:	\$1,682.33



#### Fund Revenue Distribution For Period

From 08-01-2021 To 08-31-2021

District Fund Description **Period Revenue** Account Year **District Total:** \$1,682.33 Totals by Year: 2021 (\$22.74) 2020 \$1,136.40 2019 \$260.43 2018 \$109.95 2017 \$144.66 2016 \$19.40 2015 \$7.61 2014 \$0.27 2013 \$1.90 2012 \$3.92 2011 \$5.35 2010 \$0.67 2009 \$0.31 2008 \$0.34 2007 \$2.46 2006 \$0.48 2005 \$0.53 2004 \$0.23 1998 \$5.02

1997

1996

1995

\$4.20

\$0.64

\$0.30



## Fund Revenue Distribution For Period

District	Fund	Account	Description		Year	Period Revenue
CRESWI	ELL WAT	ER CONTROL DISTRICT				
	67-6707	CRESWELL WATER CONTROL DIST	RICT			
		67-6707-27101	Revenue		2020	\$4.94
					2019	\$1.07
					2018	\$0.13
					2017	\$0.13
					2016	\$0.01
					1998	\$0.01
					1997	\$0.01
		67-6707-27102	Interest Revenue		2020	\$0.15
					2019	\$0.14
					2017	\$0.02
					1998	\$0.01
					1997	\$0.01
					1996	\$0.01
		67-6707-27103	Refund Interest Revenue		2021	(\$0.07)
				Fund	Total:	\$6.57
				District	Total:	\$6.57
			То	tals by Year:	2021	(\$0.07)
					2020	\$5.09
					2019	\$1.21
					2018	\$0.13
					2017	\$0.15
					2016	\$0.01
					1998	\$0.02
					1997	\$0.02
					1996	\$0.01



## Fund Revenue Distribution For Period

District	Fund	Account	Description	Year	Period Revenue
JUNCTIO	ON CITY	WATER CONTROL-SPECIAL	-		
	68-6836	JUNCTION CITY WATER	CONTROL - SPECIAL DISTRICT		
		68-6836-27101	Revenue	2020	\$50.08
				2019	\$10.76
				2018	\$4.63
				2017	\$6.10
				2016	\$0.69
				2015	\$0.25
				2013	\$0.04
				2012	\$0.05
				2011	\$0.07
				2010	\$0.01
				2009	\$0.01
				2008	\$0.01
				2007	\$0.05
				2006	\$0.01
				2005	\$0.01
		68-6836-27102	Interest Revenue	2020	\$1.41
				2019	\$1.50
				2018	\$1.12
				2017	\$1.59
				2016	\$0.29
				2015	\$0.12
				2013	\$0.02
				2012	\$0.04
				2011	\$0.06
				2010	\$0.01
				2009	\$0.01
				2007	\$0.05
				2006	\$0.01
				2005	\$0.01
				2004	\$0.01
		68-6836-27103	Refund Interest Revenue	2021	(\$1.13)
				Fund Total:	\$77.89



### Fund Revenue Distribution For Period

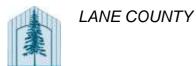
From 08-01-2021 To 08-31-2021

District	Fund	Account	Description	Year	Period Revenue
			District 1	Total:	\$77.89
			Totals by Year:	2021	(\$1.13)
				2020	\$51.49
				2019	\$12.26
				2018	\$5.75
				2017	\$7.69
				2016	\$0.98
				2015	\$0.37
				2013	\$0.06
				2012	\$0.09
				2011	\$0.13
				2010	\$0.02
				2009	\$0.02
				2008	\$0.01
				2007	\$0.10
				2006	\$0.02

2005

2004

\$0.02



District	Fund	Account	Description		Year	Period Revenue
RIVER F		ATER CONTROL SUBDISTRICT 1				
	68-6845	RIVER ROAD WATER CONTROL SUI				
		68-6845-27101	Revenue		2020	\$19.74
					2019	\$4.07
					2018	\$1.58
					2017	\$2.19
					2016	\$0.25
					2015	\$0.08
					2013	\$0.02
					2012	\$0.03
					2011	\$0.06
					2007	\$0.02
					1998	\$0.04
					1997	\$0.03
					1996	\$0.03
					1995	\$0.01
		68-6845-27102	Interest Revenue		2020	\$0.55
					2019	\$0.57
					2018	\$0.39
					2017	\$0.56
					2016	\$0.11
					2015	\$0.02
					2013	\$0.01
					2012	\$0.02
					2011	\$0.04
					2007	\$0.02
					1998	\$0.06
					1997	\$0.06
					1996	\$0.05
					1995	\$0.02
		68-6845-27103	Refund Interest Revenue		2021	(\$0.41)
		00 00 10 27 100	Refund Interest Revenue		_	
				Fund	l Total:	\$30.22
				Distric	t Total:	\$30.22
				Totals by Year:	2021	(\$0.41)
					2020	\$20.29
					2019	\$4.64
					2018	\$1.97
					2017	\$2.75
						\$0.36
					2016	
					2015	\$0.10
					2013	\$0.03
					2012	\$0.05
					2011	\$0.10
					2007	\$0.04
					1998	\$0.10
					1997	\$0.09
					1996	\$0.08
					1995	\$0.03
						ψ0.00



## Fund Revenue Distribution For Period

District	Fund	Account	Description	Year	Period Revenue
BLUE R	IVER WA	ATER DISTRICT			
	67-670	BLUE RIVER WATER DISTRICT			
		67-6705-27101	Revenue	2020	\$32.28
				2019	\$6.70
				2018	\$2.77
				2017	\$3.46
				2016	\$0.37
				2015	\$0.13
				2013	\$0.03
				2012	\$0.05
				2011	\$0.07
				2007	\$0.04
				2006	\$0.01
				2005	\$0.01
				1998	\$0.06
				1997	\$0.06
				1996	\$0.05
				1995	\$0.02
		67-6705-27102	Interest Revenue	2020	\$0.90
				2019	\$0.97
				2018	\$0.68
				2017	\$0.93
				2016	\$0.17
				2015	\$0.06
				2013	\$0.02
				2012	\$0.04
				2011	\$0.06
				2010	\$0.01
				2007	\$0.04
				2006	\$0.01
				2005	\$0.01
				1998	\$0.10
				1997	\$0.10
				1996	\$0.09
				1995	\$0.04
		67-6705-27103	Refund Interest Revenue	2021	(\$0.69)
				Fund Total:	\$49.65



### Fund Revenue Distribution For Period

From 08-01-2021 To 08-31-2021

District	Fund	Account	Description	Year	Period Revenue
				District Total:	\$49.65
				Totals by Year: 2021	(\$0.69)
				2020	\$33.18
				2019	\$7.67
				2018	\$3.45
				2017	\$4.39
				2016	\$0.54
				2015	\$0.19
				2013	\$0.05
				2012	\$0.09
				2011	\$0.13
				2010	\$0.01
				2007	\$0.08
				2006	\$0.02
				2005	\$0.02
				1998	\$0.16
				1997	\$0.16

1997 1996

1995

\$0.14



### Fund Revenue Distribution For Period

District Fund	Account	Description	Year	Period Revenue
DO NOT USE - SE	E WDMCKPWSC			
67-6728	MCKENZIE PALISADES			
	67-6728-27101	Revenue	1998	\$0.01
	67-6728-27102	Interest Revenue	1998	\$0.02
			Fund Total:	\$0.03
			District Total:	\$0.03
			Totals by Year: 1998	\$0.03



Fund Revenue Distribution For Period From 08-01-2021 To 08-31-2021

District	Fund	Account	Description	Year	Period Revenue
GLENW	OOD WA	TER DISTRICT			
	67-671	GLENWOOD WATER DISTRICT			
		67-6710-27101	Revenue	2020	\$251.88
				2019	\$54.17
				2018	\$22.40
				2017	\$30.86
				2016	\$3.73
				2015	\$1.36
				2014	\$0.04
				2013	\$0.33
				2012	\$0.67
				2011	\$0.88
				2010	\$0.11
				2009	\$0.04
				2008	\$0.05
				2007	\$0.44
				2006	\$0.09
				2005	\$0.09
				2004	\$0.04
				1998	\$1.47
				1997	\$1.44
				1996	\$0.88
				1995	\$0.35
		67-6710-27102	Interest Revenue	2020	\$7.19
				2019	\$7.61
				2018	\$5.47
				2017	\$8.13
				2016	\$1.59
				2015	\$0.67
				2014	\$0.01
				2013	\$0.19
				2012	\$0.43
				2011	\$0.62
				2010	\$0.08
				2009	\$0.04
				2008	\$0.05
				2007	\$0.43
				2006	\$0.10
				2005	\$0.11
				2004	\$0.05
				1998	\$2.25
				1997	\$2.47
				1996	\$1.56
				1995	\$0.65
		67-6710-27103	Refund Interest Revenue	2021	(\$5.55)
				Fund Total:	\$405.47



#### Fund Revenue Distribution For Period

From 08-01-2021 To 08-31-2021

District Fund Description Year **Period Revenue** Account **District Total:** \$405.47 Totals by Year: 2021 (\$5.55)2020 \$259.07 2019 \$61.78 2018 \$27.87 2017 \$38.99 2016 \$5.32 2015 \$2.03 2014 \$0.05 2013 \$0.52 2012 \$1.10 2011 \$1.50 2010 \$0.19 2009 \$0.08 2008 \$0.10 2007 \$0.87 2006 \$0.19 2005 \$0.20 2004 \$0.09

1998

1997

1996

1995

\$3.72

\$3.91

\$2.44

\$1.00



Run: 9/2/2021 8:41:32 AM

# LANE COUNTY

## Fund Revenue Distribution For Period

District	Fund	Account	Description	Year	Period Revenue
HECETA	WATER	R PUD			
	67-671	5 HECETA WATER PUD			
		67-6715-27101	Revenue	2015	\$0.62
				2014	\$0.01
				2013	\$0.15
				2012	\$0.34
				2011	\$0.44
				2010	\$0.05
				2009	\$0.02
				2008	\$0.02
				2007	\$0.21
				2006	\$0.04
				2005	\$0.04
				2004	\$0.02
				1998	\$0.57
				1997	\$0.58
				1996	\$0.12
				1995	\$0.03
		67-6715-27102	Interest Revenue	2015	\$0.34
				2014	\$0.01
				2013	\$0.09
				2012	\$0.22
				2011	\$0.31
				2010	\$0.04
				2009	\$0.02
				2008	\$0.03
				2007	\$0.21
				2006	\$0.04
				2005	\$0.05
				2004	\$0.02
				1998	\$0.88
				1997	\$1.00
				1996	\$0.22
				1995	\$0.05
				Fund Total:	\$6.79



### Fund Revenue Distribution For Period

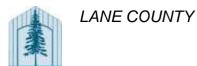
From 08-01-2021 To 08-31-2021

District	Fund	Account	Description	Year	Period Revenue
			District	Total:	\$6.79
			Totals by Year:	2015	\$0.96
				2014	\$0.02
				2013	\$0.24
				2012	\$0.56
				2011	\$0.75
				2010	\$0.09
				2009	\$0.04
				2008	\$0.05
				2007	\$0.42
				2006	\$0.08
				2005	\$0.09
				2004	\$0.04
				1998	\$1.45
				1997	\$1.58

1996

1995

\$0.34



District	Fund	Account	Description	Year	Period Revenue
JUNCTI	ON CITY	WATER CONTROL DISTRICT			
	68-683	5 JUNCTION CITY WATER CONTR	ROL DISTRICT		
		68-6835-27101	Revenue	2020	\$409.76
				2019	\$87.03
				2018	\$33.56
				2017	\$44.30
				2016	\$4.86
				2015	\$1.69
				2014	\$0.05
				2013	\$0.35
				2012	\$0.68
				2011	\$0.96
				2010	\$0.12
				2009	\$0.05
				2008	\$0.05
				2007	\$0.43
				2006	\$0.08
				2005	\$0.08
				2004	\$0.04
				1998	\$1.26
				1997	\$1.17
				1996	\$0.87
				1995	\$0.33
		68-6835-27102	Interest Revenue	2020	\$11.70
				2019	\$12.23
				2018	\$8.21
				2017	\$11.68
				2016	\$2.09
				2015	\$0.85
				2014	\$0.03
				2013	\$0.20
				2012	\$0.43
				2011	\$0.68
				2010	\$0.09
				2009	\$0.04
				2008	\$0.05
				2007	\$0.43
				2006	\$0.09
				2005	\$0.09
				2004	\$0.04
				1998	\$1.92
				1997	\$2.02
				1996	\$1.55
		00 0005 07400	Defined Interest Decrees	1995	\$0.61
		68-6835-27103	Refund Interest Revenue	2021	(\$8.64)
				Fund Total:	\$634.11



#### Fund Revenue Distribution For Period

From 08-01-2021 To 08-31-2021

District Fund Description Year **Period Revenue** Account **District Total:** \$634.11 Totals by Year: 2021 (\$8.64)2020 \$421.46 2019 \$99.26 2018 \$41.77 2017 \$55.98 2016 \$6.95 2015 \$2.54 2014 \$0.08 2013 \$0.55 2012 \$1.11 2011 \$1.64 2010 \$0.21 2009 \$0.09 2008 \$0.10 2007 \$0.86 2006 \$0.17 2005 \$0.17 2004 \$0.08 1998 \$3.18

1997

1996

1995

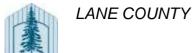
\$3.19

\$2.42



### Fund Revenue Distribution For Period

District	Fund	Account	Description		Year	Period Revenue
MARCO	LA WATE	ER DISTRICT				_
	67-6725	MARCOLA WATER DISTRICT				
		67-6725-27101	Revenue		2020	\$18.31
					2019	\$3.75
					2018	\$1.46
					2017	\$1.88
					2016	\$0.21
					2015	\$0.06
					2013	\$0.02
					2012	\$0.03
					2011	\$0.04
					2007	\$0.01
					1998	\$0.03
					1997	\$0.03
					1996	\$0.03
					1995	\$0.01
		67-6725-27102	Interest Revenue		2020	\$0.52
					2019	\$0.51
					2018	\$0.32
					2017	\$0.47
					2016	\$0.08
					2015	\$0.02
					2013	\$0.01
					2012	\$0.02
					2011	\$0.02
					2007	\$0.01
					1998	\$0.05
					1997	\$0.05
					1996	\$0.05
					1995	\$0.02
		67-6725-27103	Refund Interest Revenue		2021	(\$0.37)
				Fund	Total:	\$27.65
				District	Total:	\$27.65
				Totals by Year:	2021	(\$0.37)
					2020	\$18.83
					2019	\$4.26
					2018	\$1.78
					2017	\$2.35
					2016	\$0.29
					2015	\$0.08
					2013	\$0.03
					2012	\$0.05
					2011	\$0.06
					2007	\$0.02
					1998	\$0.08
					1997	\$0.08
					1996	\$0.08
					1995	\$0.03
						, -



District	Fund	Account	Description		Year	Period Revenue
MCKENZ	ZIE PALIS	SADES WATER SUPPLY (	CORP			
	67-6727	MCKENZIE PALISADE	S WATER SUPPLY CORP			
		67-6727-27101	Revenue		2020	\$9.33
					2019	\$1.88
					2018	\$0.77
					2017	\$1.02
					2016	\$0.11
					2015	\$0.03
					2011	\$0.01
					1998	\$0.01
					1997	\$0.02
					1996	\$0.02
					1995	\$0.01
		67-6727-27102	Interest Revenue		2020	\$0.27
					2019	\$0.25
					2018	\$0.18
					2017	\$0.27
					2016	\$0.02
					1998	\$0.02
					1997	\$0.04
					1996	\$0.03
		07 0707 07400	Defined Interest Davisons		1995	\$0.01
		67-6727-27103	Refund Interest Revenue		2021	(\$0.19)
	70 6707	WATER DISTRICT BO	ND DETIDEMENT	Fund	l Total:	\$14.11
	73-6727				1000	<b>¢</b> 0.04
		73-6727-27101	Revenue		1998	\$0.01
					1997	\$0.01
		73-6727-27102	Interest Revenue		1996 1998	\$0.01 \$0.01
		13-0121-21102	interest Revenue		1996	\$0.01
					1996	\$0.01
					1995	\$0.01
				Fund	l Total:	\$0.07
				District	t Total:	\$14.18
				Totals by Year:	2021	(\$0.19)
					2020	\$9.60
					2019	\$2.13
					2018	\$0.95
					2017	\$1.29
					2016	\$0.13
					2015	\$0.03
					2011	\$0.01
					1998	\$0.05
					1997	\$0.08
					1997	\$0.07
					1995	\$0.03



Fund Revenue Distribution For Period From 08-01-2021 To 08-31-2021

District	Fund	Account	Description	Year	Period Revenue
RAINBO	W WATE	ER & FIRE DISTRICT			
	67-673	RAINBOW WATER & FIRE DISTRICT			
		67-6735-27101	Revenue	2020	\$2,187.68
				2019	\$456.56
				2018	\$178.84
				2017	\$242.78
				2016	\$28.65
				2015	\$10.21
				2014	\$0.32
				2013	\$2.29
				2012	\$4.55
				2011	\$5.82
				2010	\$0.68
				2009	\$0.28
				2008	\$0.31
				2007	\$2.43
				2006	\$0.41
				2005	\$0.43
				2004	\$0.18
				1998	\$3.19
				1997	\$2.95
				1996	\$2.46
				1995	\$1.06
		67-6735-27102	Interest Revenue	2020	\$62.47
				2019	\$64.19
				2018	\$43.66
				2017	\$64.09
				2016	\$12.26
				2015	\$5.16
				2014	\$0.16
				2013	\$1.31
				2012	\$2.85
				2011	\$4.06
				2010	\$0.52
				2009	\$0.24
				2008	\$0.29
				2007	\$2.40
				2006	\$0.43
				2005	\$0.49
				2004	\$0.22
				1998	\$4.88
				1997	\$5.08
				1996	\$4.39
				1995	\$1.97
		67-6735-27103	Refund Interest Revenue	2021	(\$45.67)
				Fund Total:	\$3,367.53



Run: 9/2/2021 8:41:32 AM

# LANE COUNTY

### Fund Revenue Distribution For Period

From 08-01-2021 To 08-31-2021

istrict	Fund	Account	Description	Year	Period Revenue
			District **	Total:	\$3,367.53
			Totals by Year:	2021	(\$45.67)
				2020	\$2,250.15
				2019	\$520.75
				2018	\$222.50
				2017	\$306.87
				2016	\$40.91
				2015	\$15.37
				2014	\$0.48
				2013	\$3.60
				2012	\$7.40
				2011	\$9.88
				2010	\$1.20
				2009	\$0.52
				2008	\$0.60
				2007	\$4.83
				2006	\$0.84
				2005	\$0.92
				2004	\$0.40
				1998	\$8.07

1997

1996

1995

\$8.03

\$6.85

\$3.03



District	Fund	Account	Description	Year	Period Revenue
RIVER F	ROAD WA	ATER DISTRICT			
	67-6740	RIVER ROAD WATER DISTRICT			
		67-6740-27101	Revenue	2020	\$1,467.26
				2019	\$305.97
				2018	\$122.97
				2017	\$162.76
				2016	\$19.07
				2015	\$6.68
				2014	\$0.22
				2013	\$1.58
				2012	\$3.08
				2011	\$3.89
				2010	\$0.47
				2009	\$0.19
				2008	\$0.21
				2007	\$1.66
				2006	\$0.32
				2005	\$0.35
				2004	\$0.15
				1998	\$3.82
				1997	\$3.50
				1996	\$3.00
				1995	\$1.30
		67-6740-27102	Interest Revenue	2020	\$41.88
				2019	\$43.00
				2018	\$30.00
				2017	\$42.98
				2016	\$8.15
				2015	\$3.38
				2014	\$0.11
				2013	\$0.90
				2012	\$1.94
				2011	\$2.73
				2010	\$0.37
				2009	\$0.16
				2008	\$0.20
				2007	\$1.65
				2006	\$0.35
				2005	\$0.40
				2004	\$0.18
				1998	\$5.85
				1997	\$6.04
				1996	\$5.36
		67-6740-27103	Refund Interest Revenue	1995 2021	\$2.40 (\$30.98)
		0. 0. 40 21 100	North interest Nevenue		-
				Fund Total:	\$2,275.50



Run: 9/2/2021 8:41:32 AM

### LANE COUNTY

#### Fund Revenue Distribution For Period

From 08-01-2021 To 08-31-2021

District Fund Description **Period Revenue** Account Year **District Total:** \$2,275.50 Totals by Year: 2021 (\$30.98)2020 \$1,509.14 2019 \$348.97 2018 \$152.97 2017 \$205.74 2016 \$27.22 2015 \$10.06 2014 \$0.33 2013 \$2.48 2012 \$5.02 2011 \$6.62 2010 \$0.84 2009 \$0.35 2008 \$0.41 2007 \$3.31 2006 \$0.67 2005 \$0.75

2004

1998

1997

1996

1995

\$0.33

\$9.67

\$9.54

\$8.36

\$3.70



### Fund Revenue Distribution For Period

District	Fund	Account	Description		Year	Period Revenue		
SHANGRI LA WATER DISTRICT								
	67-6900 SHANGRI LA WATER DISTRICT							
		67-6900-27101	Revenue		2020	\$78.72		
					2019	\$16.46		
					2018	\$6.55		
					2017	\$8.75		
					2016	\$0.99		
					2015	\$0.35		
					2014	\$0.01		
					2013	\$0.09		
					2012	\$0.16		
					2011	\$0.20		
					2010	\$0.03		
		67-6900-27102	Interest Revenue		2020	\$2.24		
					2019	\$2.32		
					2018	\$1.58		
					2017	\$2.34		
					2016	\$0.43		
					2015	\$0.19		
					2013	\$0.05		
					2012	\$0.10		
					2011	\$0.14		
		07 0000 07400	B ( 11 ) ( B		2010	\$0.01		
		67-6900-27103	Refund Interest Revenue		2021	(\$1.67)		
				Fund	d Total:	\$120.04		
				Distric	t Total:	\$120.04		
				Totals by Year:	2021	(\$1.67)		
					2020	\$80.96		
					2019	\$18.78		
					2018	\$8.13		
					2017	\$11.09		
					2016	\$1.42		
					2015	\$0.54		
					2014	\$0.01		
					2013	\$0.14		
					2013	\$0.26		
					2012	\$0.20		
					2011	\$0.34 \$0.04		
					2010	φ0.04		



From 08-01-2021 To 08-31-2021

District	Fund	Account	Description		Year	Period Revenue
				Repor	t Total:	\$1,321,154.05
			Γ	Totals by Year:	2021	(\$65,424.06)
					2020	\$867,171.50
					2019	\$218,928.21
					2018	\$98,027.87
					2017	\$140,792.39
					2016	\$17,212.12
					2015	\$9,623.22
					2014	\$237.24
					2013	\$1,838.47
					2012	\$3,545.56
					2011	\$4,938.70
					2010	\$625.21
					2009	\$354.30
					2008	\$364.94
					2007	\$2,548.07
					2006	\$533.62
					2005	\$584.08
					2004	\$245.42
					1998	\$5,976.87

(End of Report)

1997

1996

1995

\$6,033.99

\$4,900.65

\$2,095.68